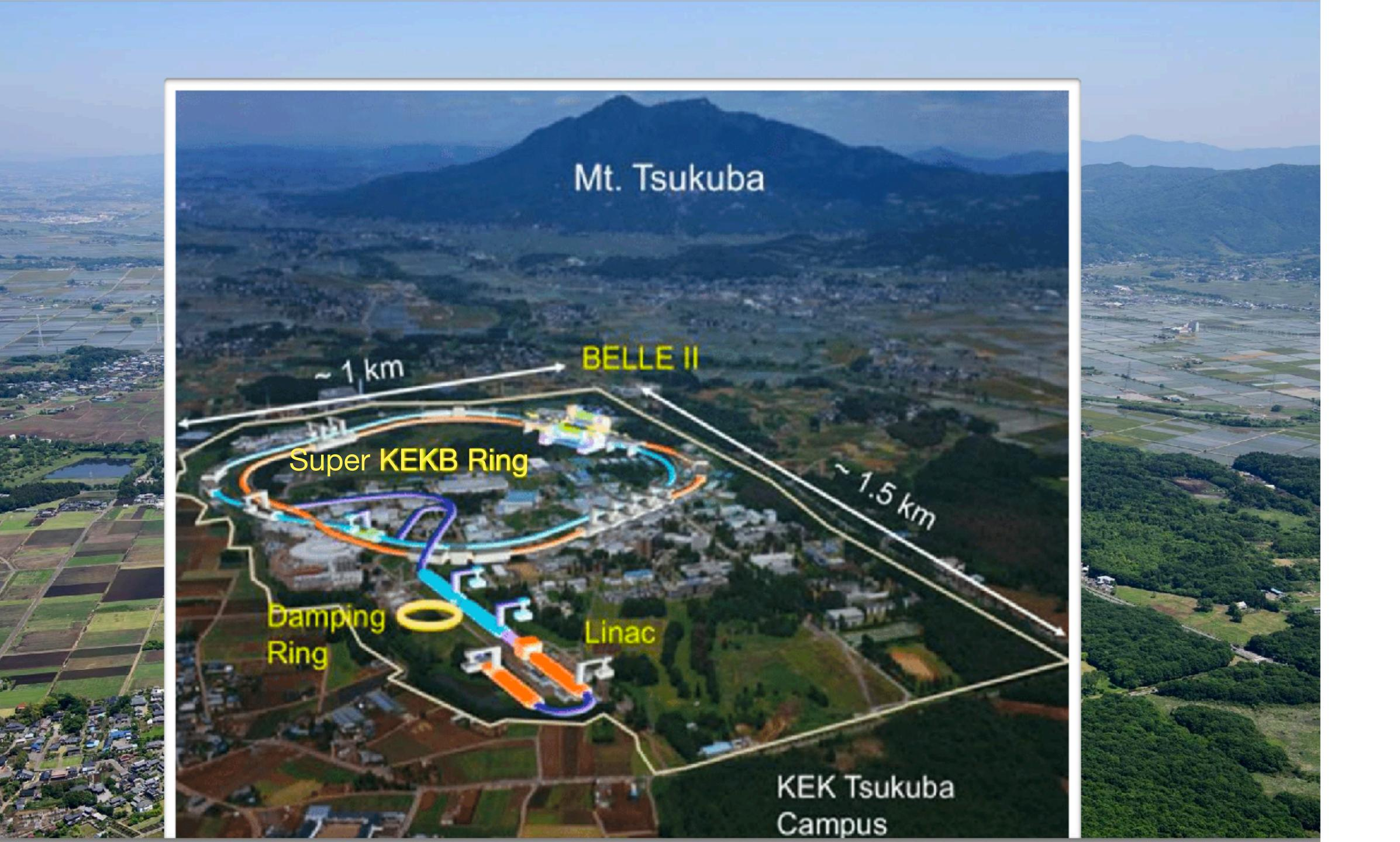
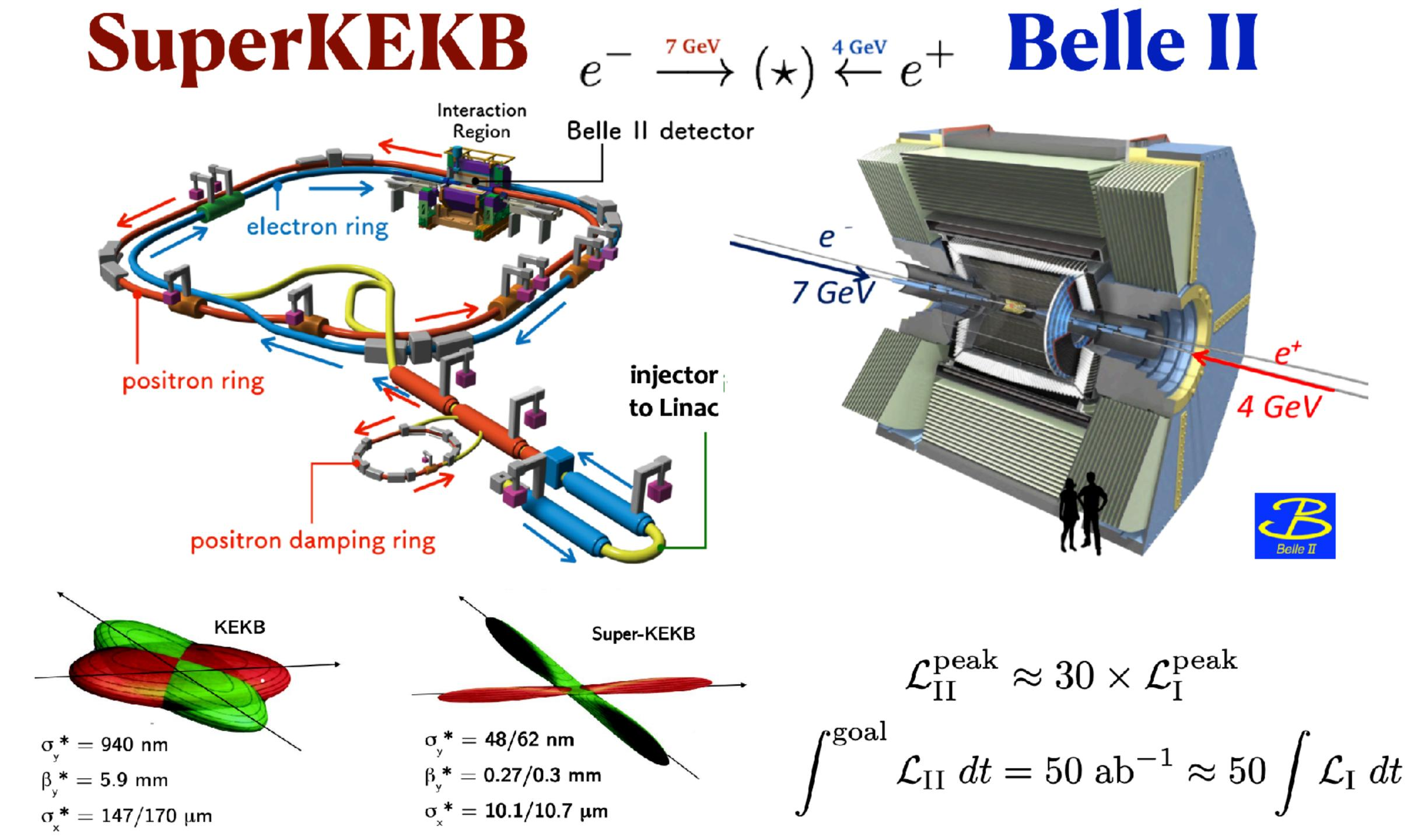


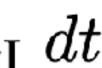
Recent results of Belle II

Speaker: Junhao Yin¹ (on behalf of Belle II collaborations) ¹ Korea University



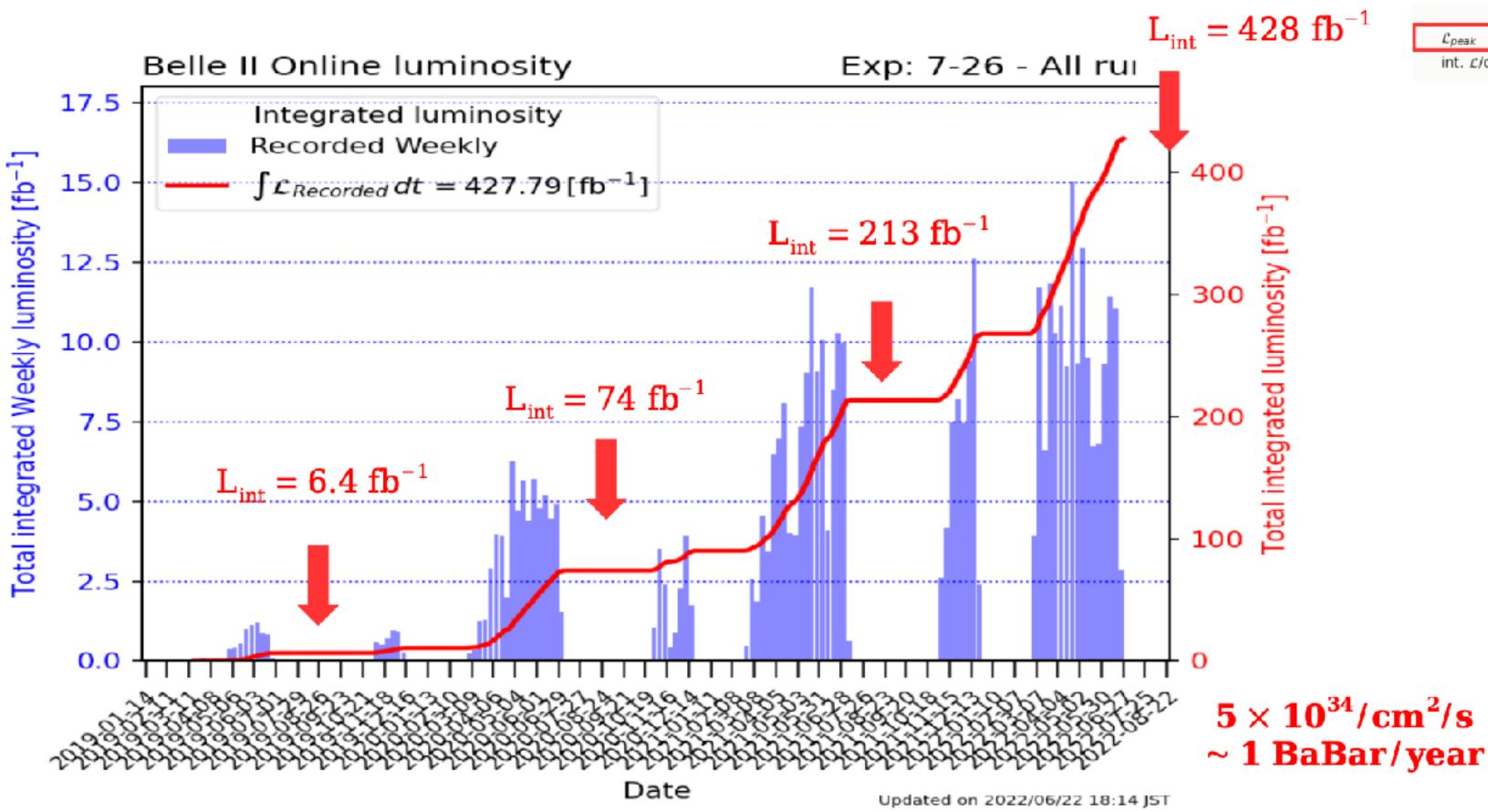








Belle II RUN-I (2019-2022)

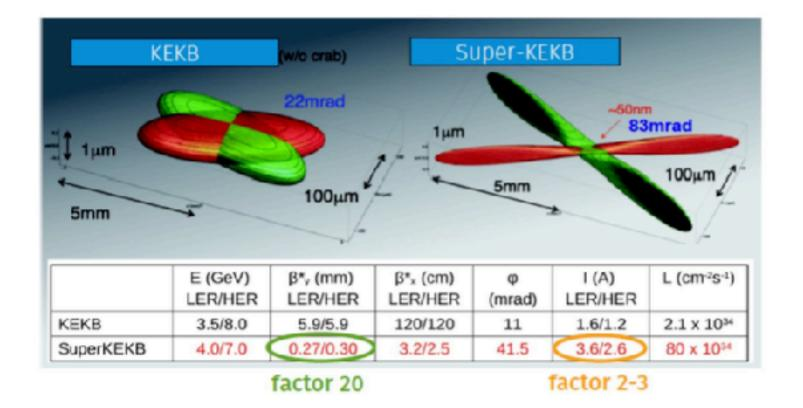


 \Rightarrow 362 fb⁻¹ at the Y(4S) resonance (rest off resonance, and scan)

luminosity: 4.7×10^{34} /cm²/s! > 2 fb⁻¹ per day!

			20100100	06/08 23:	59.50
\mathcal{L}_{peak} 4.653 × 10 ³⁴ cm ⁻² s ⁻¹ @ 22:58:08 06/08 HER I _p	peak 1127	mA	n _b 2249	β_x^* / β_y^*	60
int. £/day 1253 / 1681 pb ⁻¹ LER l _p	oeak 1405	mΑ	n _b 2249	β_x^* / β_y^*	80

record of KEKB/Belle 2×10^{34} /cm²/s; currents > 1 A record of PEPII/BaBar 1×10^{34} /cm²/s; currents > 2 A



squeezing further β_{v}^{*} (\rightarrow 0.6 mm) doubling (or more) the currents \Rightarrow L > 10³⁵/cm²/s after LS1



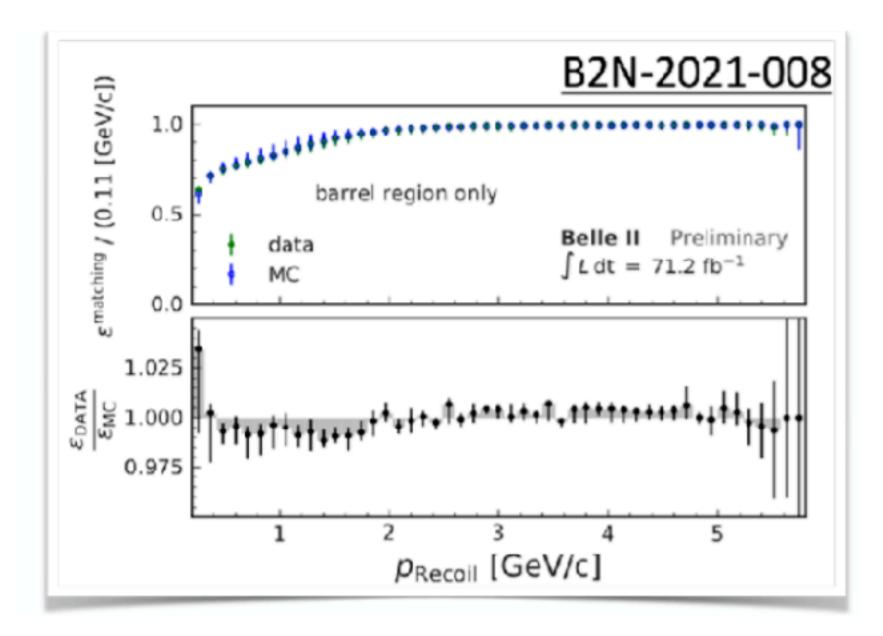





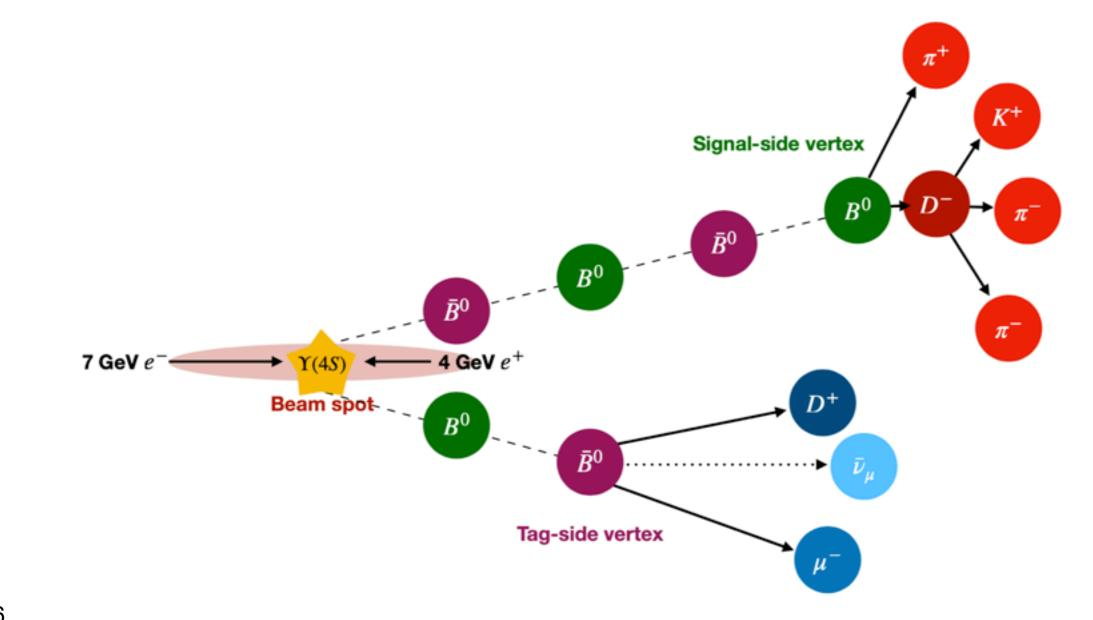


Belle II advantages

- Excellent muon and electron identification
- High photon detection efficiency
- Good hermiticity: useful for modes with missing energy
- Good vertex and momentum resolution

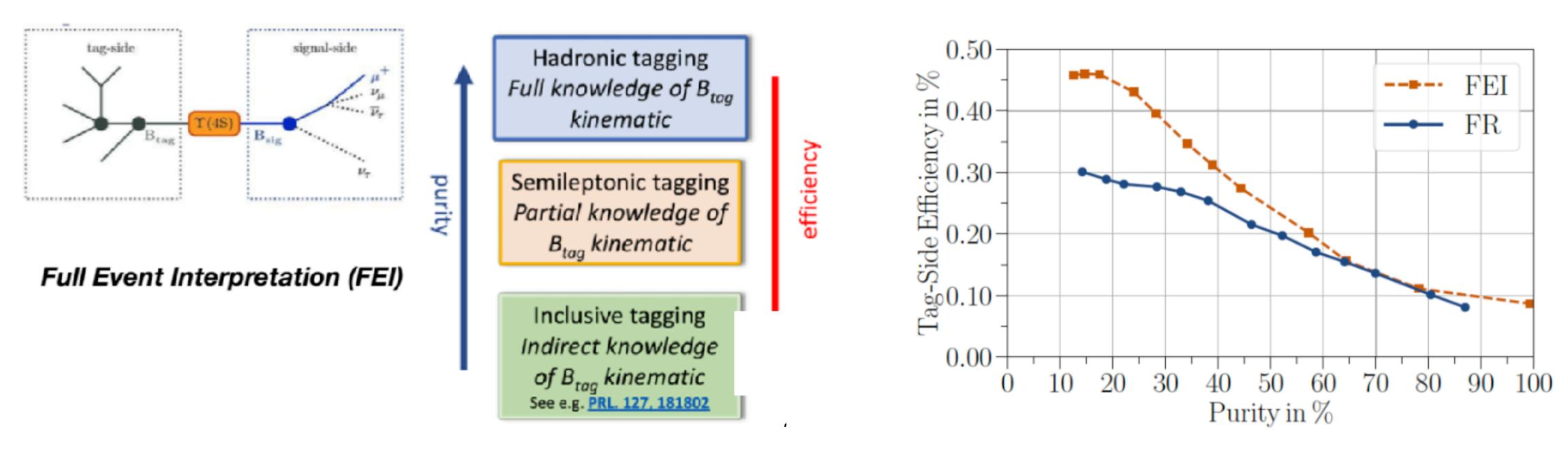


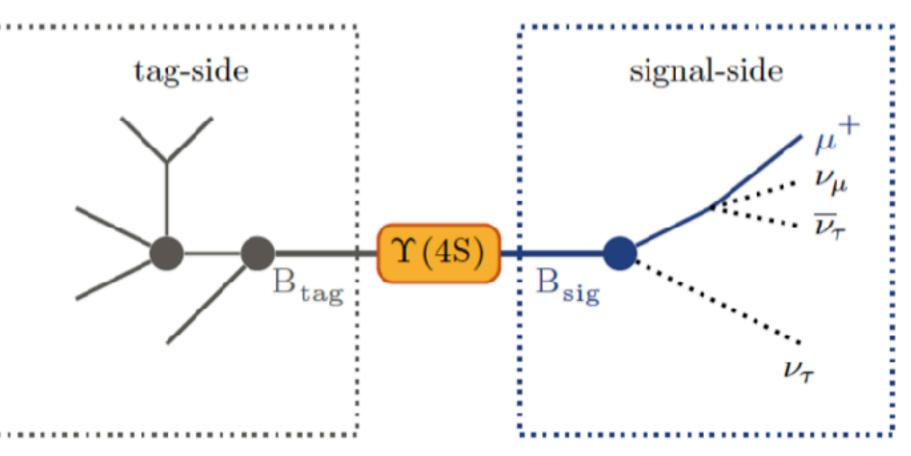




Full Event Interpretation (FEI)

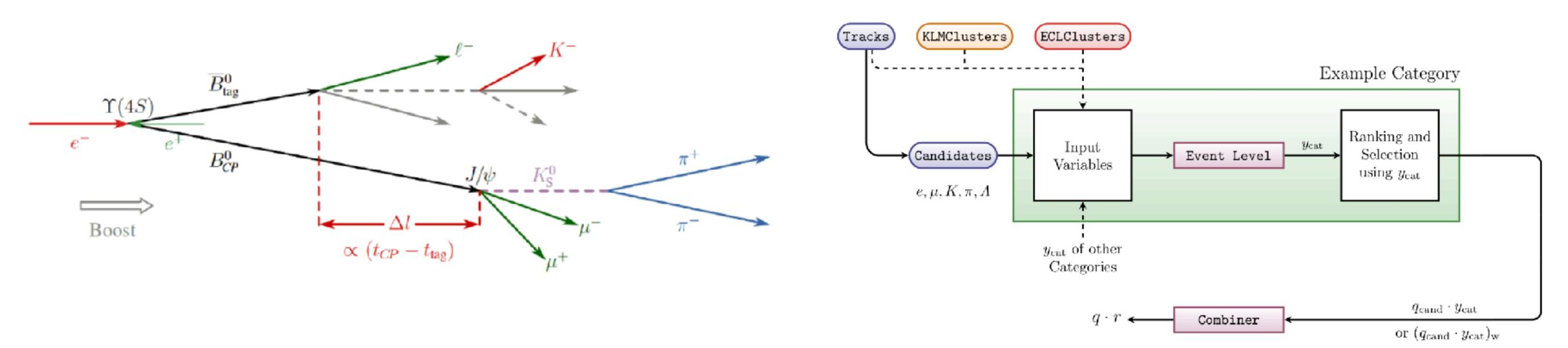
- Reconstructs this $B_{\rm tag}$ in roughly 10000 channels
- First reconstructing low-level particles (K, π, \ldots), then intermediate D mesons and finally B mesons.
- Most-likely particle candidates are selected using pretrained multivariate classifiers





Flavor Tagger

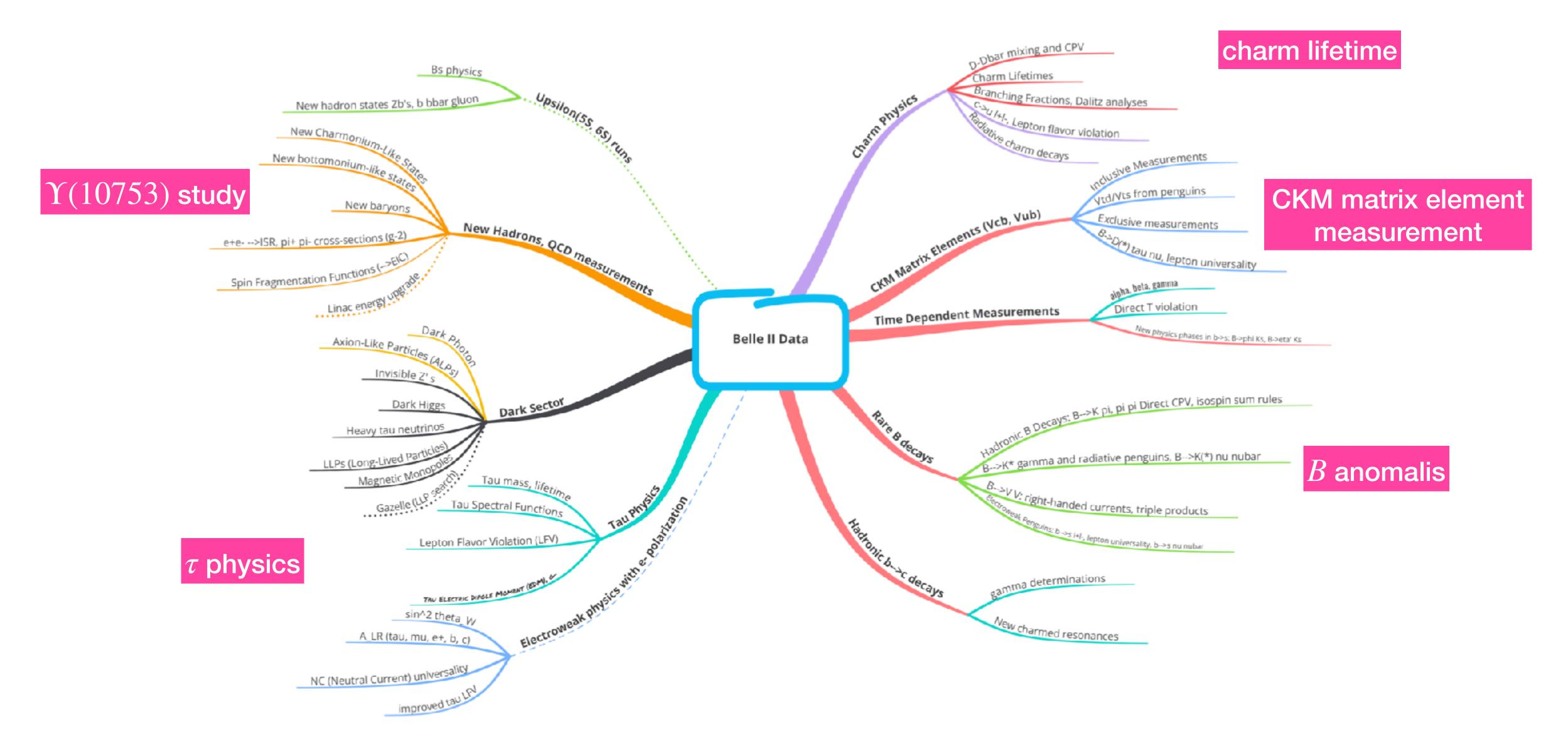
- Identify flavor of a particle, useful in TDCPV
- Inspired by the Flavor Tagging concept developed by Belle and BaBar.
- methods.
- High efficiency: 37% in Belle II, 30% in Belle.



Proceeds in 2 levels: EventLevel and CombinerLevel. Each step relies on pre-trained multivariate



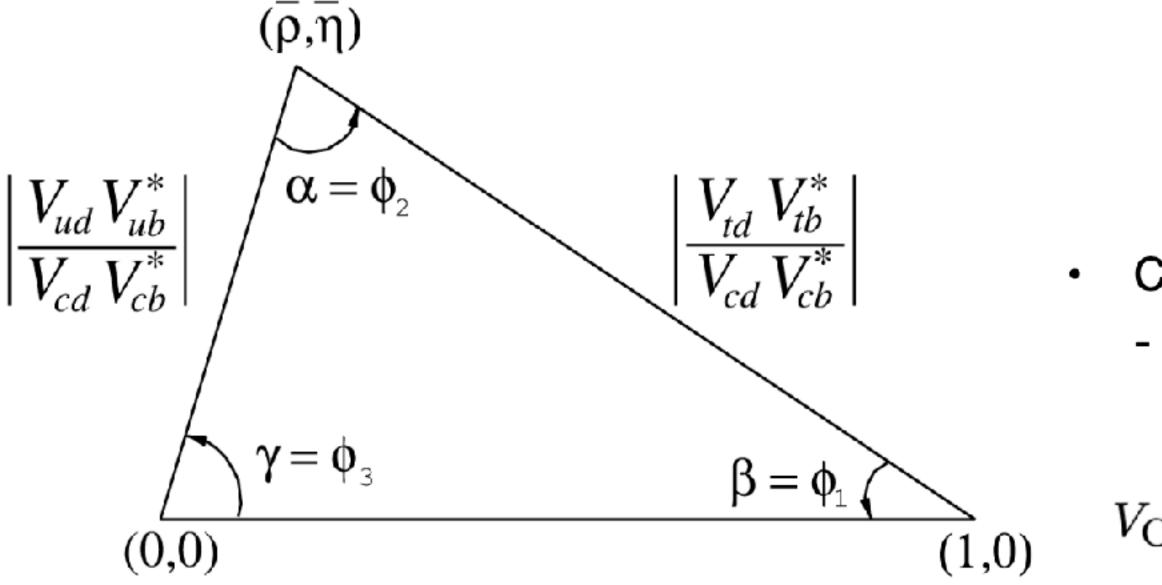
Today's highlight



CP violation and the CKM matrix Quark mixing via charged-current interaction

- Kobayashi and Maskawa predict three generations of quarks ٠
 - Three mixing angles and one CP violating phase -
 - Unitarity condition represented as triangles, e.g. -

$$V_{ud}V_{ub}^* + V_{cd}V_{cb}^* + V_{td}V_{tb}^* = 0$$



M. Kobayashi T. Maskawa N. Cabibbo



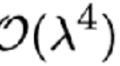
Interaction eigenstates Mass eigenstates
$$\begin{pmatrix}
d_W \\
s_W \\
b_W
\end{pmatrix} = \begin{pmatrix}
V_{ud} & V_{us} & V_{ub} \\
V_{cd} & V_{cs} & V_{cb} \\
V_{td} & V_{ts} & V_{tb}
\end{pmatrix}
\begin{pmatrix}
d_m \\
s_m \\
b_m
\end{pmatrix}$$

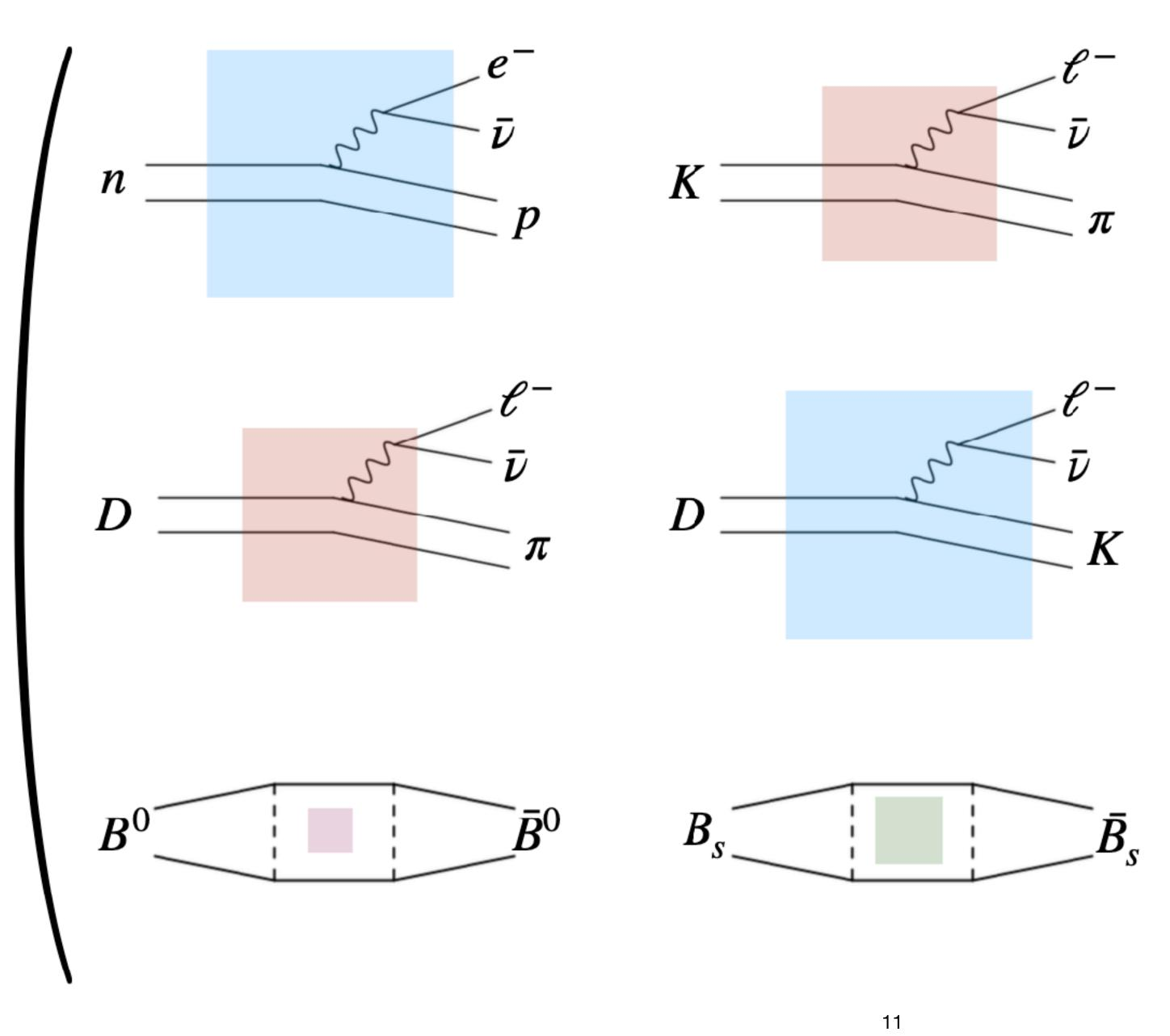
Common CKM parameterization: Wolfenstein Exploit hierarchy of matrix elements

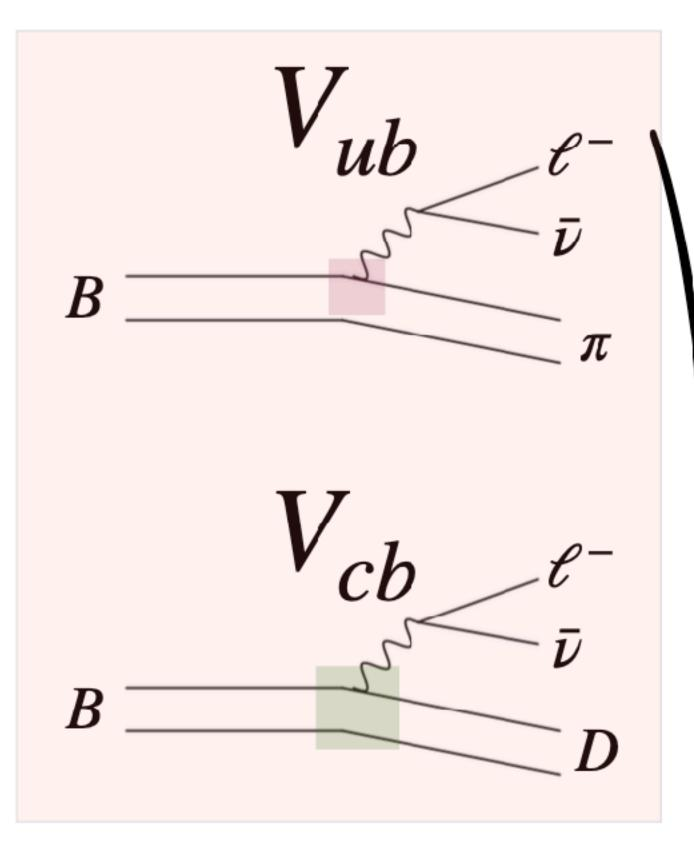
$$CKM = \begin{pmatrix} 1 - \lambda^2/2 & \lambda & A\lambda^3(\rho - i\eta) \\ -\lambda & 1 - \lambda^2/2 & A\lambda^2 \\ A\lambda^3(1 - \rho - i\eta) & -A\lambda^2 & 1 \end{pmatrix} + C$$
10 scaled apex parameters

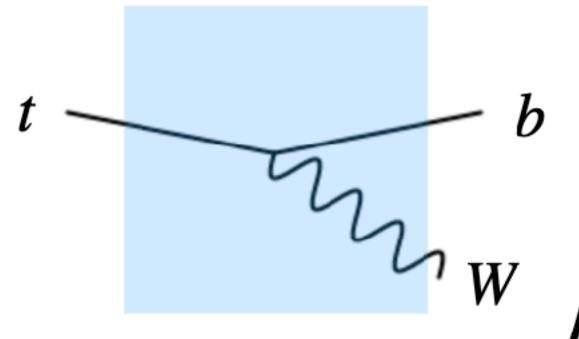


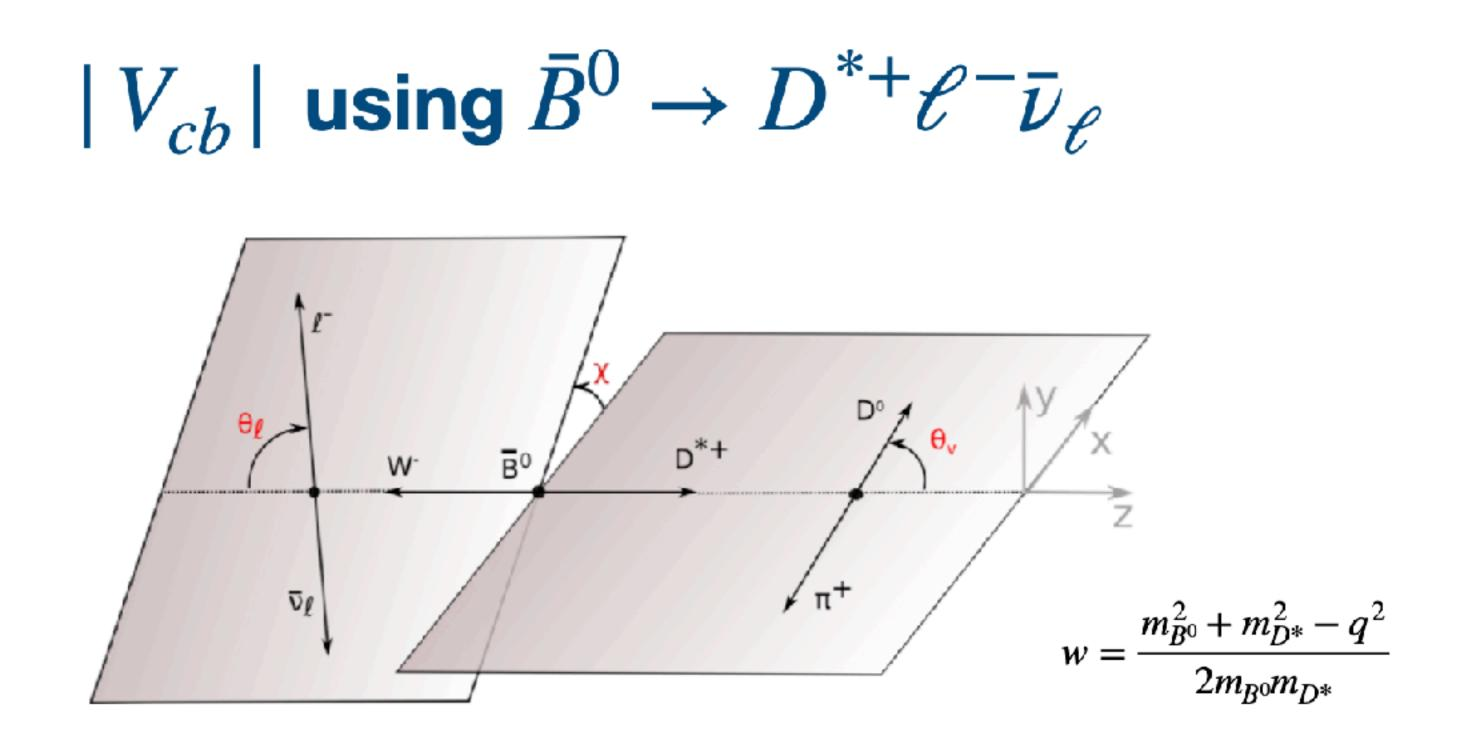










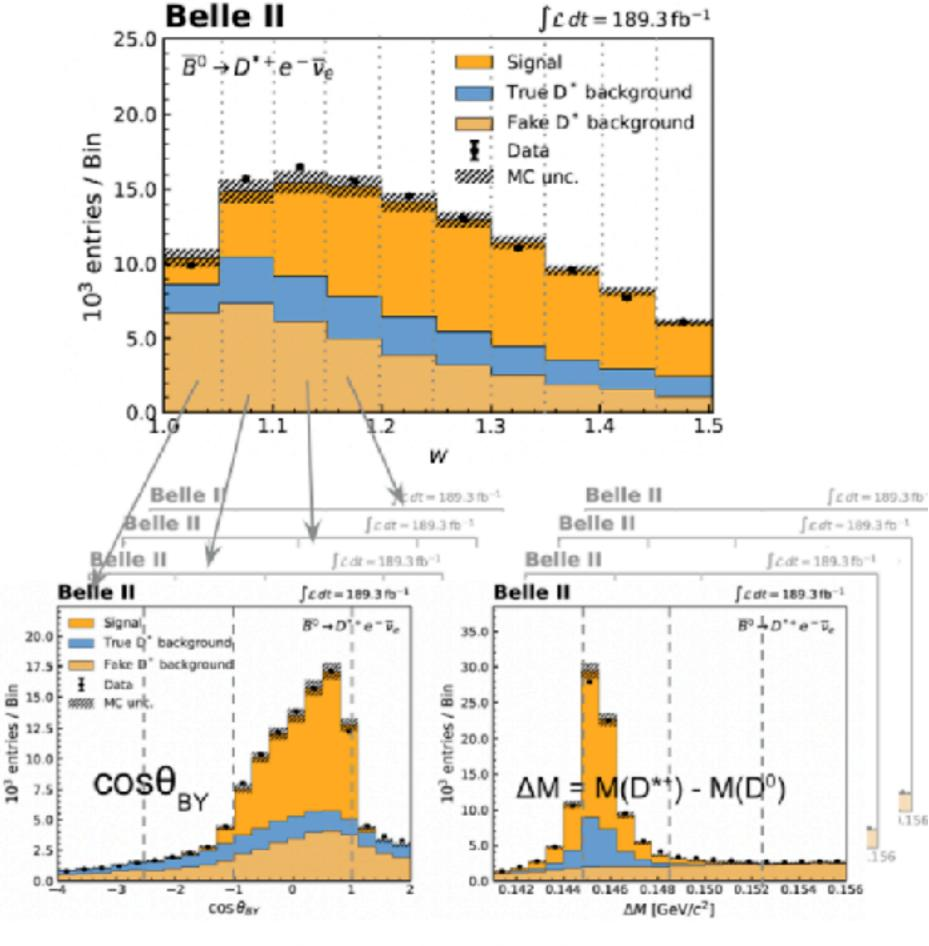


- $\bar{B}^0 \to D^{*+} \ell^- \bar{\nu}_{\ell}$ is parameterized by the recoil parameter (w) and three decay angles (θ_l, χ, θ_V)
- 2D-binned likelihood fit to $(\cos\theta_{\rm BY}, \Delta M)$ for each bin of variables.

$$^{\circ}\cos\theta_{\rm BY} = \frac{2E_B^{CM}E_Y^{CM} - m_B^2 - m_Y^2}{2|p_B^{CM}||p_Y^{CM}|}, \ \Delta M = M(D^{*+}) - M(L^{*+})$$

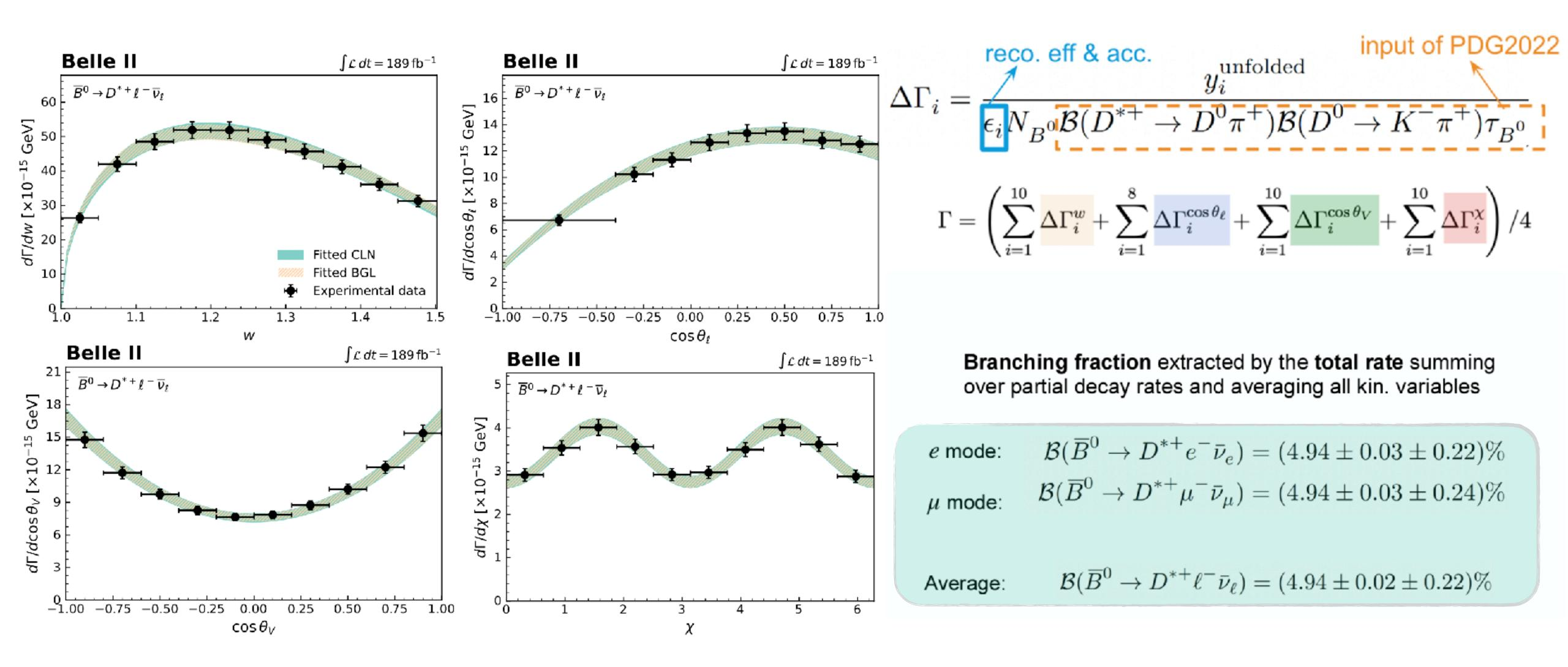
PRD 108, 092013 (2023)

)

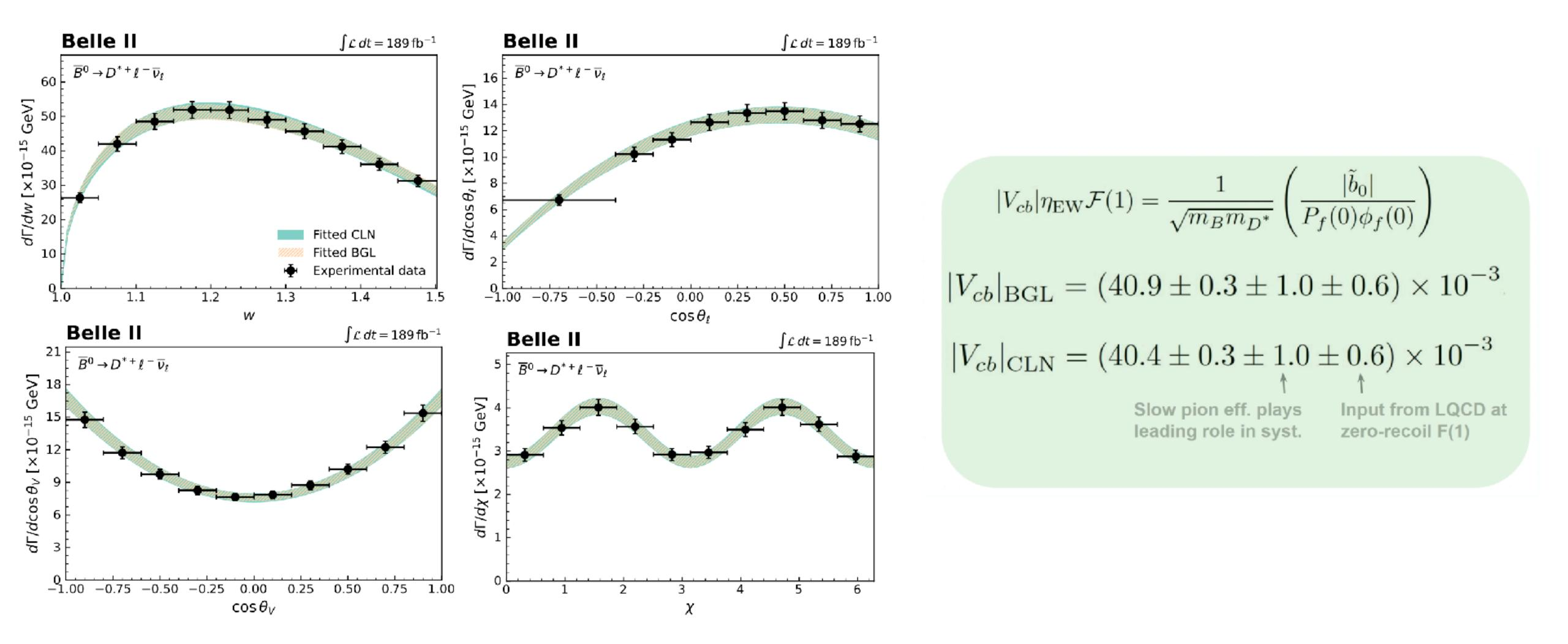


integral projection

- Systematic uncertainties incorporated and signal yields unfolded
- Full post-unfolding stat. & syst. covariance propagated into partial decay rate •



- Include all measured w, θ_l , χ , θ_V to extract form factor & Vcb
- & Boyd-Grinstein-Lebed (BGL) parameterisations [Phys. Rev. D56, 6895 (1997)]



Fit differential shapes with form factor expansion based on Caprini-Lellouch-Neubert (CLN) [Nucl. Phys. B530, 153 (1998)]

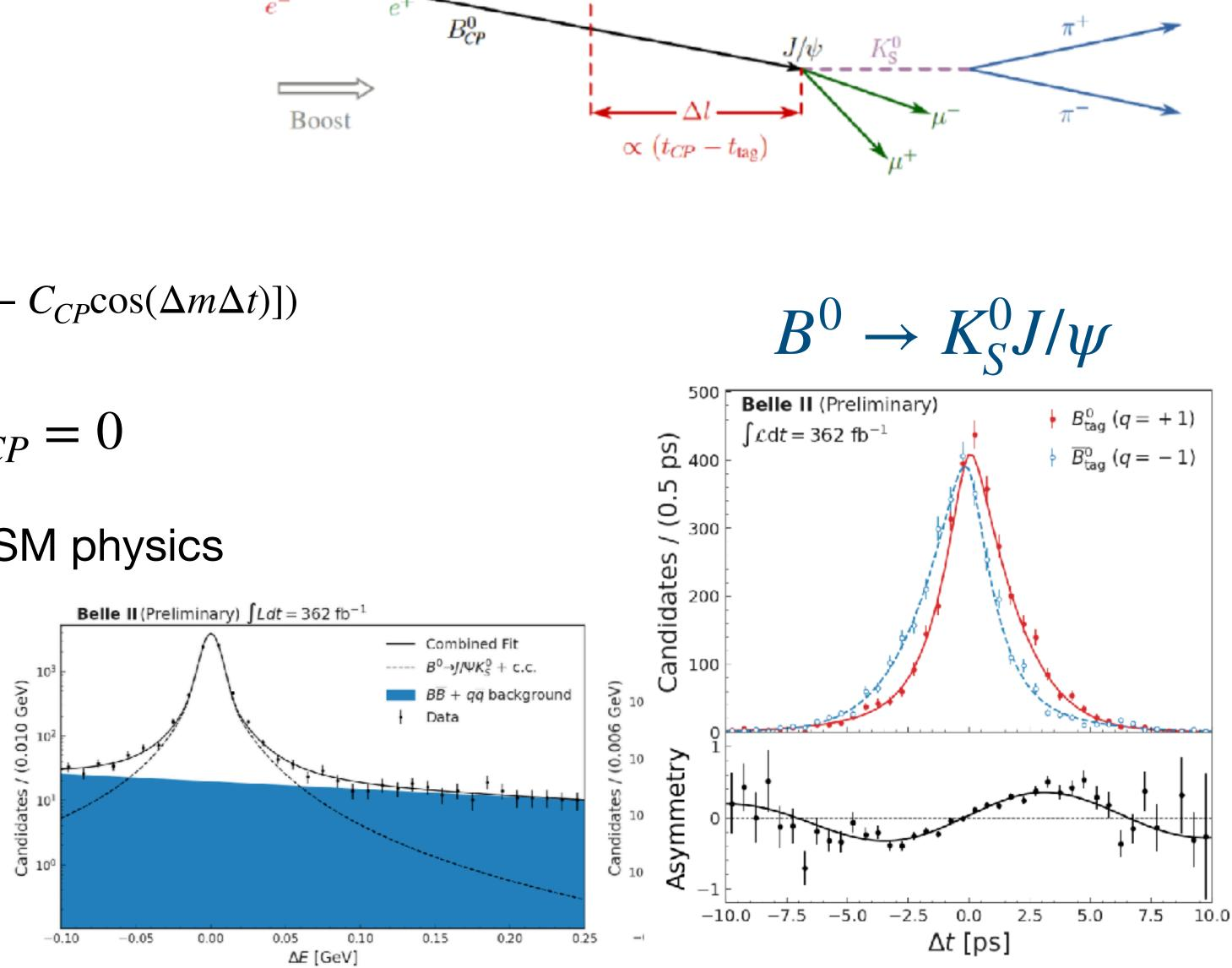
$sin 2\phi_1$ measurement

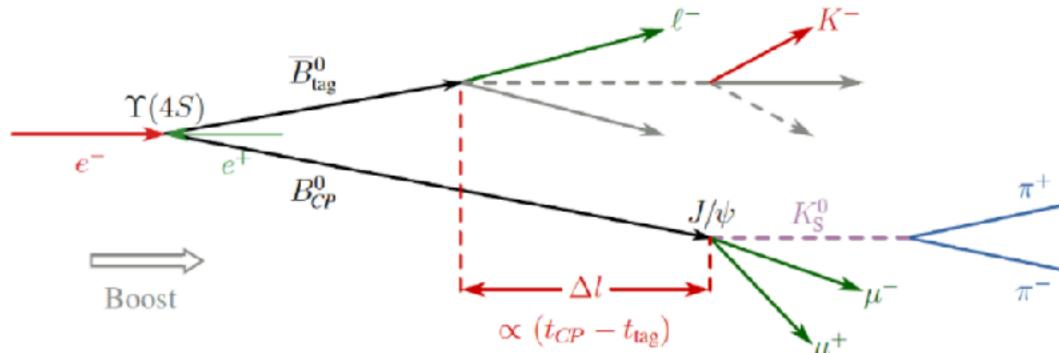
- Sensitive to BSM physics
- Fit Δt to extract S_{CP} and C_{CP} :

$$f_{CP}^{\text{true}} = \frac{1}{4\tau_B^0} e^{-|\Delta t|} / \tau_B^0 (1 + q[S_{CP}\sin(\Delta m\Delta t) - C_{CP})]$$

- SM expectation: $S_{CP} = \sin 2\phi_1$, and $C_{CP} = 0$
- Deviation from $\sin 2\phi_1$ would suggest BSM physics
- Sensitive to BSM physics in
 - $b \rightarrow sq\bar{q}$

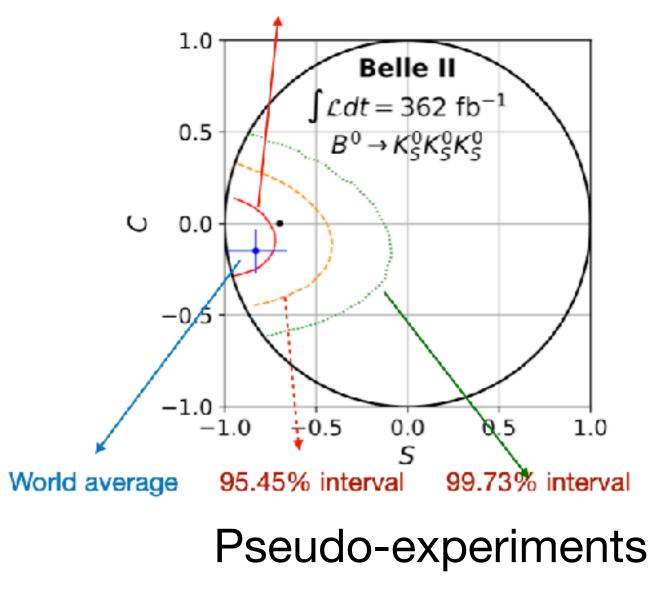
•
$$b \rightarrow s\gamma$$





channel	S_meas	C_meas	
$B^0 \to K_S^0 J/\psi$	$0.724 \pm 0.035 \pm 0.014$	$-0.035 \pm 0.026 \pm 0.012$	preliminary
$B^0 \to K^0_S \pi^0 \gamma$	$0.04^{+0.45}_{-0.44} \pm 0.10$	$-0.06 \pm 0.25 \pm 0.07$	preliminary
$B^0 \to \eta' K_S^0$	$0.67 \pm 0.10 \pm 0.04$	$-0.19 \pm 0.08 \pm 0.03$	preliminary
$B^0 \to \pi^0 K_S^0$	$0.75^{+0.20}_{-0.23} \pm 0.04$	$-0.04^{+0.14}_{-0.15} \pm 0.05$	PRL 131, 111803 (202
$B^0 \to \phi K_S^0$	$0.54 \pm 0.26^{+0.06}_{-0.08}$	$-0.31 \pm 0.20 \pm 0.05$	PRD 108, 072012 (202

68.27% interval given $S^2 + C^2 \leq 1$



•
$$B^0 \to \eta' K_S^0$$
 prov

- Smaller data size but equivalent uncertainties, sometimes better.
- Consistent with world average and SM expectation.

vides the most sensitive results up to date.

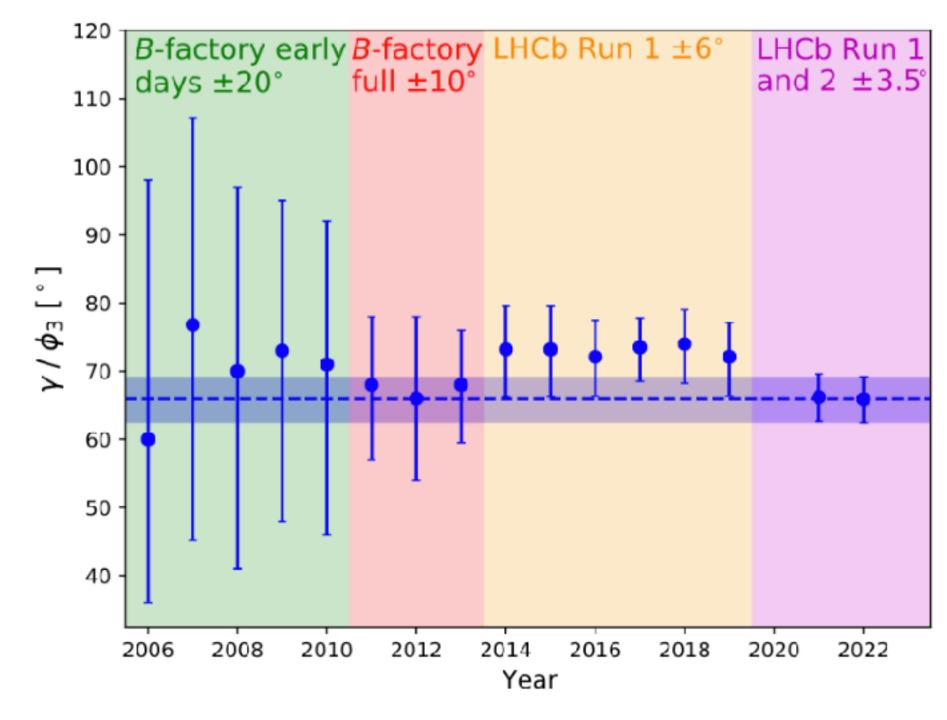
23)	
23)	

Determination of ϕ_3

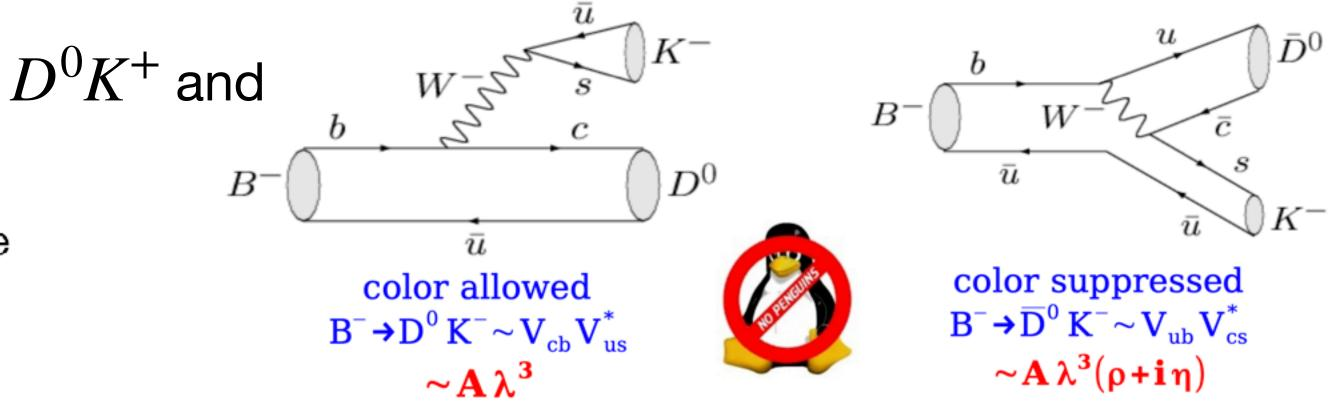
- World average: \bullet
- Direct: $(66.2^{+3.4}_{-3.6})^\circ$, PRD 107 (2023) 052008] 0
- Indirect: $(66.29^{+0.72}_{-1.86})^{\circ}$, [JHEP03(2020)112] 0

Important to improve precision from direct measurement.

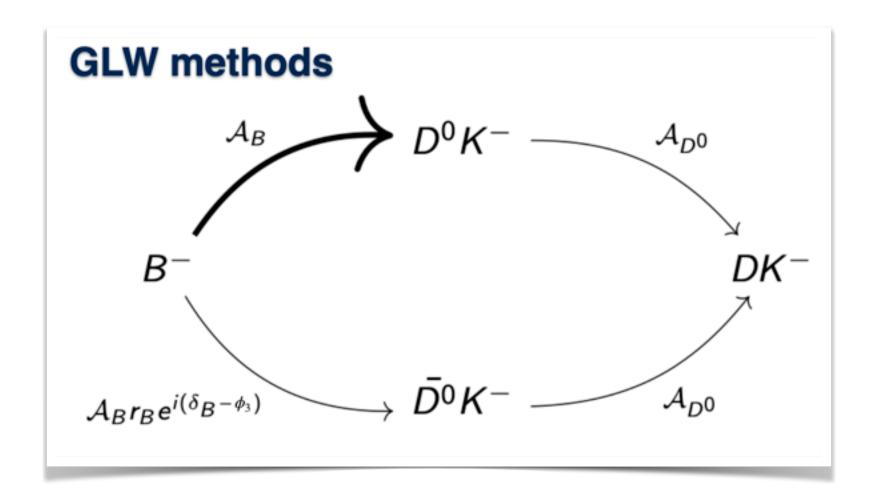
- Determined from $B^+ \to Dh^+$ decays, where D is the mixture of D^0 and \overline{D}^0 flavor eigenstates.
- Access ϕ_3 via interference between $B^+ \to D^0 K^+$ and $B^+ \rightarrow \bar{D}^{0}K^+$
 - Need information of the D decays, e.g. strong-phase difference.
 - CLEO-c and BESIII provides model-independent external inputs.(Significant contribution!)

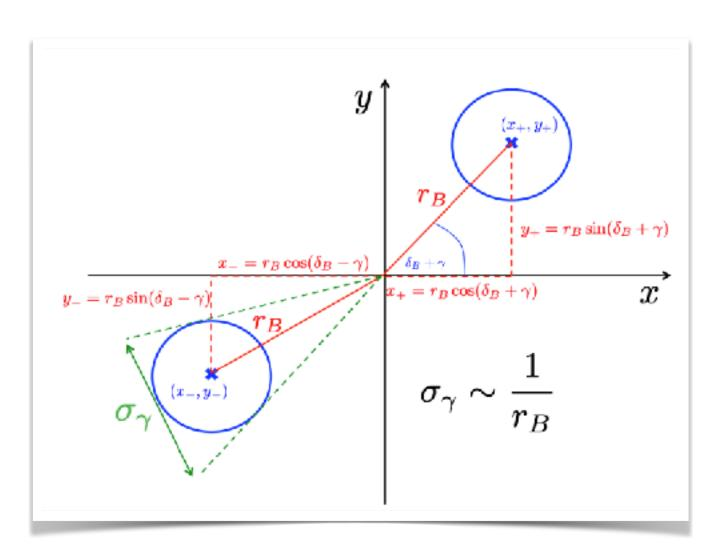


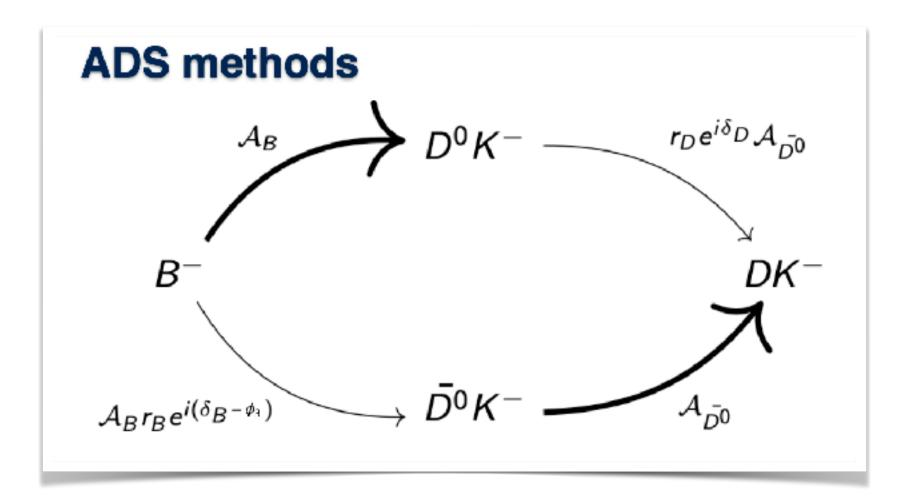




- Methods depending on different D final states:
 - **BPGGSZ**: self conjugated multi-body decays, e.g. $K_S^0 \pi^+ \pi^-$, $K_{S}^{0}\pi^{+}\pi^{-}\pi^{0}, \pi^{+}\pi^{-}\pi^{+}\pi^{-}$
 - **GLW**: CP eigenstates, e.g. $K_S^0 \pi^0$, $K^+ K^-$
 - **ADS**: CF and DCS decays, e.g. $K^-\pi^+$, $K^-\pi^+\pi^0$, $K^-\pi^+\pi^\pm\pi^\mp$
 - **GLS**: SCS decays, e.g. $K_S^0 K^{\mp} \pi^{\pm}$







Combined measurement of ϕ_3 with Belle & Belle II

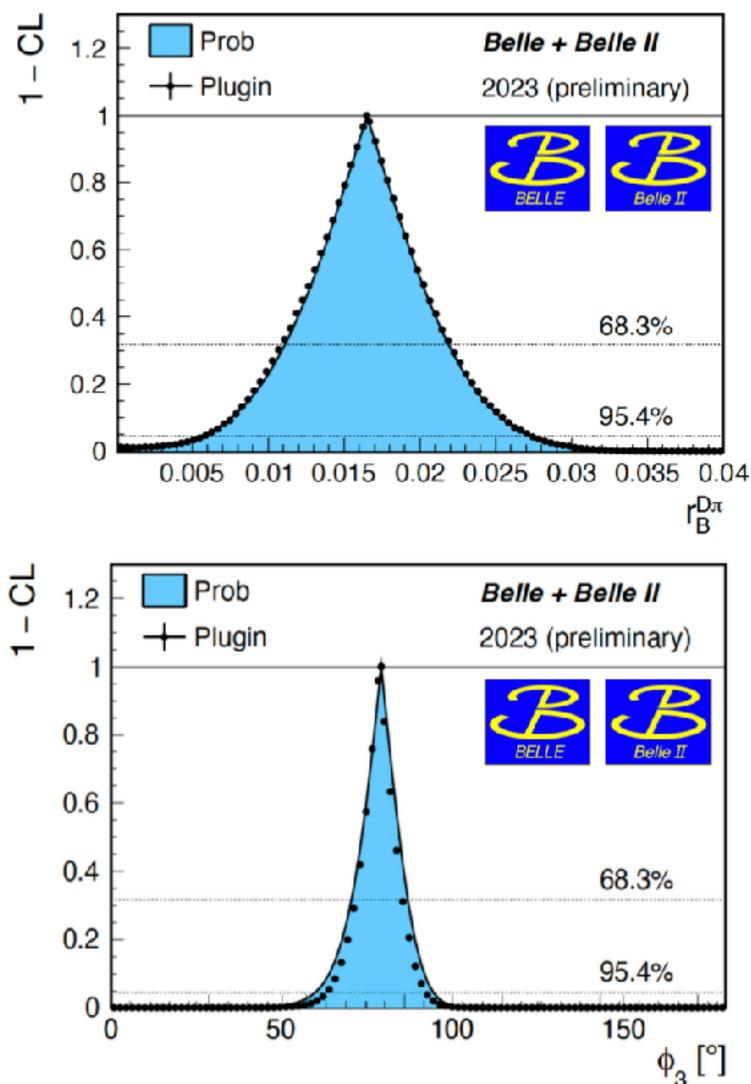
- Four different methods using 17 different final states
- Inputs on D decays dynamics from other experiments
 - r_D (amplitude ratio), δ_D (strong-phase difference), κ_D (coherence factor), etc.

ν .	•				$P = D^{-1}$		
B dec	cay	D decay		Method	Data set		
				(Be]	lle + Belle II)	$[fb^{-1}]$	
B^+ –	$\rightarrow Dh^+$	$D ightarrow K_{ m s}^0 h^- h^+$	· I	BPGGSZ	711+128	[JHEP 02 0	63 (2022)]
B^+ –	$\rightarrow Dh^+$	$D \to K_{\rm s}^0 \pi^- \pi^+$	π^0 I	BPGGSZ	711 + 0	[JHEP 10 1	78 (2019)]
B^+ –	$\rightarrow Dh^+$	$D ightarrow K_{ m s}^0 \pi^0, K$	$K^{-}K^{+}$	GLW	711+189	[arxiv:230	8.05048]
B^+ –	$\rightarrow Dh^+$	$D \to K^+ \pi^-, R^-$	$K^+\pi^-\pi^0$	ADS	711 + 0	[PRL 106 231	1803 (2011)]
B^+ –	$\rightarrow Dh^+$	$D ightarrow K_{ m s}^0 K^- \pi^0$	+	GLS	711+362	[JHEP 09 (2	2023) 146]
B^+ –	$\rightarrow D^*K^+$	$D \to K_{\rm S}^0 \pi^- \pi^+$	- I	BPGGSZ	605 ± 0	[PRD 81 112	2002 (2010)]
B^+ –		$D ightarrow K_{ m s}^0 \pi^0, K$ $K^- K^+, \pi^- \pi^+$	10 I I I I I I I I I I I I I I I I I I I	GLW	210 + 0	[PRD 73 051	106 (2006)]
meters	$\phi_3(^\circ)$	r_B^{DK}	$\delta_B^{DK}(^\circ)$	$r_B^{D\pi}$	$\delta^{D\pi}_B(^\circ)$	$r_B^{D^*K}$	$\delta_B^{D^*K}(^\circ)$
			PLUGIN	w method			
fit value	78.6	0.117	138.4	0.0165	347.0	0.234	341
interval	[71.4, 85.4]	[0.105, 0.130]	[129.1, 146.5]	[0.0109, 0.0220]	[337.4, 355.7]	[0.165, 0.303]	[327, 355]
interval	[63, 92]	[0.092, 0.141]	[118, 154]	[0.006, 0.027]	[322, 366]	[0.10, 0.37]	[307, 369]

Parameters	$\phi_3(^\circ)$	r_B^{DK}	$\delta_B^{DK}(^\circ)$	$r_B^{D\pi}$	$\delta^{D\pi}_B($		
		PLUGIN method					
Best fit value	78.6	0.117	138.4	0.0165	347.		
68.3% interval	[71.4, 85.4]	[0.105, 0.130]	[129.1, 146.5]	[0.0109, 0.0220]	[337.4, 3		
95.5% interval	[63, 92]	[0.092, 0.141]	[118, 154]	[0.006, 0.027]	[322, 3]		

 $\phi_3 = (78.6 \pm 7.3)^\circ$, consistent with WA, $\phi_3 = (66.2^{+3.2}_{-3.6})^\circ$, within 2σ

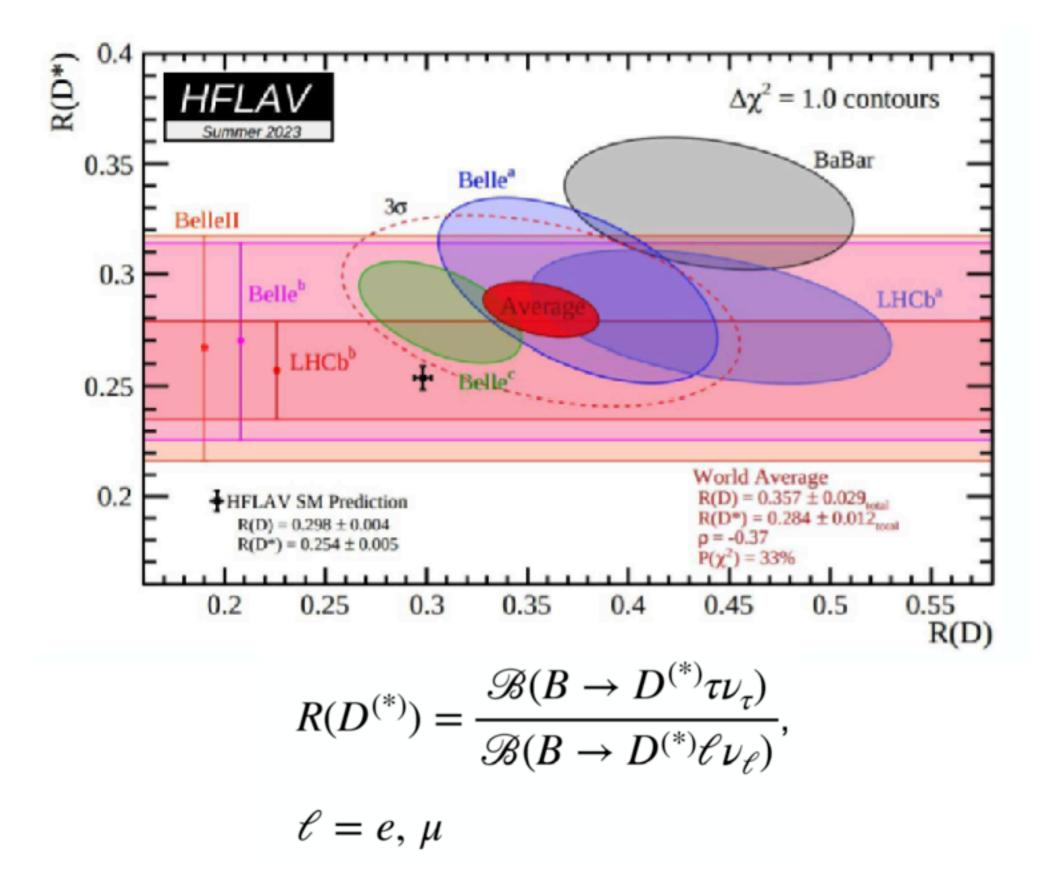
Preliminary




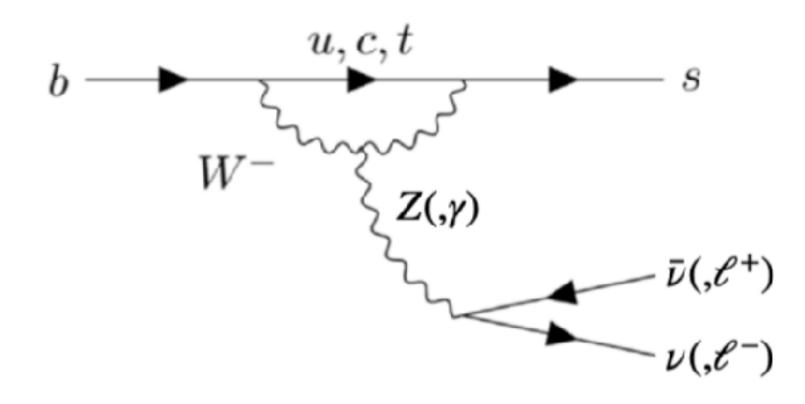
-



B anomalies



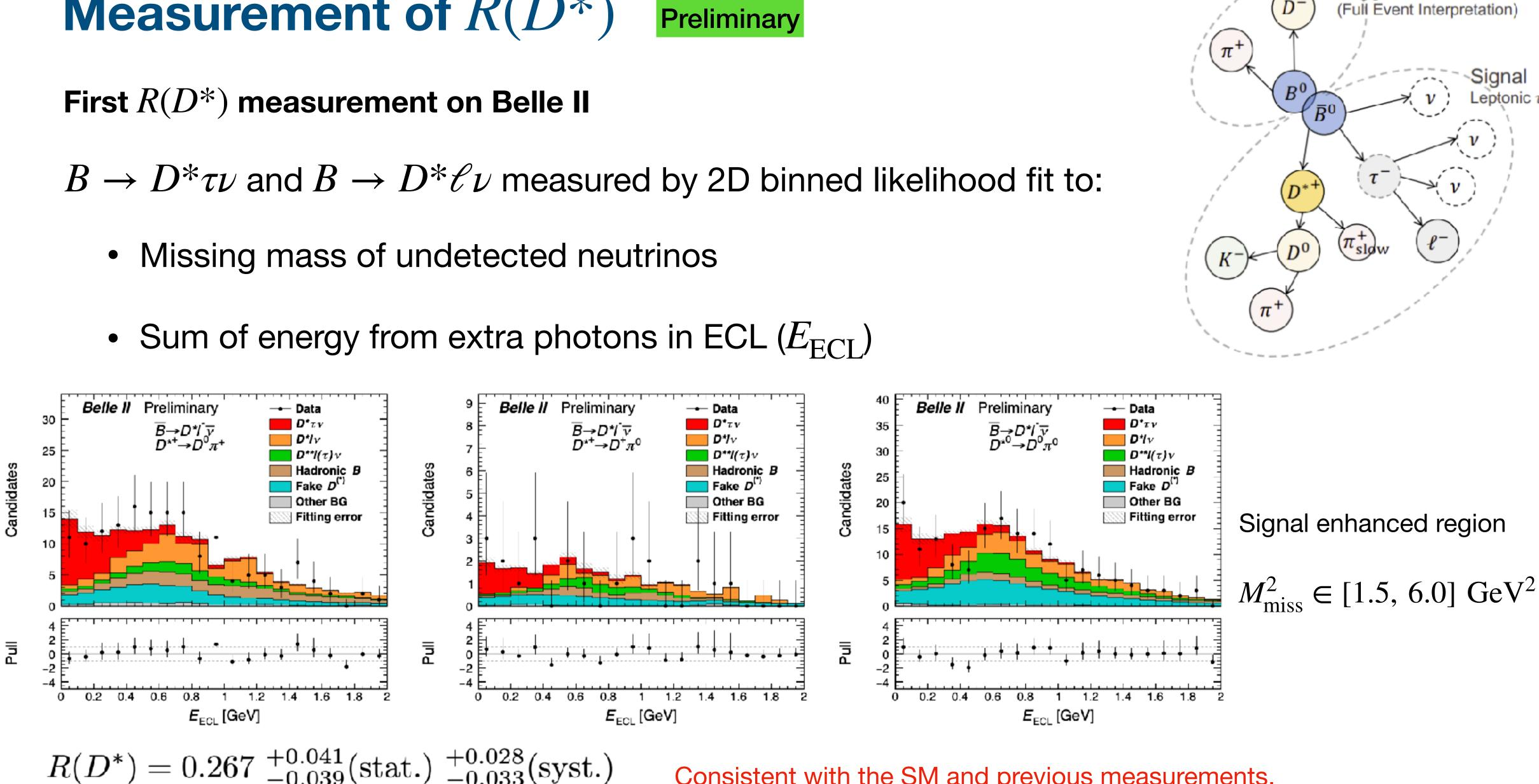




SM predictions greatly confirmed by a variety of flavor and non-flavor measurements.

• Hints for anomalies from indirect searches of NP: some are gone, some are persisting

Measurement of $R(D^*)$





Consistent with the SM and previous measurements.



Tagged

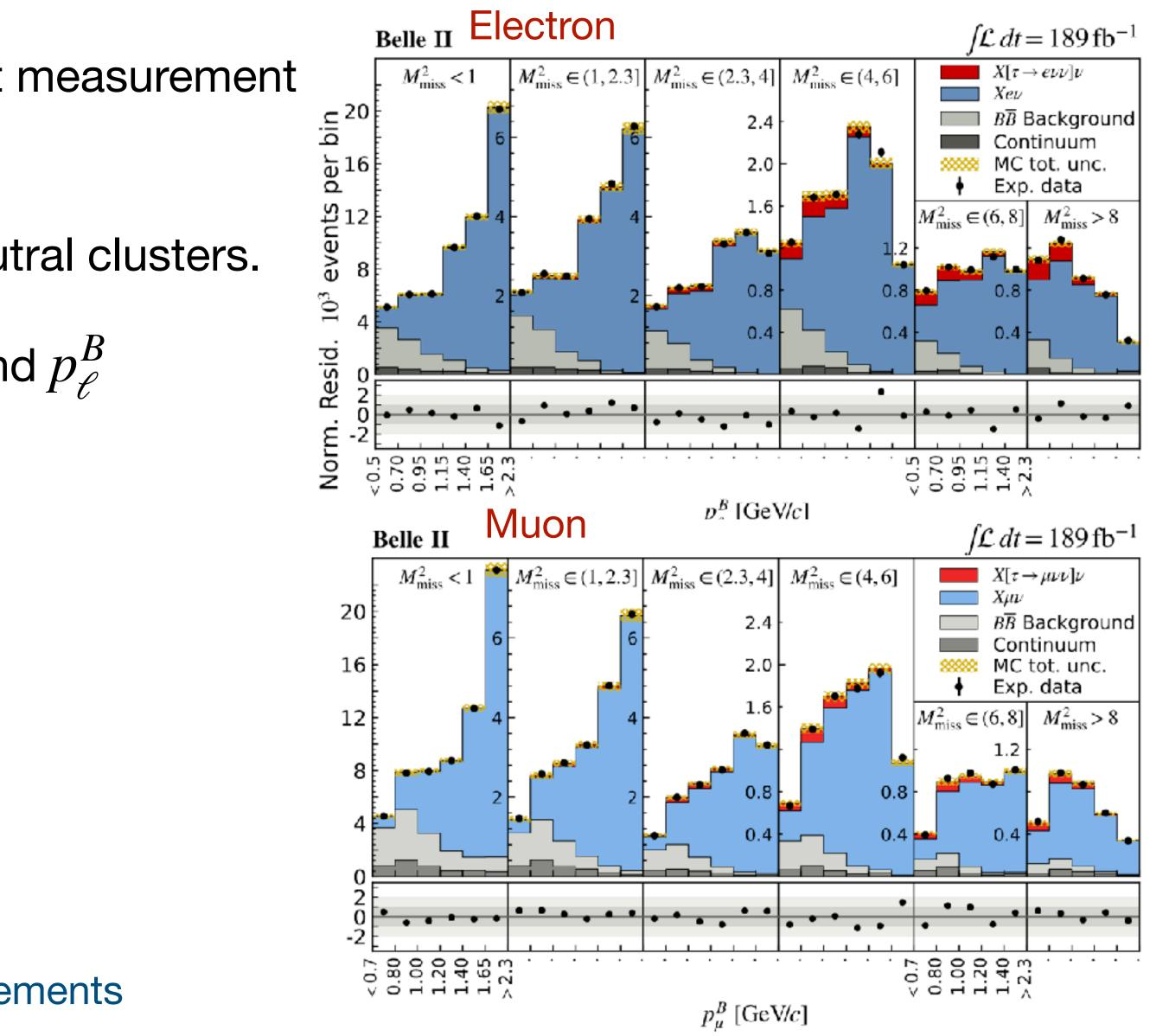




First measurement of $R(X_{\tau/\ell})$

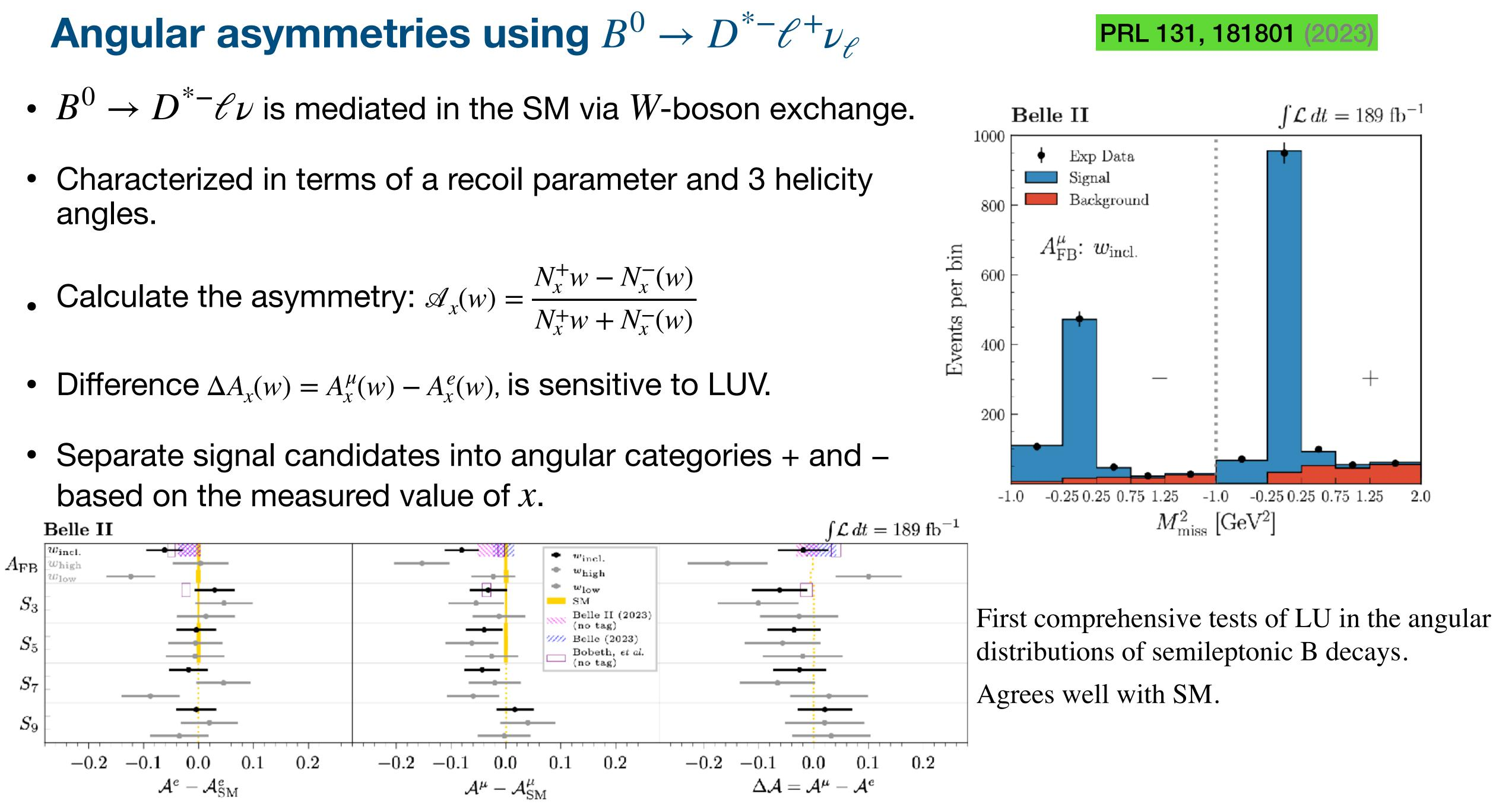
- $R(X_{\tau/\ell}) = \frac{\mathscr{B}(B \to X \tau \nu_{\tau})}{\mathscr{B}(B \to X \ell' \nu_{\ell})}$, measure inclusively. First measurement at B factories
- X reconstructed from remaining tracks and neutral clusters.
- Variables for yield extraction, 2D-fit to M^2_{miss} and p^B_{ℓ}
- Results:
 - $R(X_{\tau/e}) = 0.232 \pm 0.020(\text{stat.}) \pm 0.037(\text{syst.})$
 - $R(X_{\tau/\mu}) = 0.222 \pm 0.027(\text{stat.}) \pm 0.050(\text{syst.})$
- Combining:
 - $R(X_{\tau/\mu}) = 0.228 \pm 0.016(\text{stat.}) \pm 0.036(\text{syst.})$ In agreement with SM prediction and $R(D^{(*)})$ measurements





- angles.

- based on the measured value of x.



CP and isospin asymmetries in $B \rightarrow \rho \gamma$

- Clean environment to search for BSM physics
- SM expect CP-average isospin asymmetry as $\bar{A}_{I}^{SM} = (5.2 \pm 2.8) \%$

$$A_{\rm I} = (A_{\rm I}^{\bar{0}-} + A_{\rm I}^{0+})/2, \text{ with } A_{\rm I}^{\bar{0}-} = \frac{c_{\rho}^2 \Gamma(\bar{B}^0 \to \rho^0 \gamma)}{c_{\rho}^2 \Gamma(\bar{B}^0 \to \rho^0 \gamma)}$$

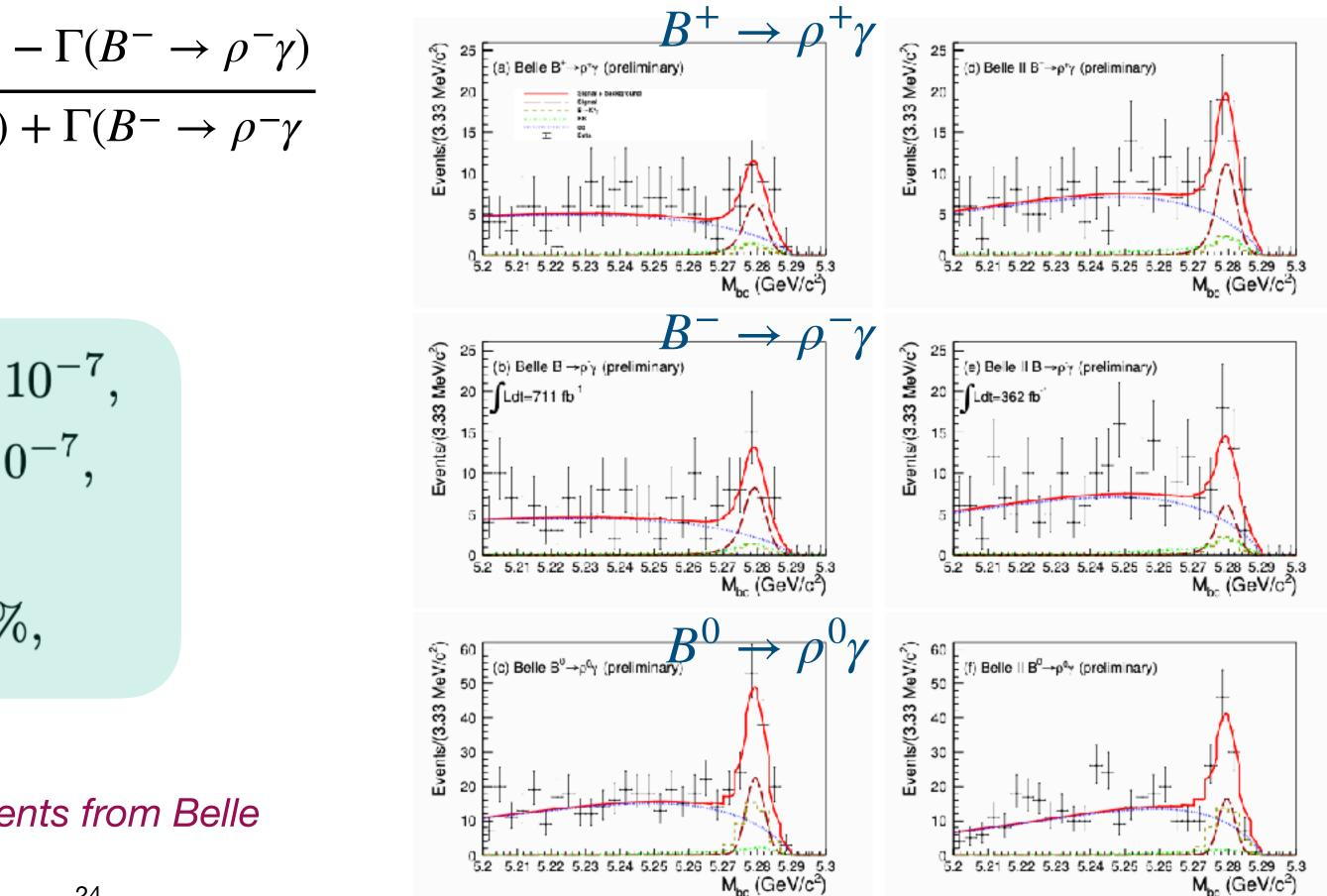
• Current world average $A_{\rm T}^{\rm exp} = (30^{+16}_{-13})\%$.

$$\mathcal{B} \left(B^+ \to \rho^+ \gamma \right) = \left(12.85^{+2.02+1.38}_{-1.92-1.13} \right) \times \mathcal{B} \left(B^0 \to \rho^0 \gamma \right) = \left(7.45^{+1.33+0.97}_{-1.27-0.79} \right) \times 10^{-10} \mathcal{A}_{\rm CP} \left(B^+ \to \rho^+ \gamma \right) = \left(-7.1^{+15.3+1.4}_{-15.2-1.3} \right) \%,$$
$$\mathcal{A}_{\rm I} \left(B \to \rho \gamma \right) = \left(14.2^{+11.0+6.6+6.0}_{-11.7-6.4-6.5} \right) \%$$

- Consistent with the SM prediction.
- Highest precision to date; supersede the previous measurements from Belle

Combine Belle+Belle II

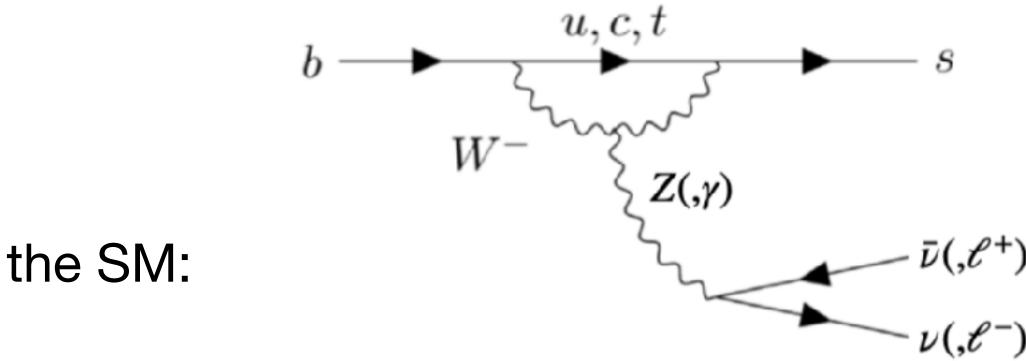
preliminary



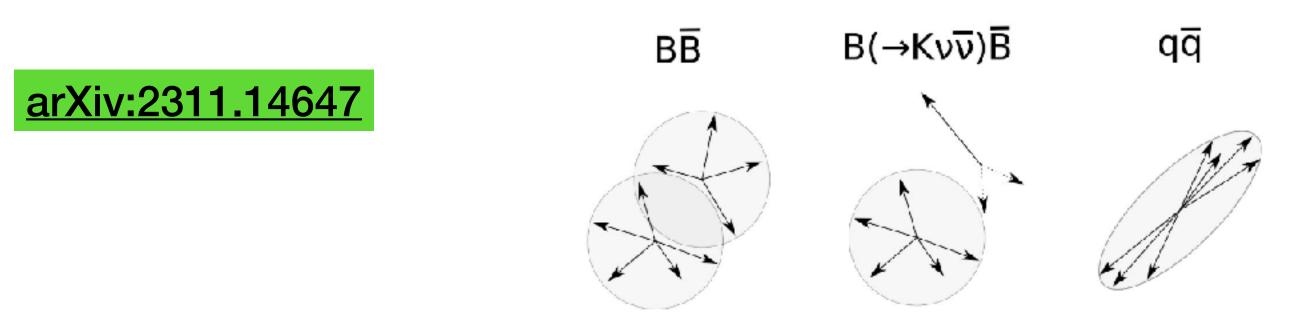
Measurement of branching fraction of $B^+ \rightarrow K^+ \nu \bar{\nu}$

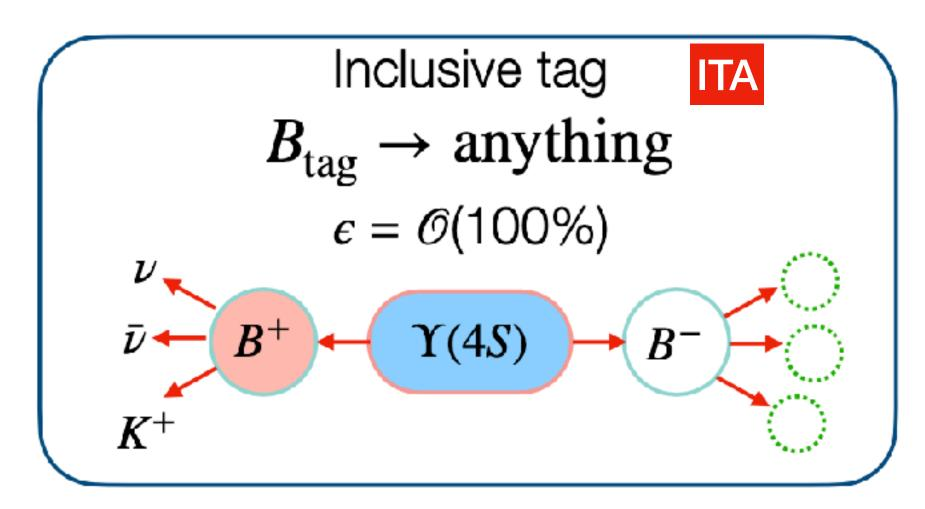
arXiv:2311.14647

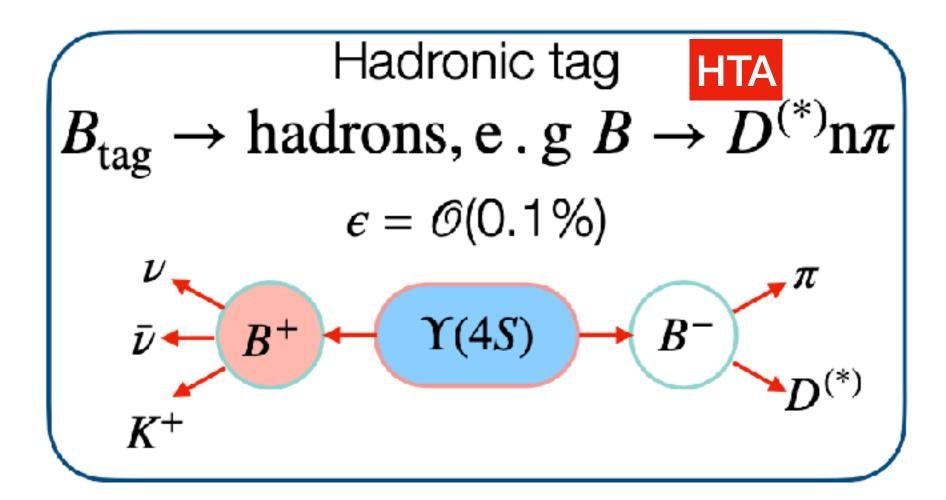
- The $B \rightarrow K \nu \nu$ process is known with high accuracy in the SM:
 - $\mathscr{B}(B^{\rightarrow}K^{+}\nu\nu) = (5.6 \pm 0.4) \times 10^{-6}$ (arXiv:2207.13371)
 - We use 4.97×10^{-6} as a reference, after removal of $B \to \tau(K\bar{\nu})\nu$
- Extensions beyond SM may lead to significant rate increase
- Very challenging experimentally, not yet observed
 - Low branching fraction, high background contributions
 - 3-body kinematics, no good kinematic variable to fit



Analysis strategy







- Two analyses:
- \bullet
- Kinematic properties to suppress background with MVA
- Use classifier output as (one of) the fit variable(s), lacksquareuse simulation for signal and background templates
- Use multiple control channels to validate simulation with data

- More sensitive inclusive tagging (ITA)
- Conventional hadronic tagging (HTA)

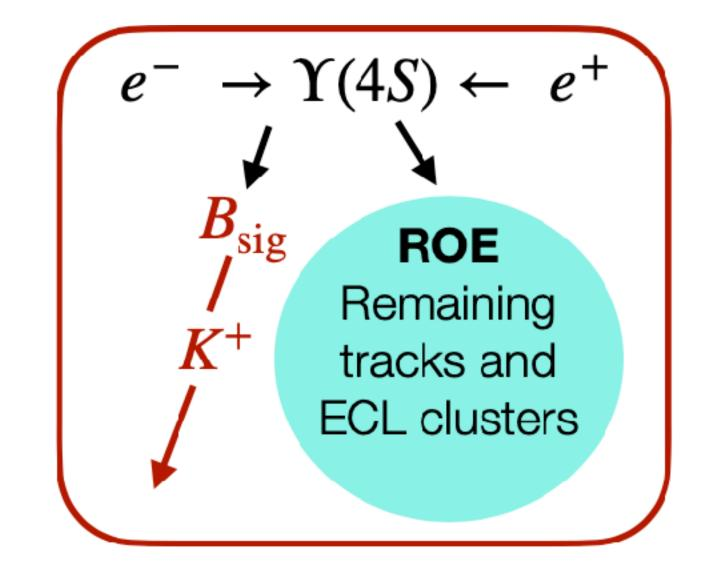
Inclusive-tag

- Reconstruct signal kaon candidate by applying kaon-enriching selection.
- Assign remaining tracks and ECL clusters to the rest of event (ROE)
- Three steps filter:
 - Basic event cuts: tracks, neutral, candidate, etc.
 - BDT₁: 12 variables based kinematic variables; BDT₁ > 0.9
 - BDT_{2} : 35 variables using signal, event, and their correlations. Final selection.

Use
$$q_{\text{rec}}^2 = s + M_K^2 - \sqrt{s}E_K^*$$
 and $\eta(\text{BDT}_2)$

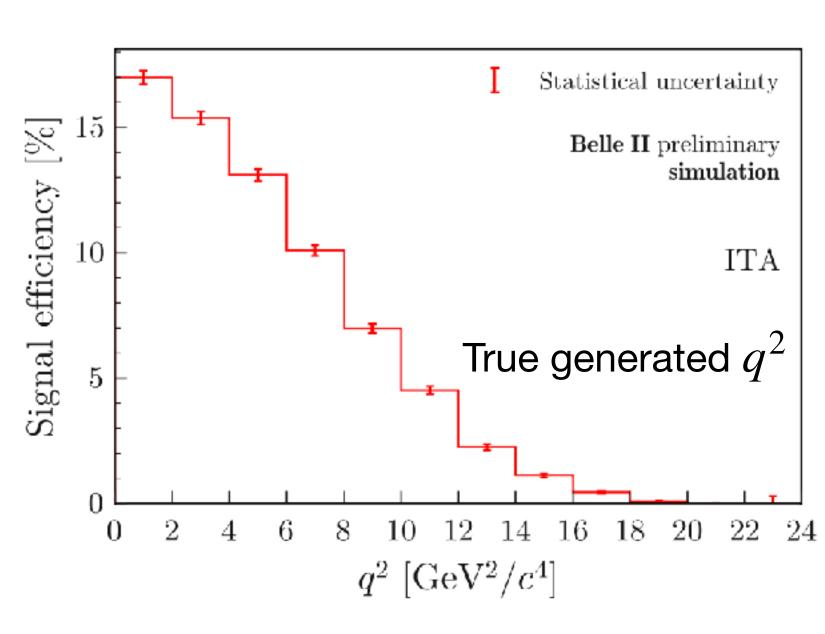
to yield signals.

arXiv:2311.1464



$$\equiv 1 - \int_{BDT_2}^{1} \epsilon(b) db$$

High signal efficiency

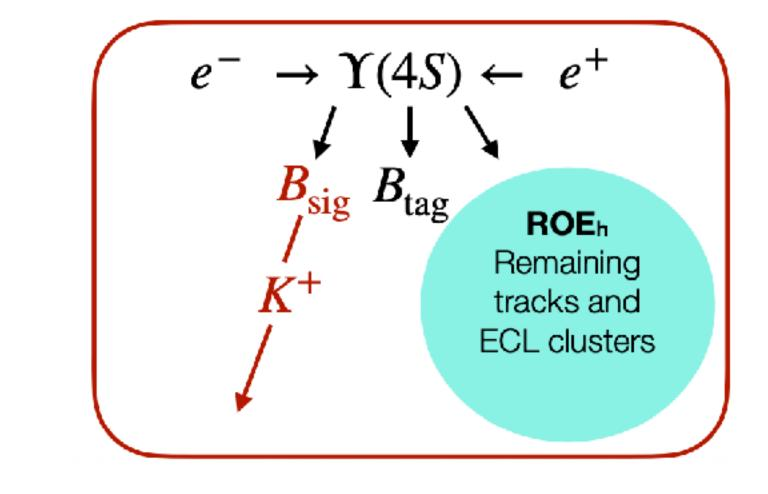




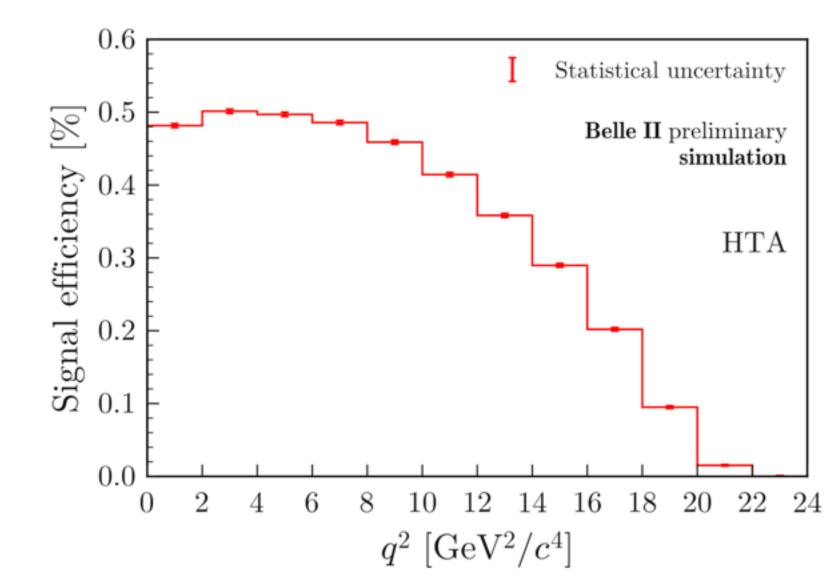
Hadronic-tag

- Reconstruct of accompanying B meson, B tag, decaying into one of 35 hadronic final states using FEI.
- Reconstruct signal kaon candidates
- Build rest-of-event (ROEh) from remaining tracks and ECL clusters.
- Mbc > 5.27 GeV, $|\Delta E| < 300$ MeV
- Combine signal kaon, *B* tag, ROEh (12 variables) info in an MVA.
- Determine signal strength using $\eta(BDT_h)$

arXiv:2311.1464



High purity

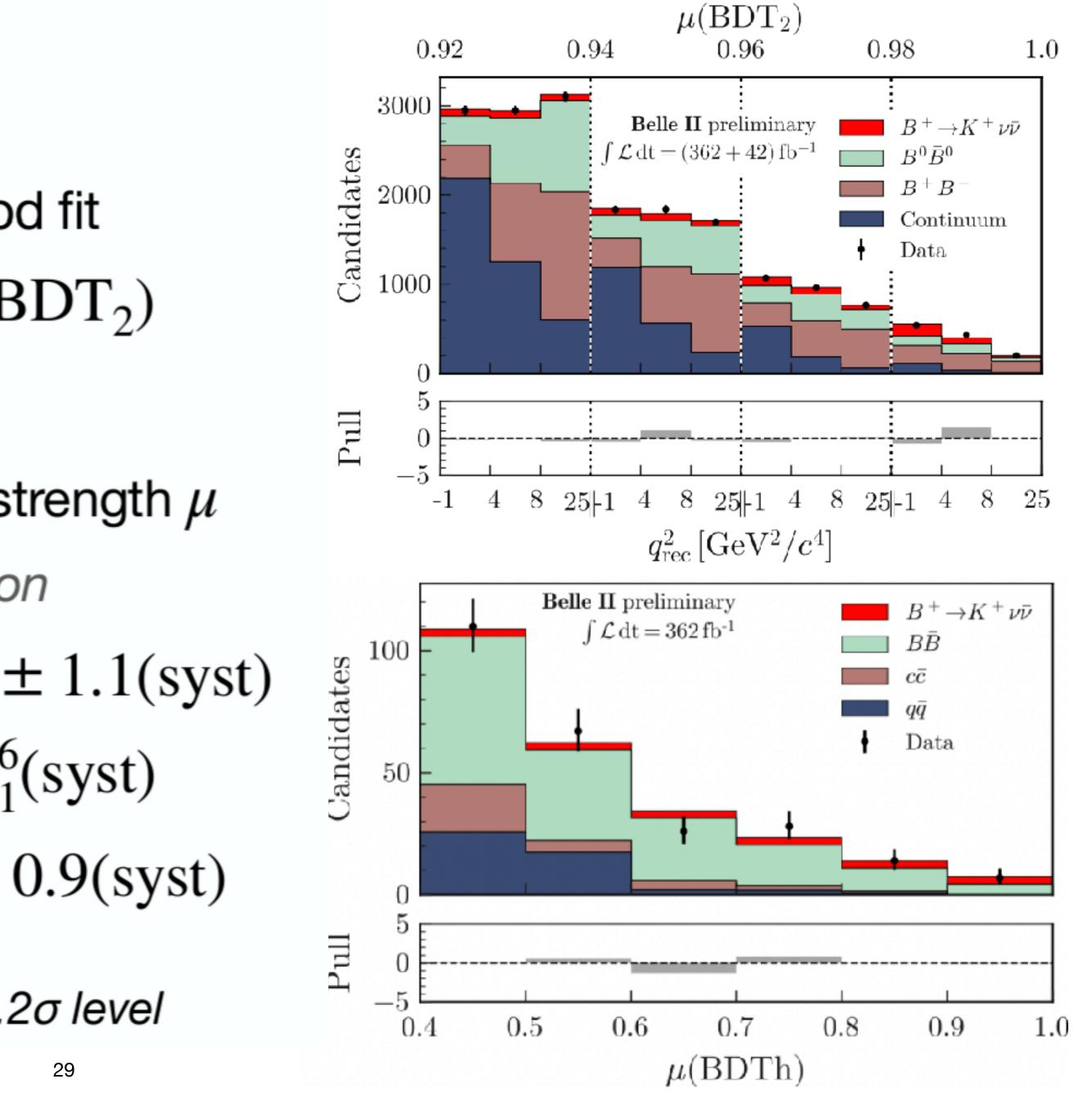




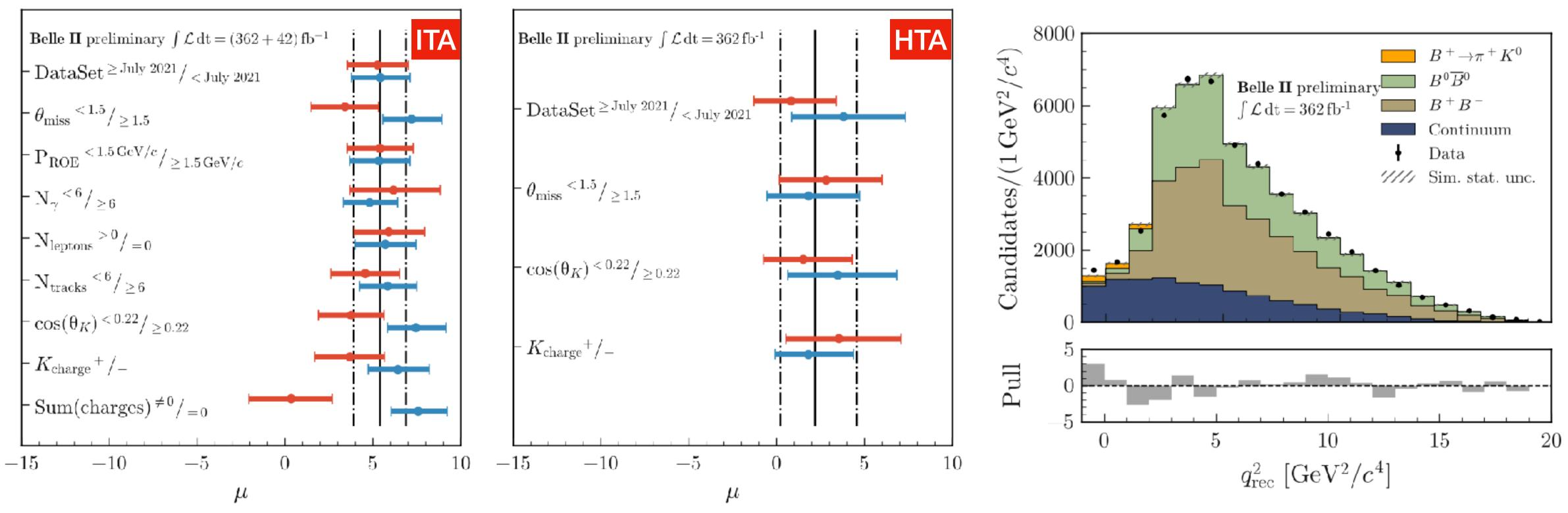
arXiv:2311.14647

- Extract signal from maximum likelihood fit
 - Inclusive tag: in bins of $q_{\rm rec}^2$ and $\eta({\rm BDT}_2)$
 - Hadronic tag: in bins of $\eta(BDT_h)$
- Signal is extracted in terms of signal strength μ signal relative to SM expectation
 - Inclusive tag: $\mu = 5.4 \pm 1.0(\text{stat}) \pm 1.1(\text{syst})$
 - Hadronic tag: $\mu = 2.2^{+1.8}_{-1.7}(\text{stat})^{+1.6}_{-1.1}(\text{syst})$
 - Combined: $\mu = 4.6 \pm 1.0(\text{stat}) \pm 0.9(\text{syst})$

ITA and HTA results are consistent at 1.2σ level



Cross check



- Control measurement of $B^+ \rightarrow \pi^+ K^0$ decay

 Multiple checks of the analyses stability, including tests dividing data into approximately equal sub-samples. Extra checks of "sum of charges" split.



Inclusive tag: $\mathscr{B} = 2.7 \pm 0.5(\text{stat}) \pm 0.5(\text{syst})$ Hadronic tag: $\mathscr{B} = 1.1^{+0.9}_{-0.8}(\text{stat})^{+0.8}_{-0.5}(\text{syst})$ Combined: $\mathscr{B} = 2.3 \pm 0.5(\text{stat})^{+0.5}_{-0.4}(\text{syst})$

For the inclusive tag, significance of the result

- wrt null hypothesis is 3.5σ
- wrt SM is 2.9σ

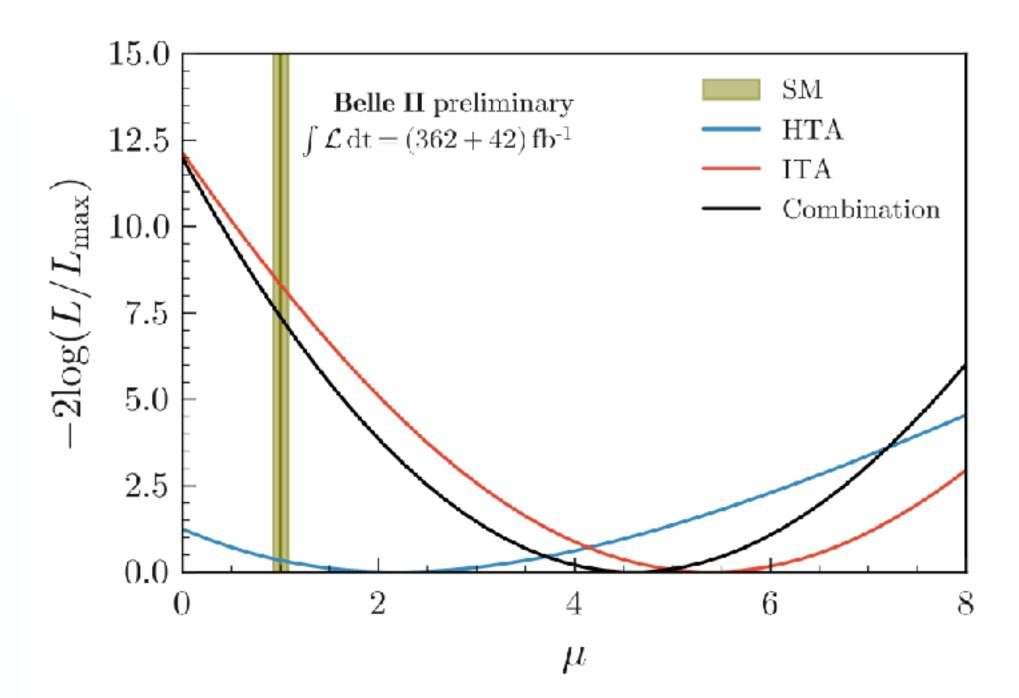
For the hadronic tag, significance of the result

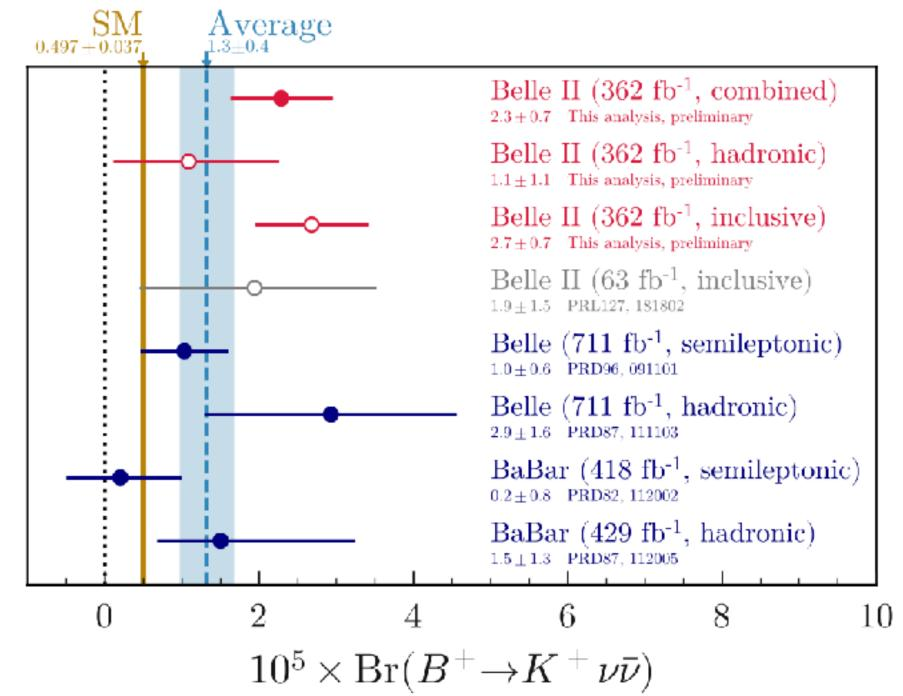
- wrt null hypothesis is 1.1σ
- wrt SM is 0.6σ

For the combination, significance of the result

- wrt null hypothesis is 3.5σ
- wrt SM is 2.7σ

First evidence of the $B^+ \rightarrow K^+ \nu \bar{\nu}$ decay!

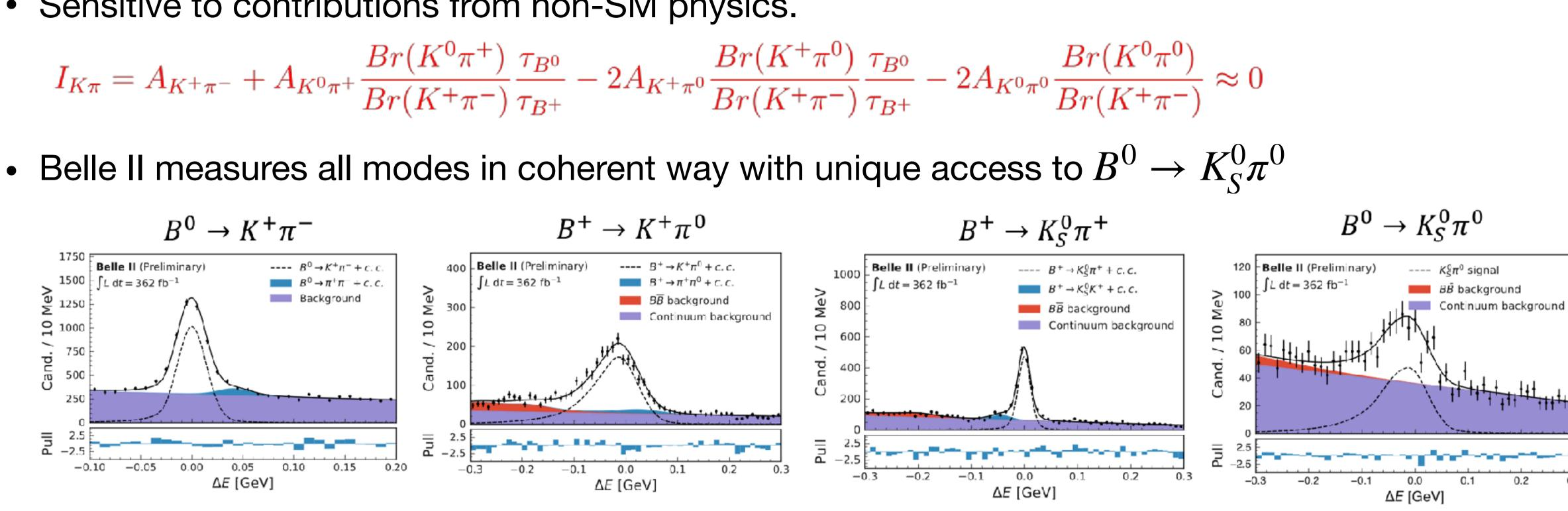




Direct CPV using $B \rightarrow K\pi$ and $B \rightarrow \pi\pi$

- Sensitive to contributions from non-SM physics.

$$I_{K\pi} = A_{K^+\pi^-} + A_{K^0\pi^+} \frac{Br(K^0\pi^+)}{Br(K^+\pi^-)} \frac{\tau_{B^0}}{\tau_{B^+}} - 2A_{K^+\pi^0} \frac{Br(K^0\pi^+)}{Br(K^0\pi^+)} \frac{F_{B^0}}{\tau_{B^+}} - 2A_{K^+\pi^0} \frac{Br(K^0\pi^+)}{F_{B^0}} \frac{F_{B^0}}{\tau_{B^+}} \frac{F_{B^0}}{\tau_{B^+}} \frac{F_{B^0}}{\tau_{B^+}} \frac{F_{B^0}}{\tau_{B^+}} \frac{F_{B^0}}{\tau_{B^+}} \frac{F_{B^0}}{\tau_{B^+}} \frac{F_{B^0}}{\tau_{B^+}} \frac{F_{B^0}}{\tau_{B^+}} \frac{F_{B^0}}{\tau_{B^+}} \frac{F_{B^0}}{\tau_{B^+}}$$



arXiv:2310.06381

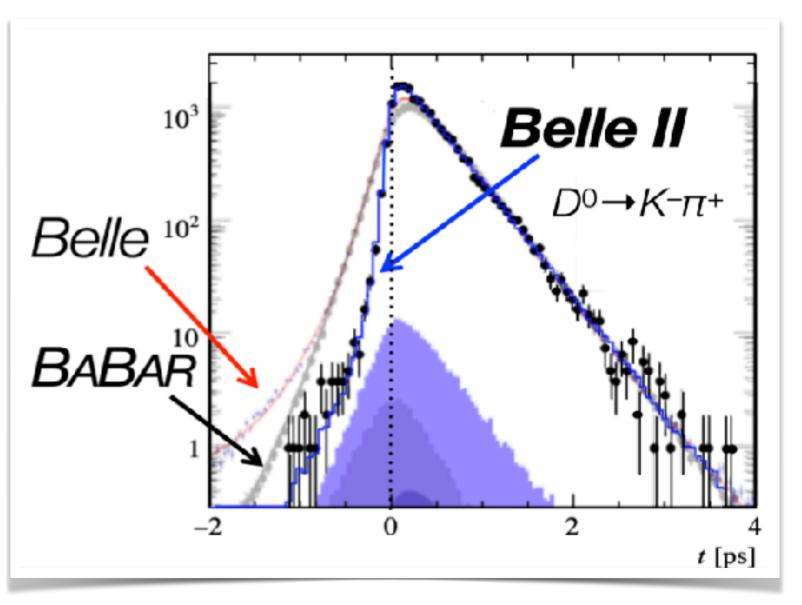
Charmless hadronic B meson decays feature non-negligible contributions from loop amplitudes.

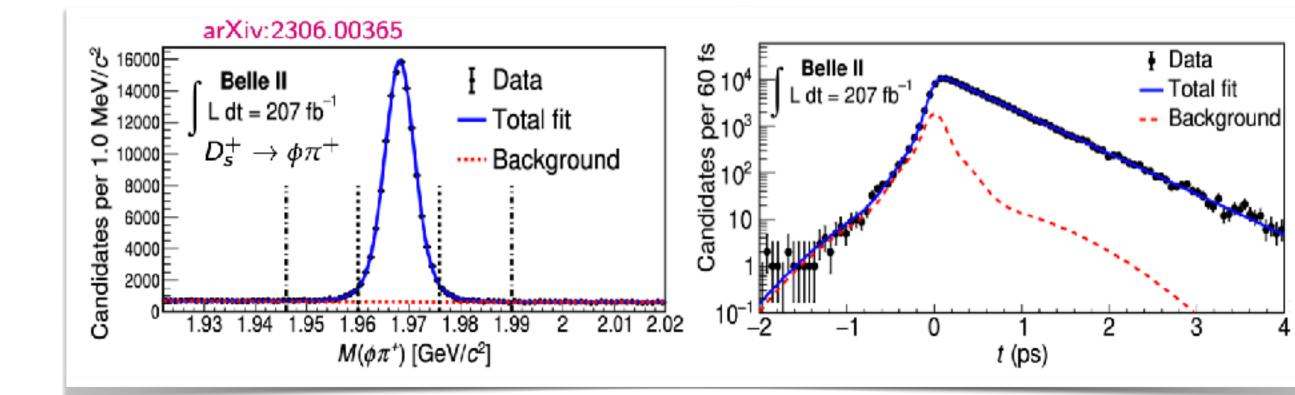
 $I_{K\pi} = -0.03 \pm 0.13 \pm 0.05$ (world average: $I_{K\pi} = 0.13 \pm 0.11$) competitive with world average with $362 f b^{-1}$



Charmed meson/baryon lifetime

- Precise lifetime measurements provide excellent tests of strong-interaction theory.
- Belle II has better (x2) time resolution than Belle/BaBar, allowing us precisely \bullet measure the lifetime, as well as the improved VXD.
- Obtain the world-best charm lifetimes:
 - $\tau(D^0) = 410.5 \pm 1.1 \pm 0.8$ fs, prl 127, 211801 (2021)
 - $\tau(D^+) = 1030.4 \pm 4.7 \pm 3.1$ fs, prl 127, 211801 (2021)
 - $\tau(\Lambda_c^+) = 203.20 \pm 0.89 \pm 0.77$ fs, prl 130, 071802 (2023)
 - $\tau(D_s^+) = 499.5 \pm 1.7 \pm 0.9$ fs, prl 131, 171803 (2023)
 - $\tau(\Omega_c^0) = 243 \pm 48 \pm 11$ fs, prd 107, L031103 (2023)
- Tiny systematic uncertainties demonstrate the excellent performance and understanding of the Belle II detector.

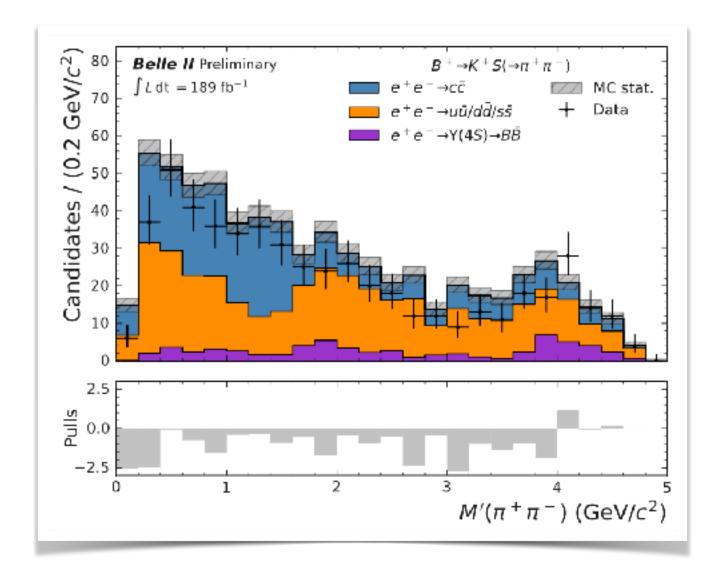


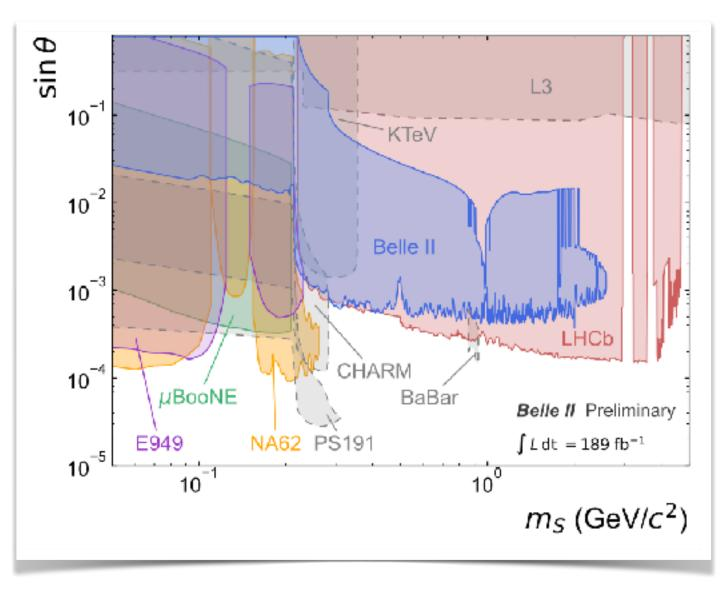


Axionlike particle

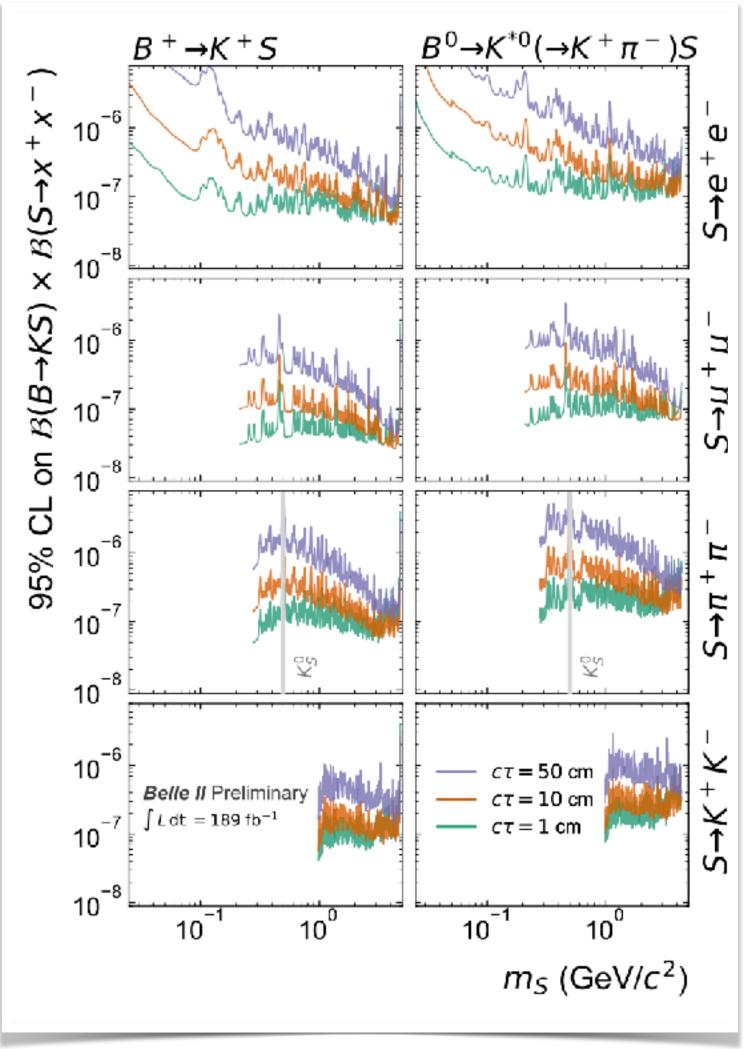
Search for a long-lived spin-0 mediator in $b \rightarrow s$ transitions

- SM allow for the existence of an additional light spin-0.
- Lifetime-dependent results for different final states are needed to distinguish different theories.
- Belle II performed the first search for long-lived particles S with $s \rightarrow x^+ x^-$, $x = e, \mu, \pi, K \text{ in } B^+ \rightarrow K^+S \text{ and } B^0 \rightarrow K^{*0}S$
- Extract signals by fitting to M'(xx), and estimate upper limits in 95% C.L.

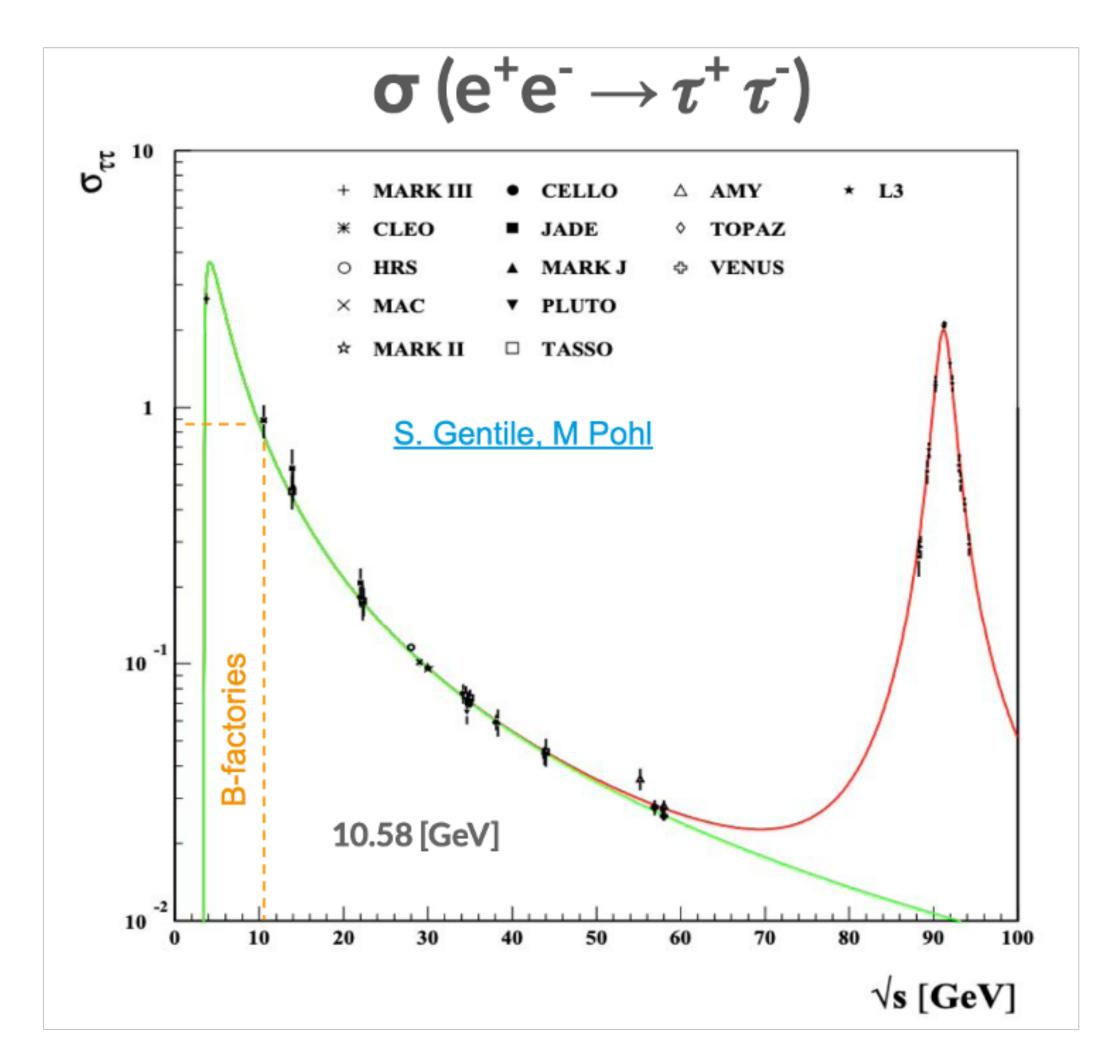




arXiv:2306.02830



τ physics B factory is also τ factory



@10.58 GeV: $\sigma(e^+e^- \to \tau^+\tau^-) = 0.92 \ nb$ $\sigma(e^+e^- \to \Upsilon(4S)) = 1.11 \ nb$

- High luminosity.
- Well-defined initial state.
- High vertex resolution.
- Excellent calorimetry.
- Sophisticated particle ID.
- Ability to trigger low-multiplicity event

Measurement of τ mass



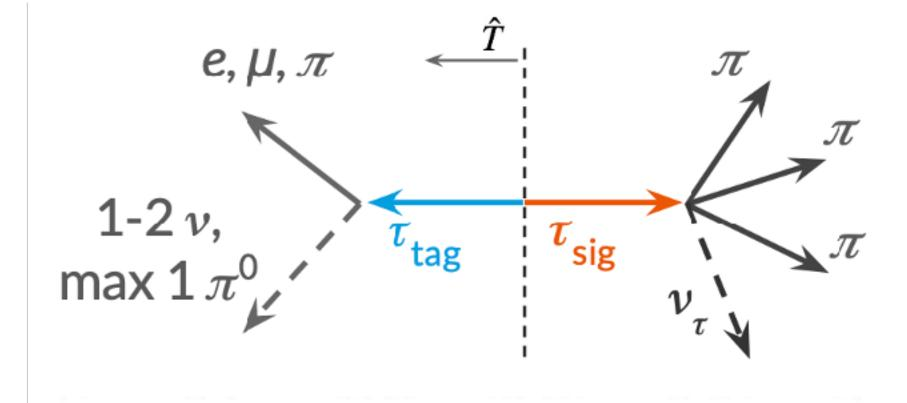
Pseudomass method:

Events / (1.5 MeV/c²)

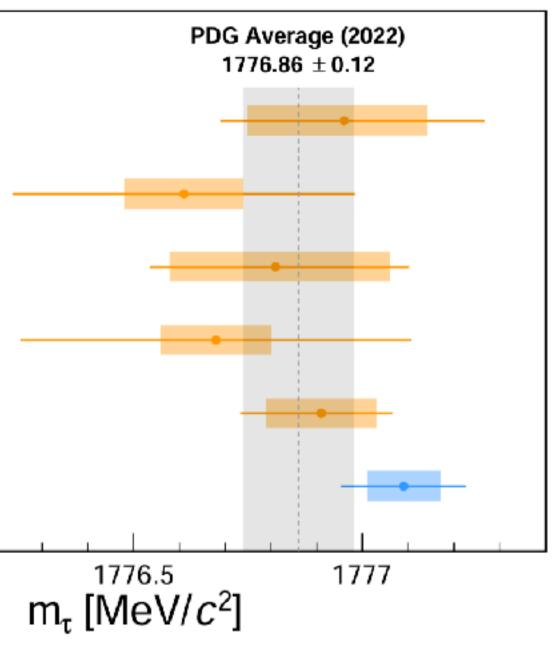
Pull

 $m_{\tau}^2 = (p_h + p_{\nu})^2$ $= 2 E_h (E_\tau - E_h) + m_h^2 - 2 |\vec{p}_h| (E_\tau - E_h) \cos(\vec{p}_h, \vec{p}_v)$ The direction of the neutrino is not known, since $\cos(\vec{p}_h, \vec{p}_v) \leq 1$ Pseudomass: $M_{\min} = \sqrt{M_{3\pi}^2 + 2(\sqrt{s/2} - E_{3\pi}^*)}(E_{3\pi})$ — Fit Belle II Data 16 Background $L \, dt = 190 \, fb^{-1}$ BES (1996) 1776.96 +0.18 +0.25 -0.21 -0.17 $m_{\tau} = 1777.09 \pm 0.08 \pm 0.11 \text{ MeV}/c^2$ BELLE (2007) $1776.61 \pm 0.13 \pm 0.35$ KEDR (2007) 1776.81 +0.25 -0.23 ± 0.15 BaBar (2009) $1776.68 \pm 0.12 \pm 0.41$ BES III (2014) $1776.91 \pm 0.12 +0.13$ Belle II (2023) $1777.09\ \pm 0.08\ \pm 0.11$ 1776 1.72 1.74 1.76 1.78 1.8 1.82 1.84 1.7 M_{min} [GeV/ c^2]

PRD 108, 032006 (2023)



$$E_{3\pi}^* - p_{3\pi}^*) \le m_{\tau}$$



 $m_{\tau} = 1777.09 \pm 0.08 \pm 0.11 \text{ MeV}/c^2$

World's best!

Smaller data

BUT better statistical precision!



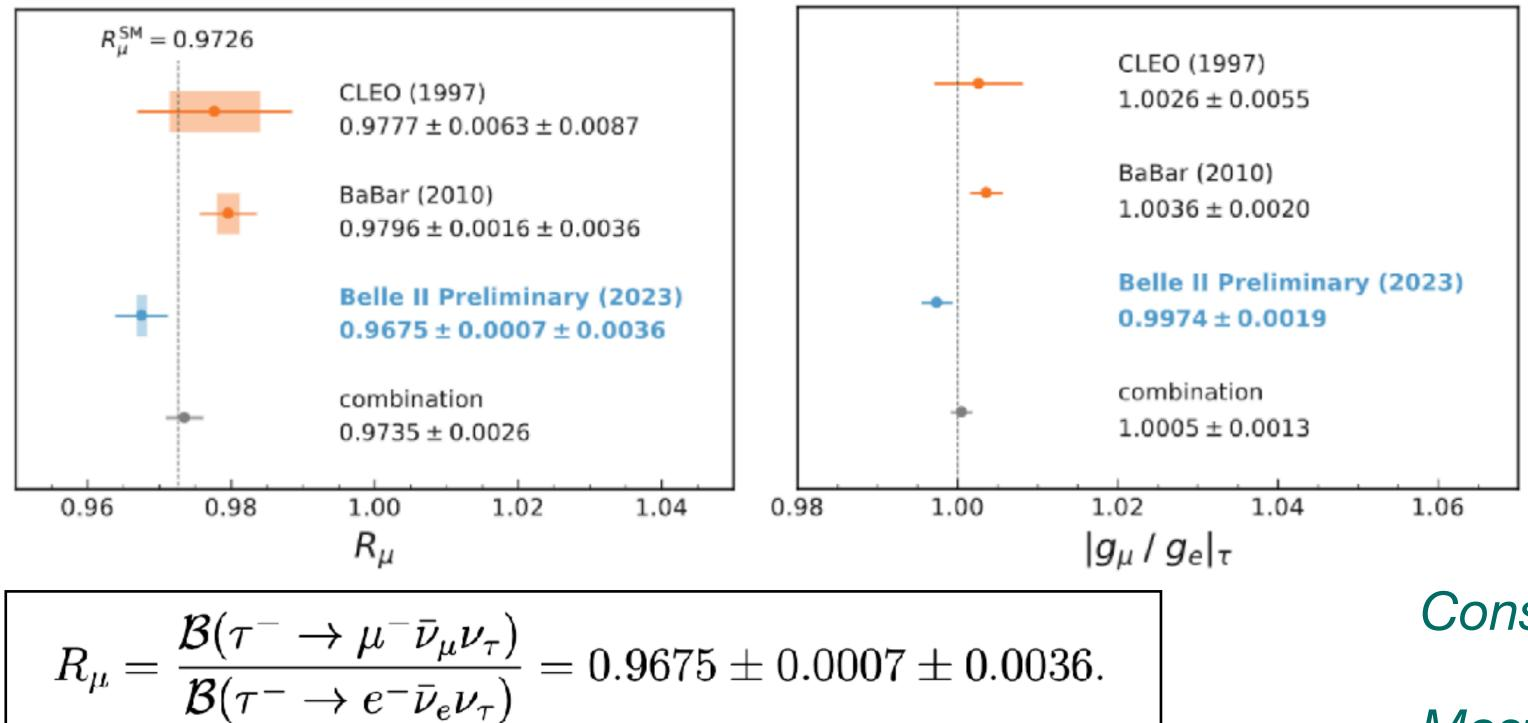


τ Lepton Flavor Universality Violation

$$\left(\frac{g_{\mu}}{g_{e}}\right)_{\tau} = \sqrt{\frac{BF\left[\tau^{-} \to \mu^{-}\bar{\nu}_{\mu}\nu_{\tau}\right]}{BF\left[\tau^{-} \to e^{-}\bar{\nu}_{e}\nu_{\tau}\right]}} \frac{f\left(m_{e}^{2}/m_{\tau}^{2}\right)}{f\left(m_{\mu}^{2}/m_{\tau}^{2}\right)}$$

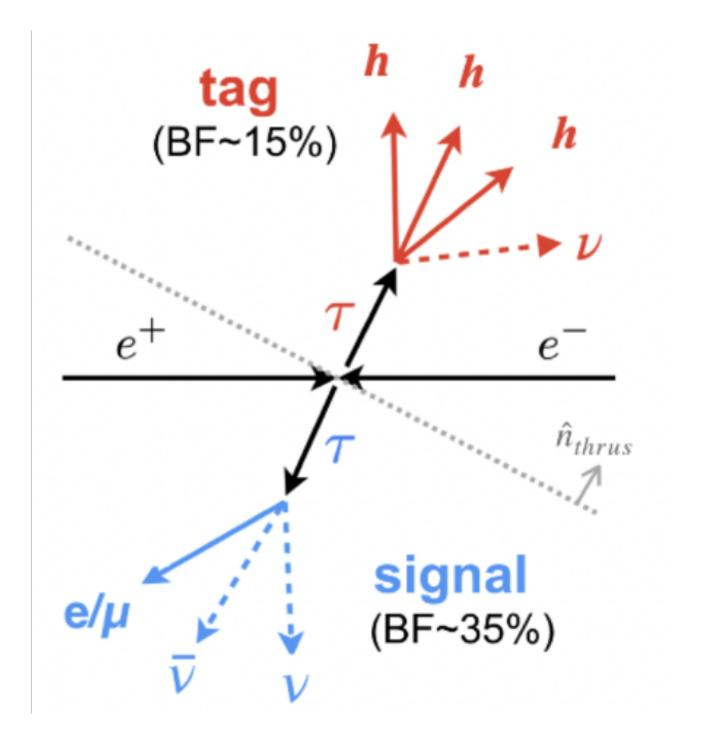
In the S

Tests with 3x1 topology: same method as Babar



$$\mathrm{SM:}\left(\frac{g_{\mu}}{g_{e}}\right)_{\tau} = 1$$

37

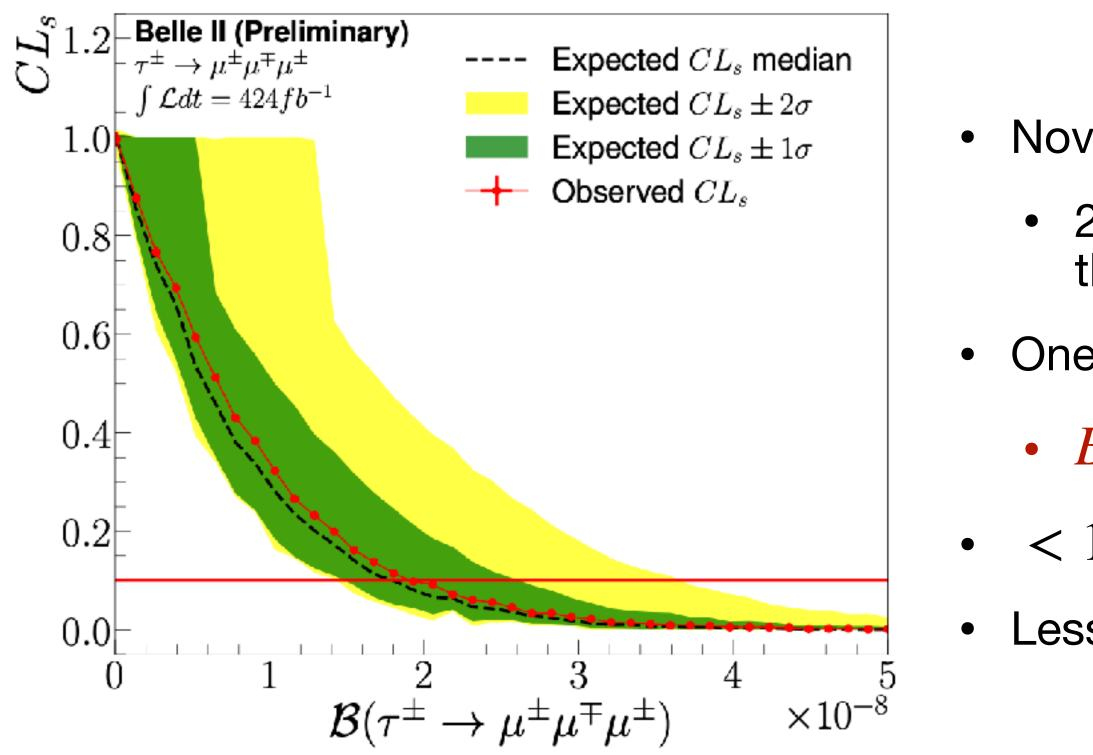


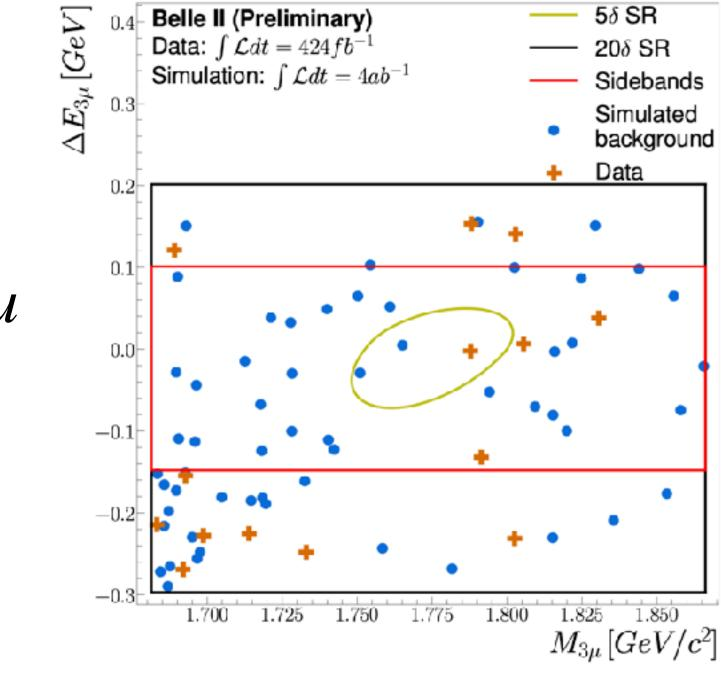
Consistent with previous measurements Most precise to date



τ Lepton Flavor Violation

- A search for the charged-lepton-flavour violating decay $\tau \rightarrow \mu \mu \mu$
- Provide indisputable evidence of physics beyond the SM.





Novel inclusive tagging followed by a BDT-based selection.

• 2.5 times higher efficiency than Belle and 37% higher efficiency than 1-prong tagging

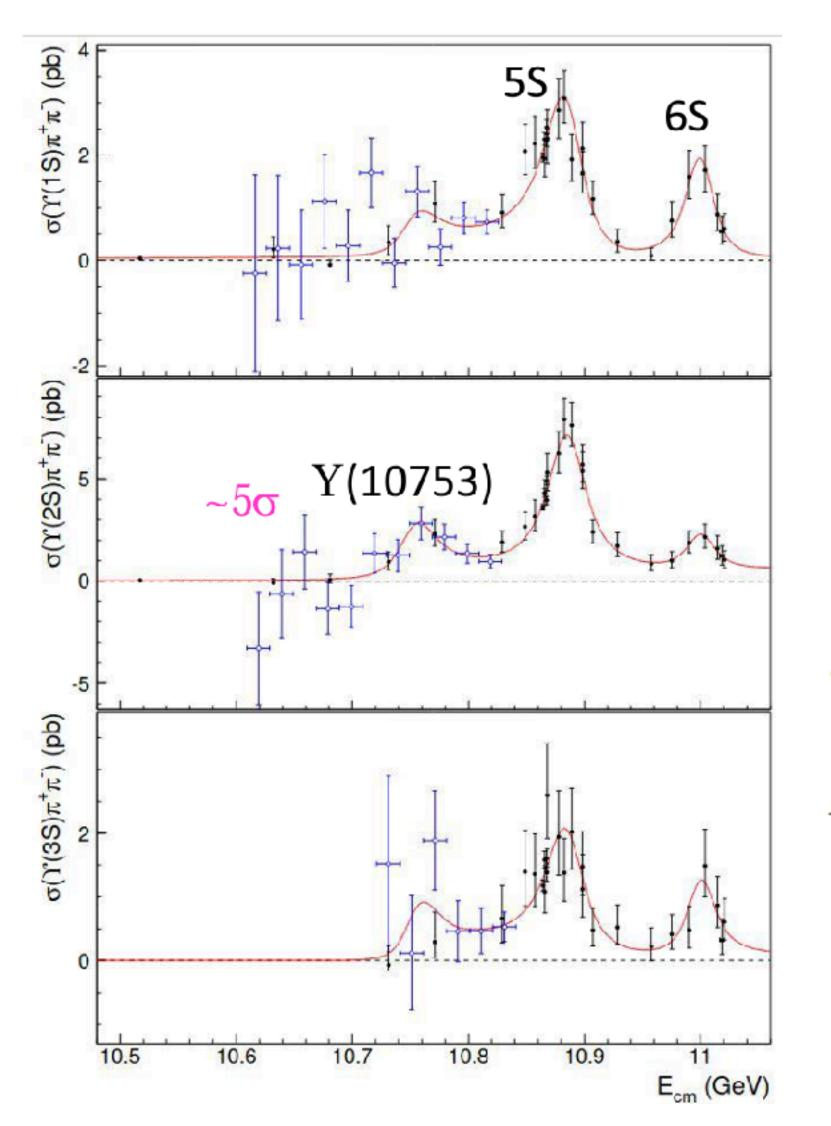
One event in signal region:

• $B(\tau^- \to \mu^- \mu^+ \mu^-) = (3.1 + 8.7 \pm 0.1) \times 10^{-9}$

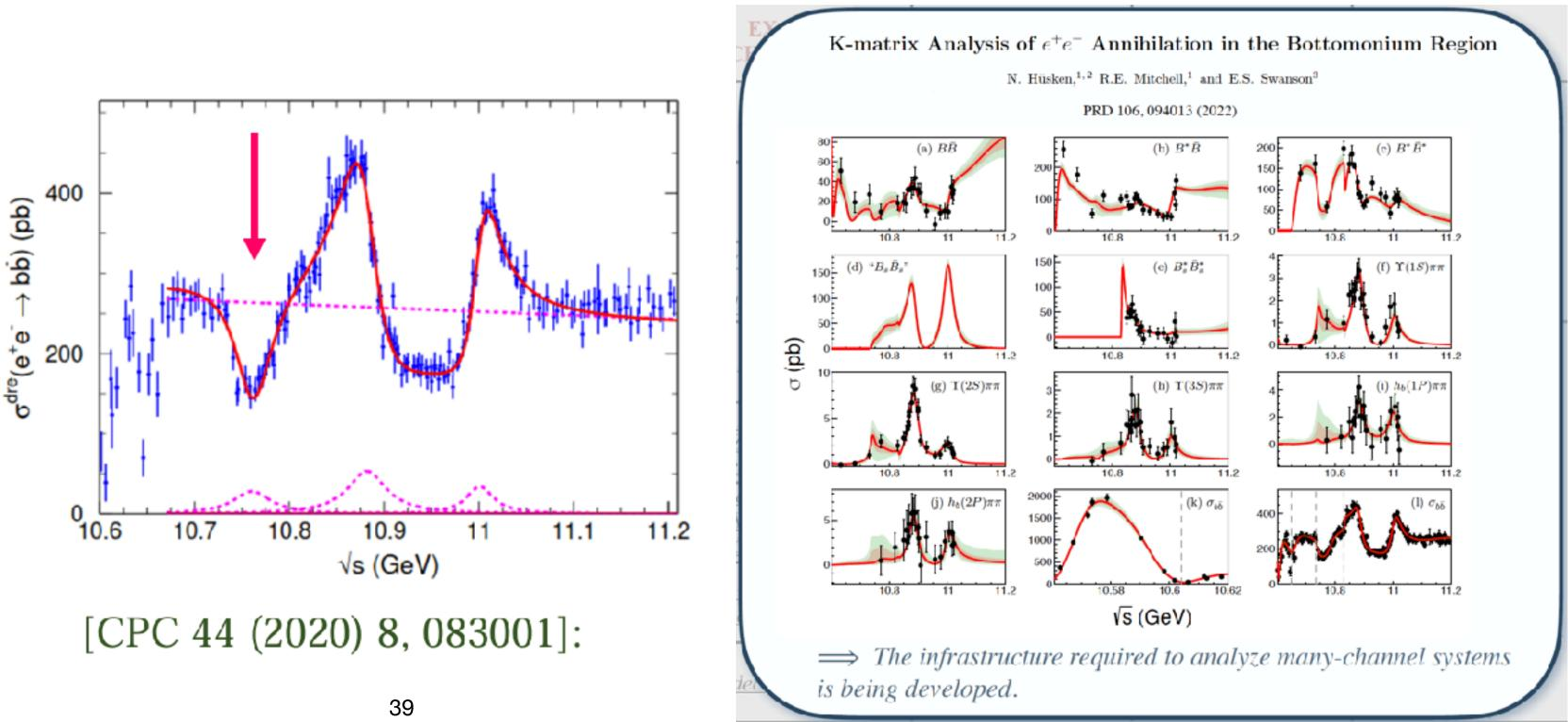
 $< 1.9(1.8) \times 10^{-8}$ for observed (expected) limit at 90% C.L. Less data, more restrictive than Belle



Exotic studies – on $\Upsilon(10753)$



- [JHEP 10,220(2019)]

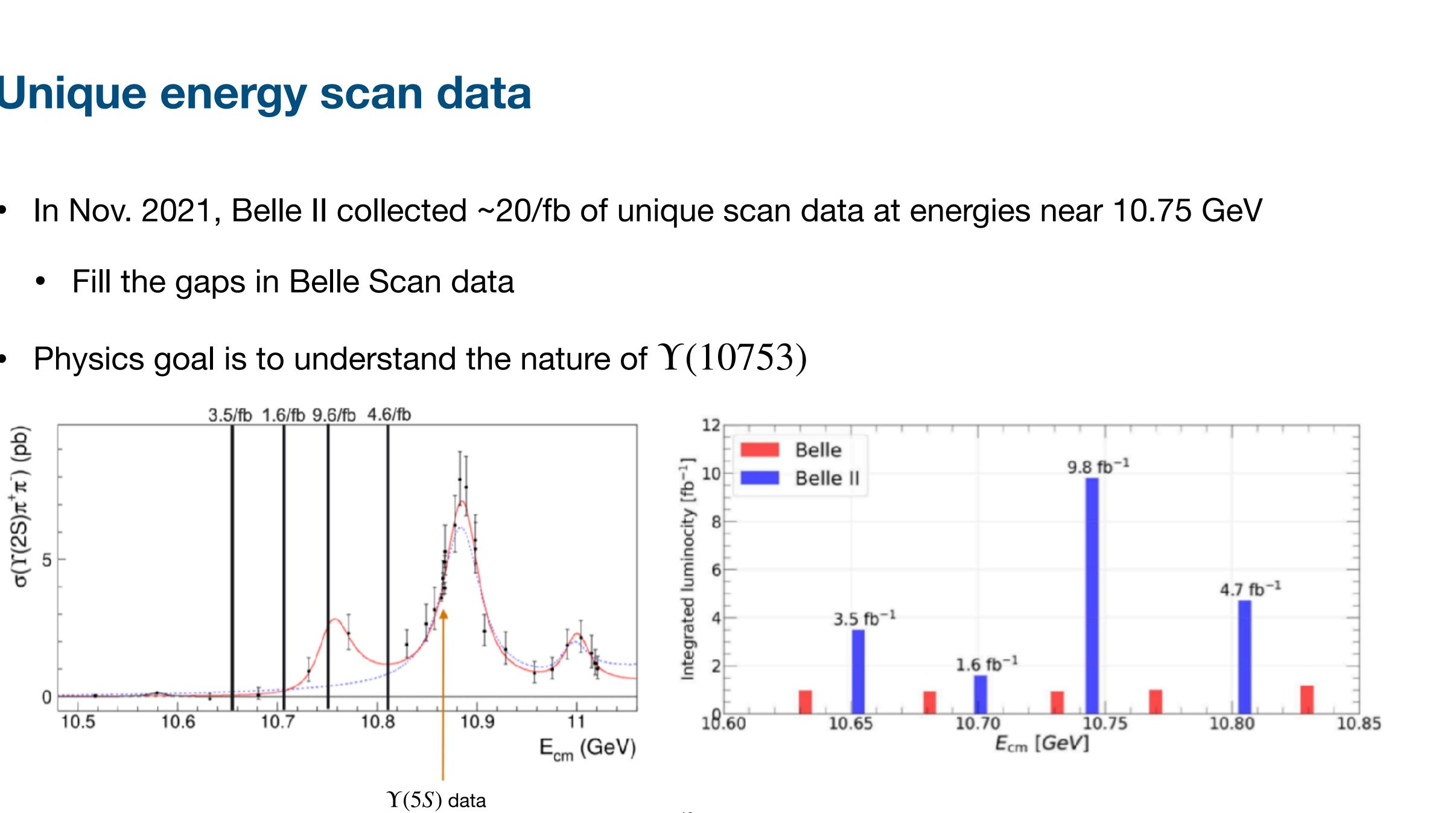


• The $\Upsilon(10753)$ was observed in the energy dependence of $e^+e^- \rightarrow \Upsilon(nS)\pi^+\pi^-(n=1,2,3)$ cross sections by Belle.

• Confirmed in the refit to R_b and K-matrix analysis.

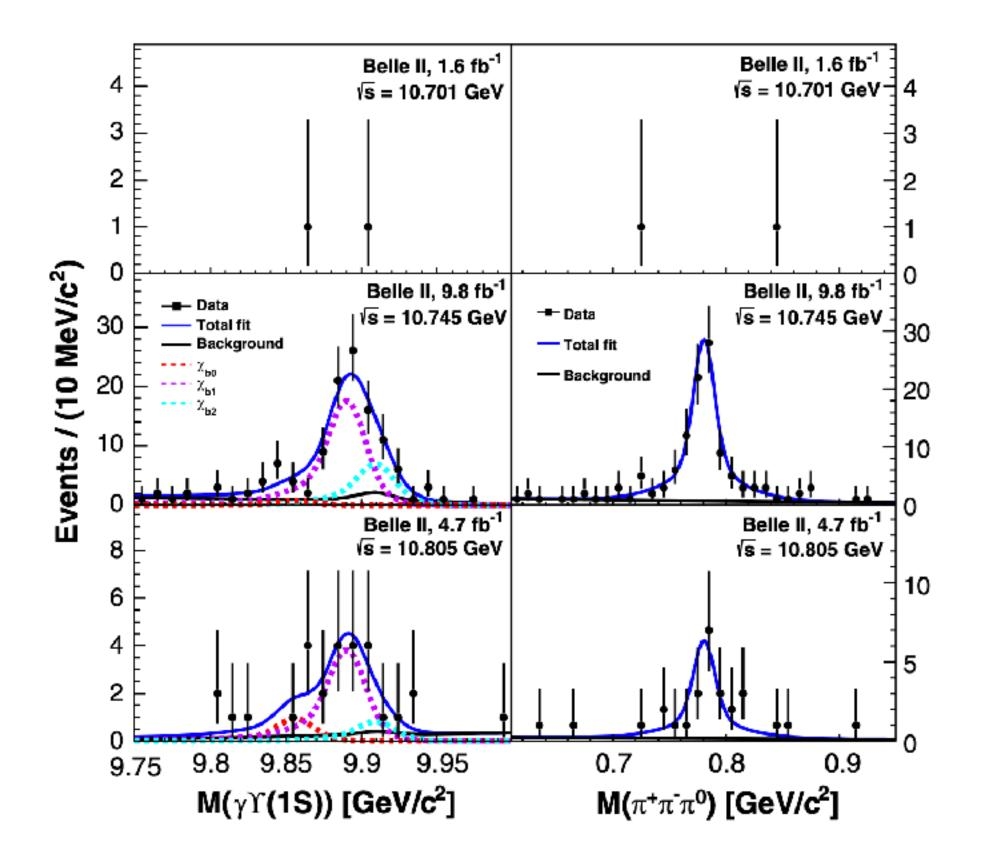
Unique energy scan data

- ullet



Observation of $Y(10753) \rightarrow \omega \chi_{hI}$ in $e^+e^- \rightarrow \gamma \omega \Upsilon(1S)$

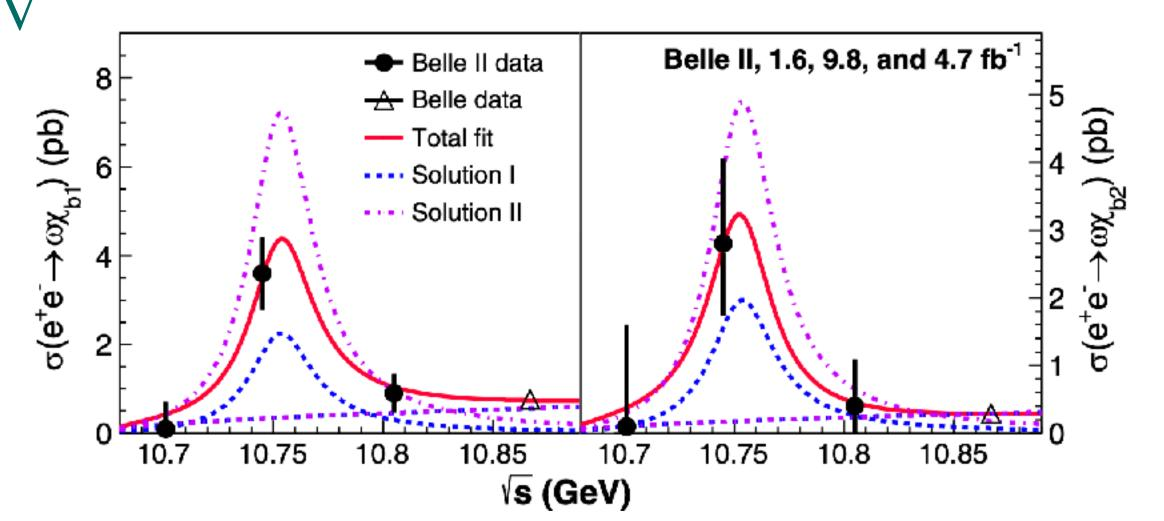
Clear $\omega \chi_{bJ}$ signals at $\sqrt{s} = 10.745$ and 10.805 GeV



^o Confirm the existence of $\Upsilon(10753)$.

• Large difference of $\frac{\mathscr{B}(\omega\chi_{bJ})}{\mathscr{B}(\pi^{+}\pi^{-}\Upsilon(nS))}$ between $\Upsilon(1075)$

PRL 130, 091902 (2023)



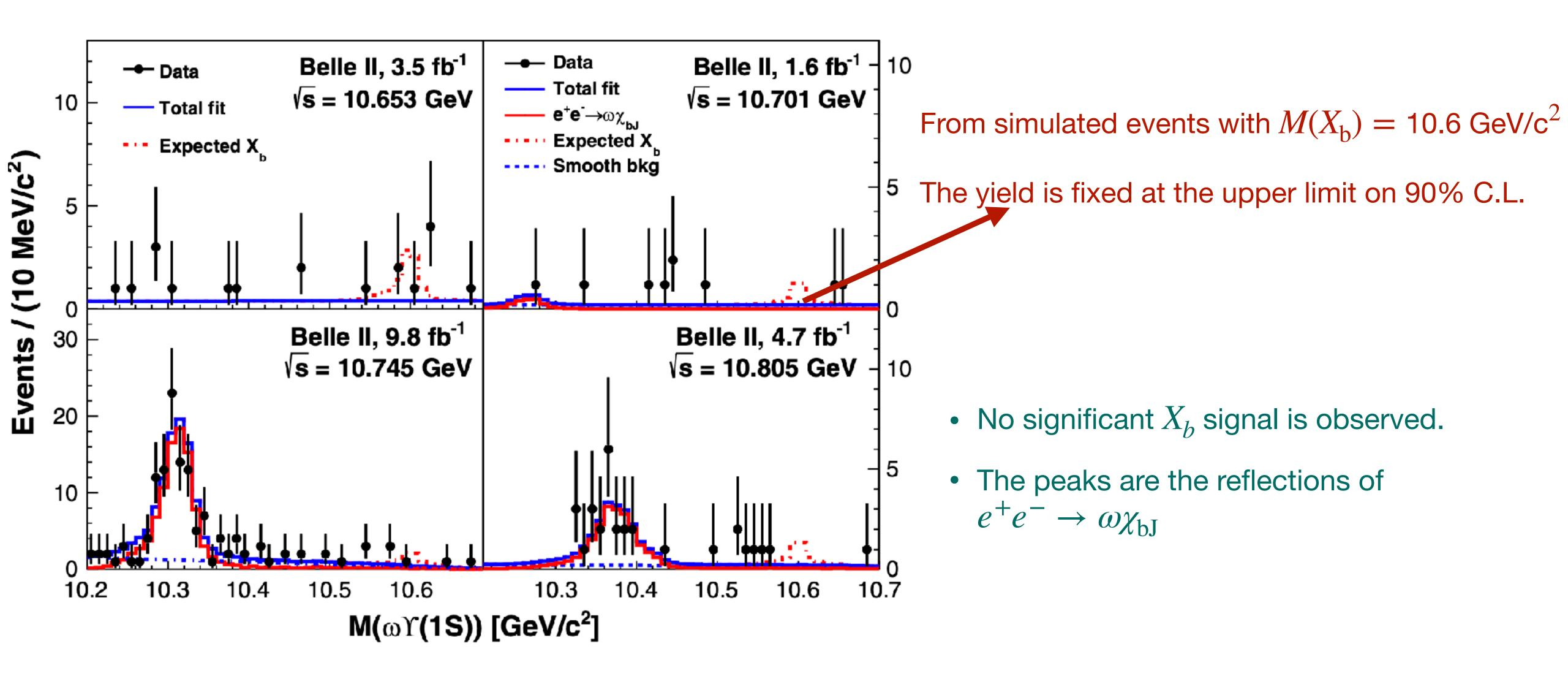
$\Gamma_{ee}\mathscr{B}_{f}$	Solution I	Solution II
$\Gamma_{ee} \mathcal{B}(\Upsilon(10753) \to \omega \chi_{\mathrm{b1}})$	$(0.63 \pm 0.39 \pm 0.20) \text{ eV}$	$(2.01 \pm 0.38 \pm 0.76) \text{ eV}$
$\Gamma_{ee} \mathcal{B}(\Upsilon(10753) \rightarrow \omega \chi_{\mathrm{b2}})$	$(0.53 \pm 0.46 \pm 0.15) \text{ eV}$	$(1.32 \pm 0.44 \pm 0.55) \text{ eV}$

• $\frac{\Gamma_{ee} \mathscr{B}(\Upsilon(10753) \to \omega \chi_{b1})}{\Gamma_{ee} \mathscr{B}(\Upsilon(10753) \to \omega \chi_{b2})} \sim 1.0$ agrees with the expectation for HQET^[3] • $\frac{\Gamma_{ee} \mathscr{B}(\omega \chi_{b1/2})}{\Gamma_{ee} \mathscr{B}(\pi^+ \pi^- \Upsilon(2S))^{[2]}} \sim 1.5 \text{ for } \Upsilon(10753) \text{ and } \sim 0.1 \text{ for } \Upsilon(10870)$ [1]PRL 113, 142001(2014); [2]. JHEP 10, 220(2019); [3]. arXiv:hep-ph/9908366;

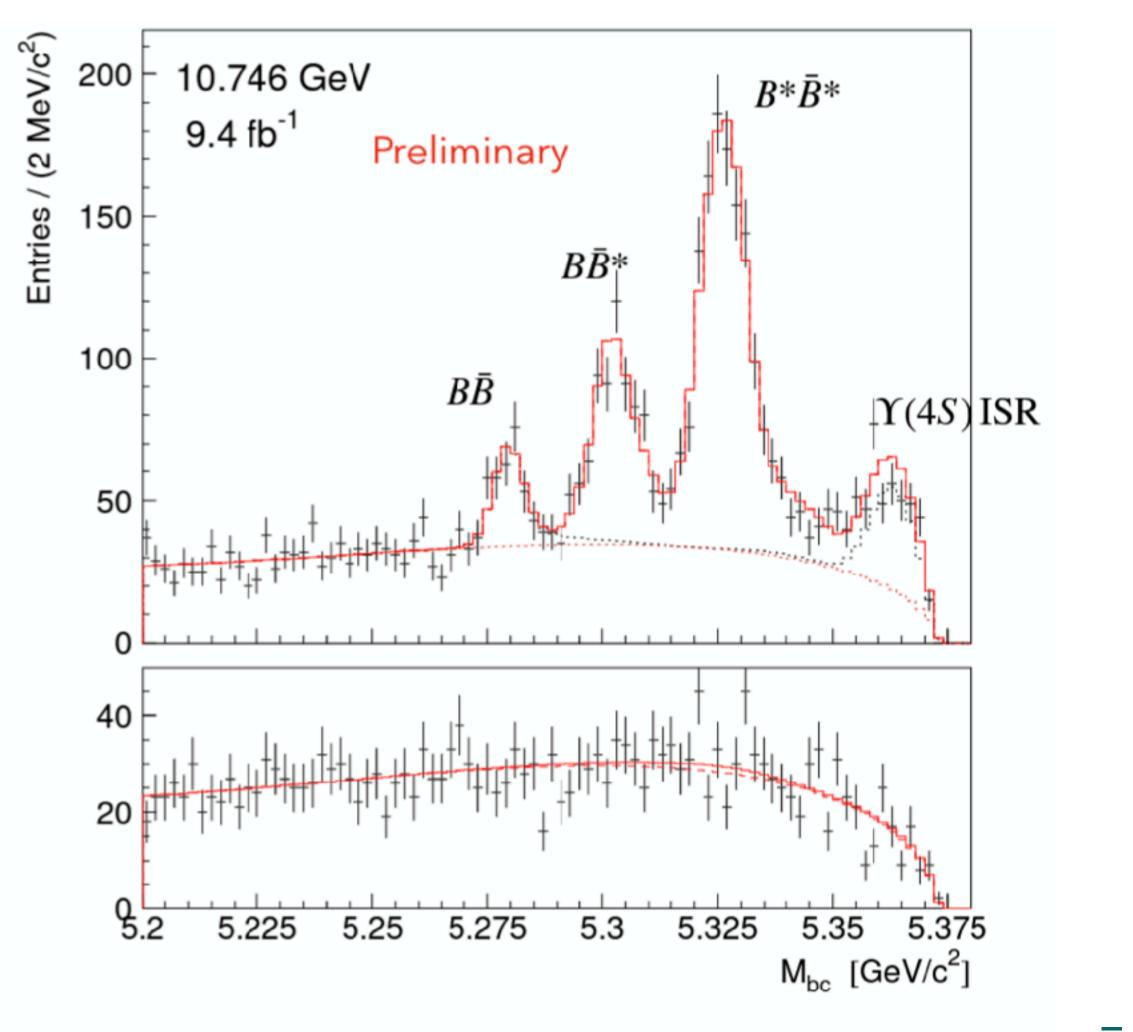
(53) and
$$\Upsilon(10870)$$



Search for $X_b \to \omega \Upsilon(1S)$ in $e^+e^- \to \gamma \omega \Upsilon(1S)$



Measurement of $e^+e^- \rightarrow B^{(*)}\bar{B}^{(*)}$

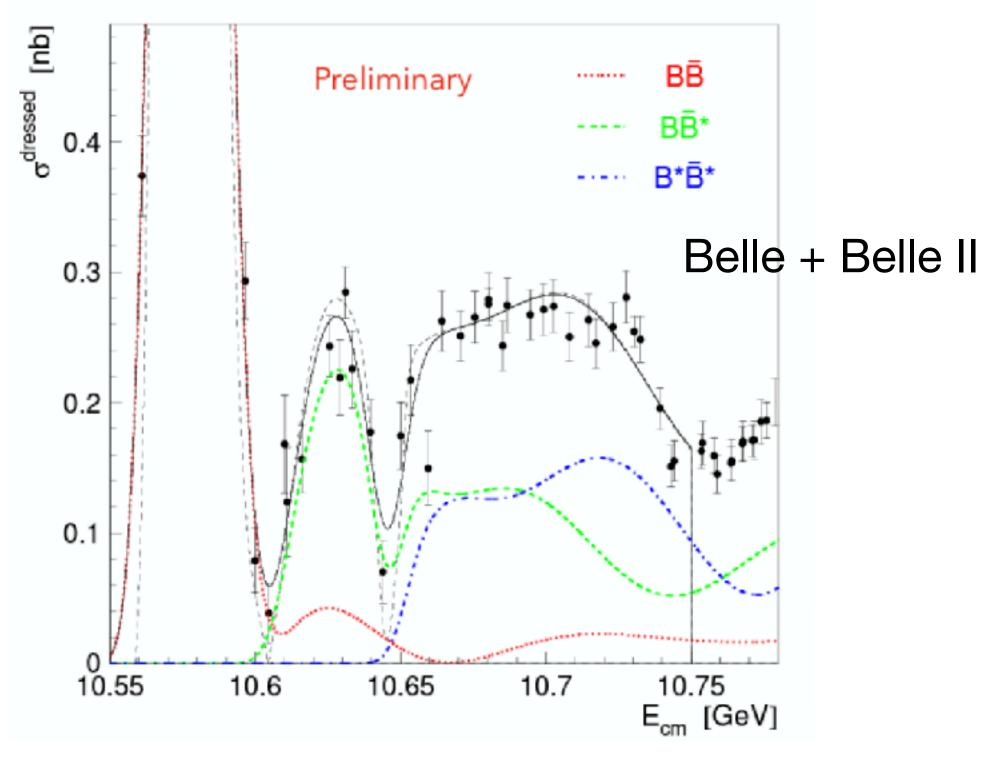






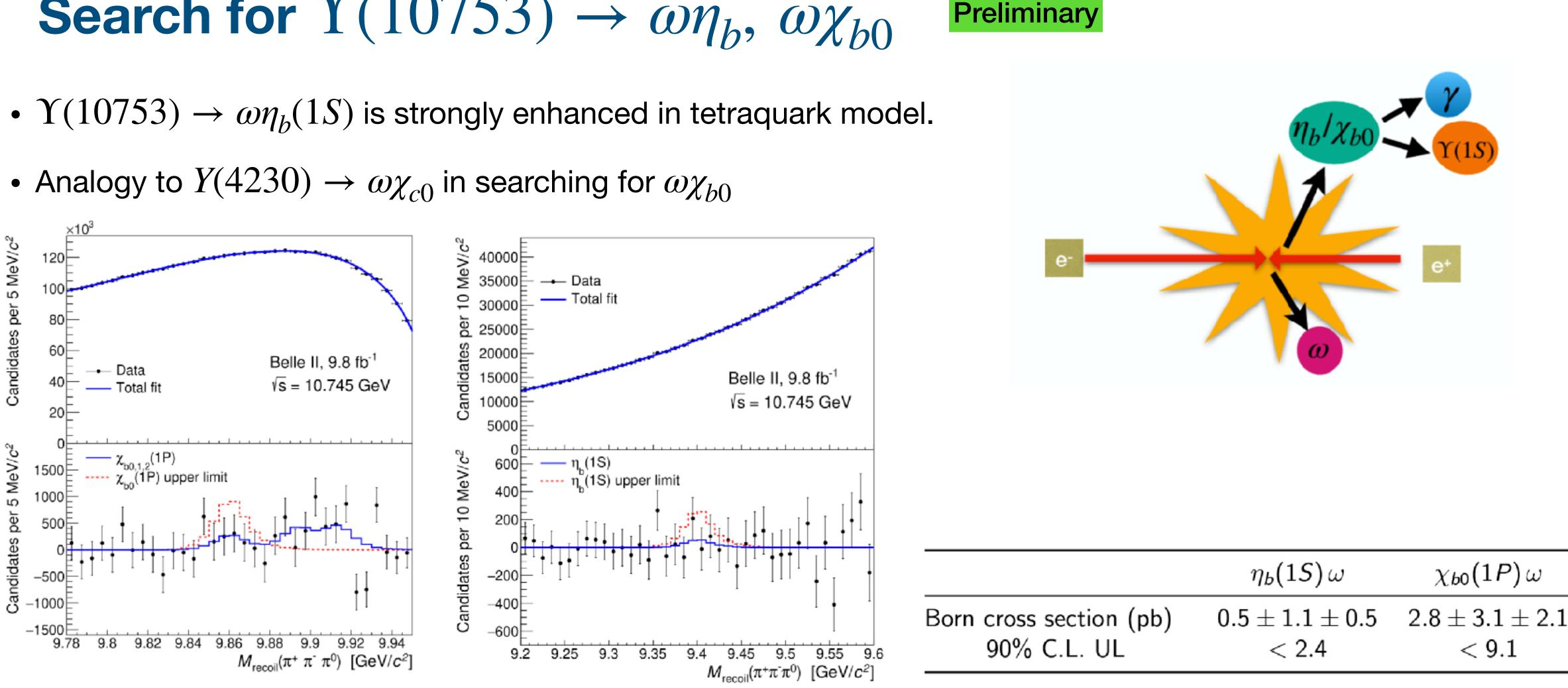
• Reconstruct B_{tag} with FEI

Yield signals from simultaneous fit to M_{bc} (SR and SB) total cross-section



Shape increase at $B\bar{B}^*$ threshold. Suggestive of something?

Search for $\Upsilon(10753) \rightarrow \omega \eta_b, \omega \chi_{b0}$

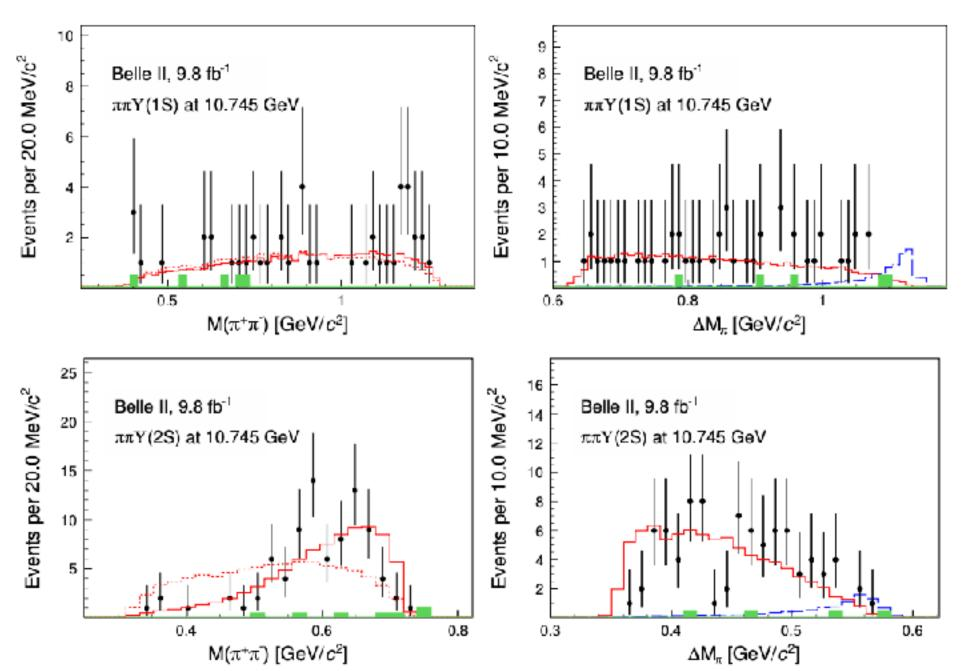


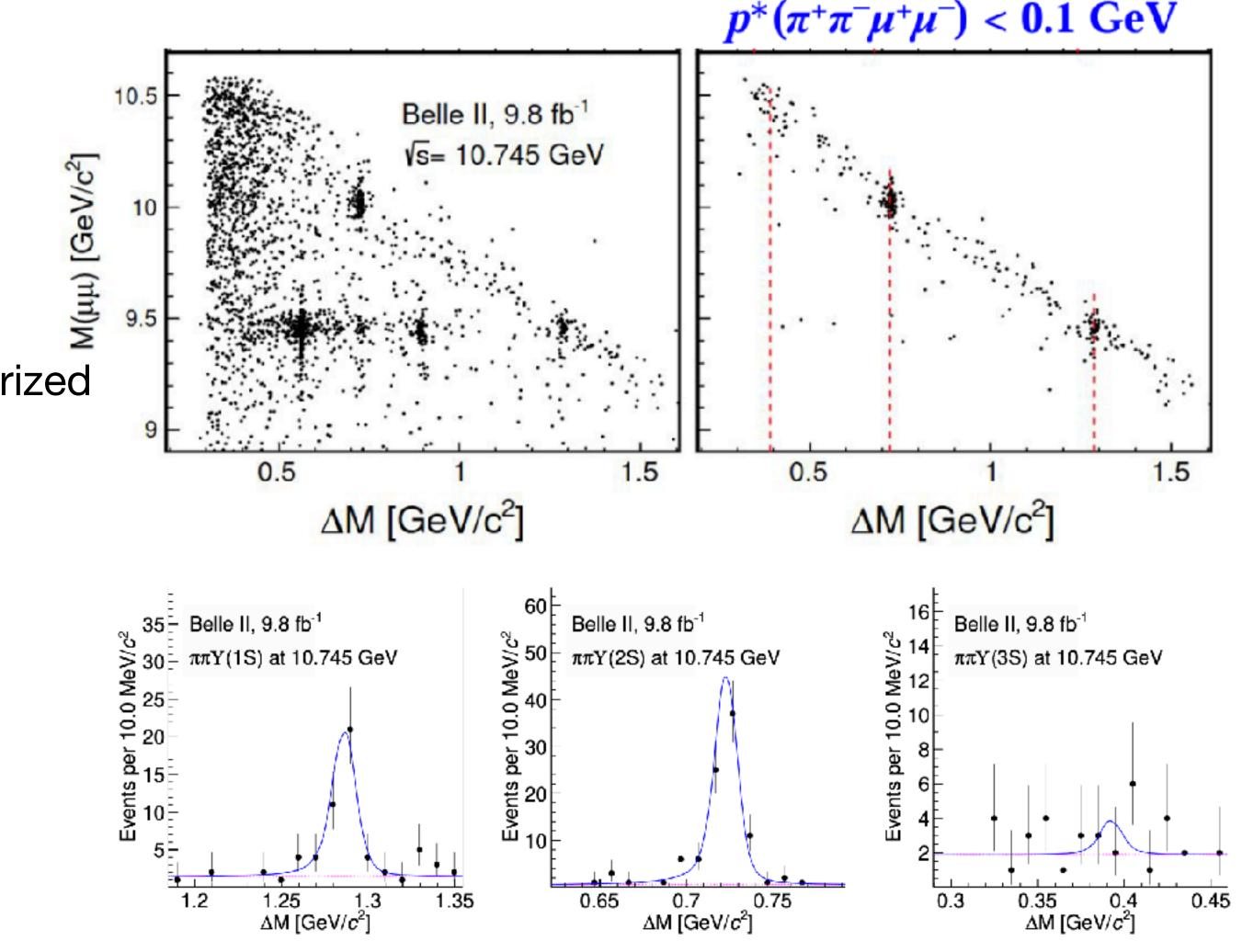
UL of $\omega \eta_h(1S)$ is similar to $\pi \pi \Upsilon(nS)$. Strongly inconsistent with one of the tetraquark model.

UL with full reconstruction is 11.3 fb - similar sensitivities. 44

Measurement of $\Upsilon(10753) \rightarrow \pi^+\pi^-\Upsilon(nS)$, n=1,2,3

- Full reconstruction of $\pi^+\pi^-\mu^+\mu^-$, clear signal of $\Upsilon(10753)$ as well as other $\Upsilon(2,3S)$ signals.
- Evident signal of $\Upsilon(10753) \rightarrow \pi^+\pi^-\Upsilon(1S)$ and $\pi^+\pi^-\Upsilon(2S)$; no evidence of $\pi^+\pi^-\Upsilon(3S)$.
- No $Z_b(10610/10650)$; $M(\pi^+\pi^-)$ could be parameterized like $\Upsilon(2S) \rightarrow \pi^+ \pi^- \Upsilon(1S)$





Preliminary

Fit with three coherent BW, convoluting a Gaussian modeling energy spread:

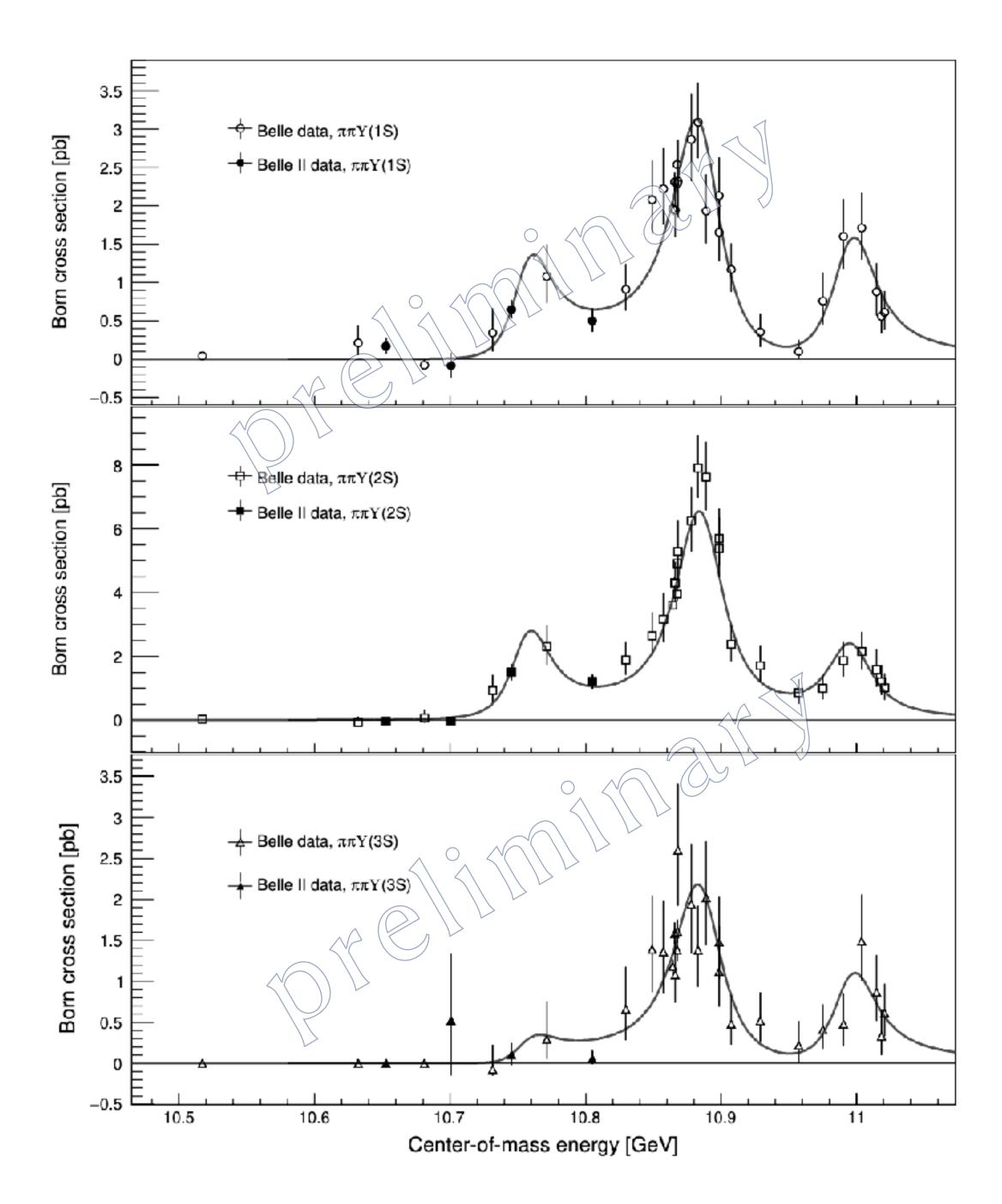
$$\sigma \propto |\sum_{i}^{3} \frac{\sqrt{12\pi\Gamma_{i}\mathcal{B}_{i}}}{s - M_{i} + iM_{i}\Gamma_{i}} \cdot \sqrt{\frac{f(\sqrt{s})}{f(M_{i})}} e^{i\phi_{i}}|^{2} \otimes G(0,\delta E)$$

All parameters are free, except $\delta E = 0.0056 \text{ GeV}$

Parameters of
$$\Upsilon(10753)$$
:
 $M = 10756.3 \pm 2.7_{(stat.)} \pm 0.6_{(syst.)} \text{ MeV}/c^2$
 $\Gamma = 29.7 \pm 8.5_{(stat.)} \pm 1.1_{(syst.)} \text{ MeV}$

Agree with previous Belle measurement. Improve uncertainties ~2 times smaller

resonance mass (MeV/ c^2) width (MeV) $\Upsilon(5S)$ 10884.7 ± 1.238.7 ± 3.7 $\Upsilon(6S)$ 10995.5 ± 4.234.6 ± 8.6

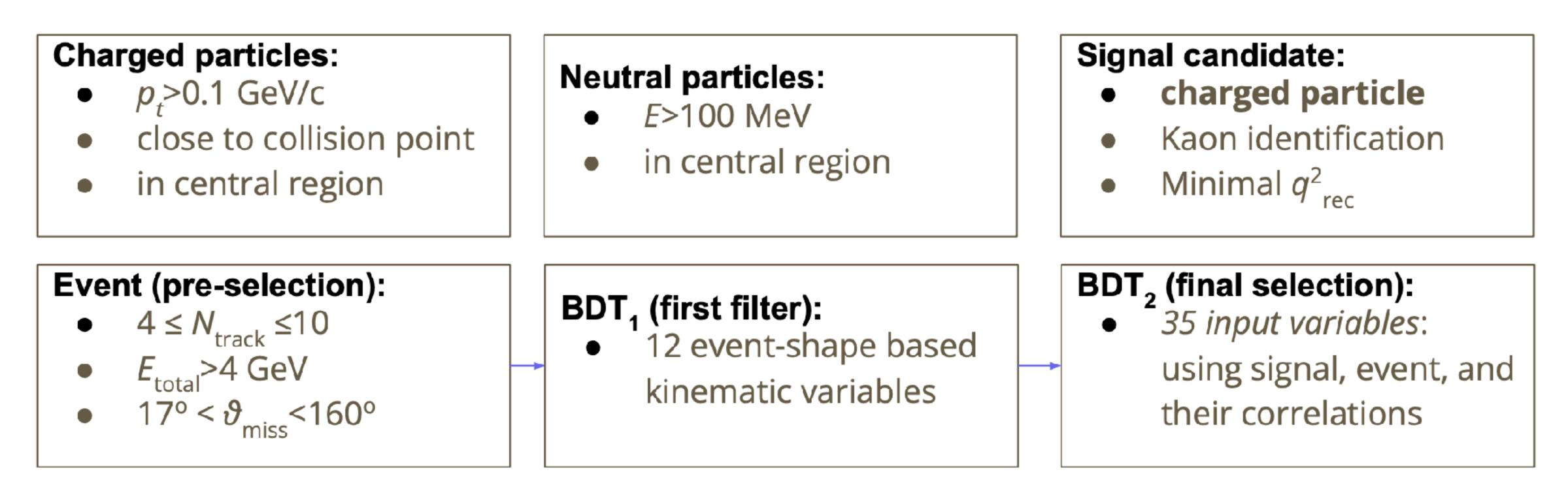


Summary

- Belle II has collected 424/fb data. 0
- New data, new methods, new ideas lead to brand new results Ο
 - First evidence of $B \rightarrow K \nu \nu$ Ο
 - Determination of ϕ_3 from Belle and Belle II Ο
 - Most precise τ properties measurement 0
 - Most precise charm meson lifetime measurements 0
 - Properties study of $\Upsilon(10753)$, unique in Belle II Ο 0
- Long shutdown 1 is finishing and new run will start from the beginning of 2024. Ο • More data, more new results

BACK UP

Reconstruction and background suppression



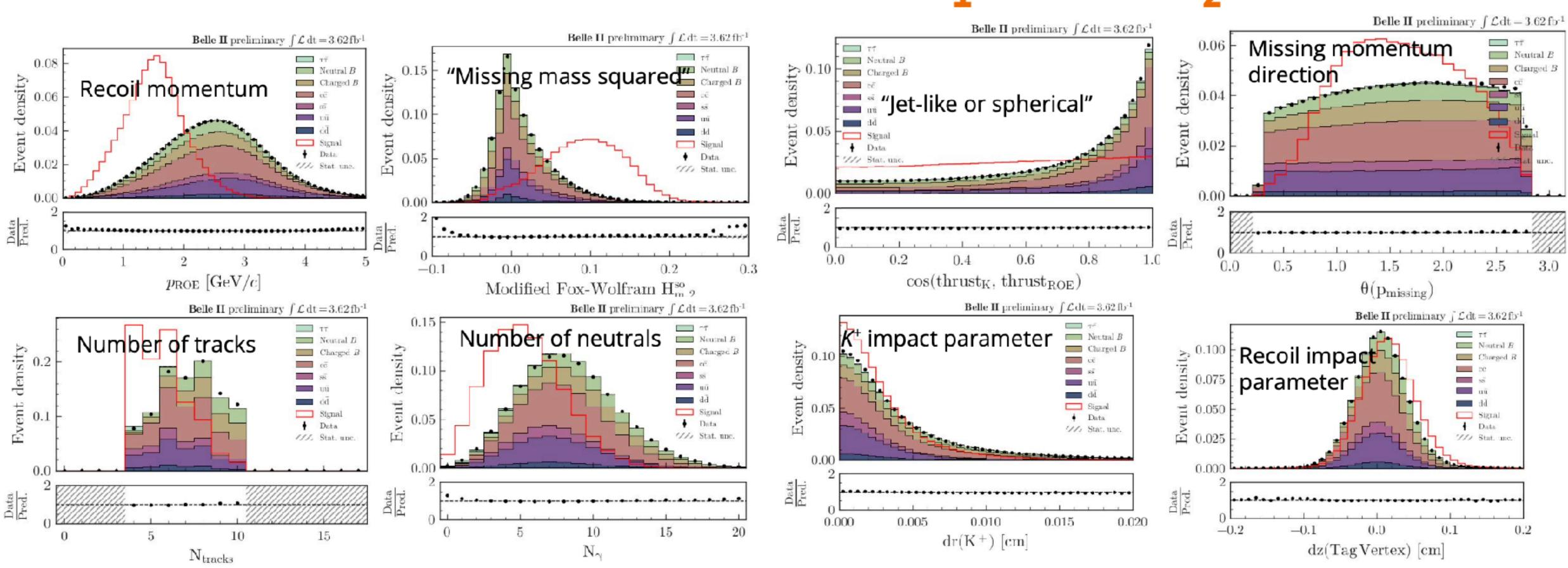
- Selection criteria for particles to ensure high and well-measured efficiency
- improves performance in terms of $s/\sqrt{s+b}$ by almost factor 3

*Missing momentum is reconstructed using beam and all reconstructed particle 4-momenta

Signal candidate selected using mass of the neutrino pair q_{rec}^2 (computed as K^+ recoil) Three-step filter: basic event cuts, BDT-based filter (BDT₁) and final selection (BDT₂). BDT₂



Examples of input variables for BDT, and BDT,

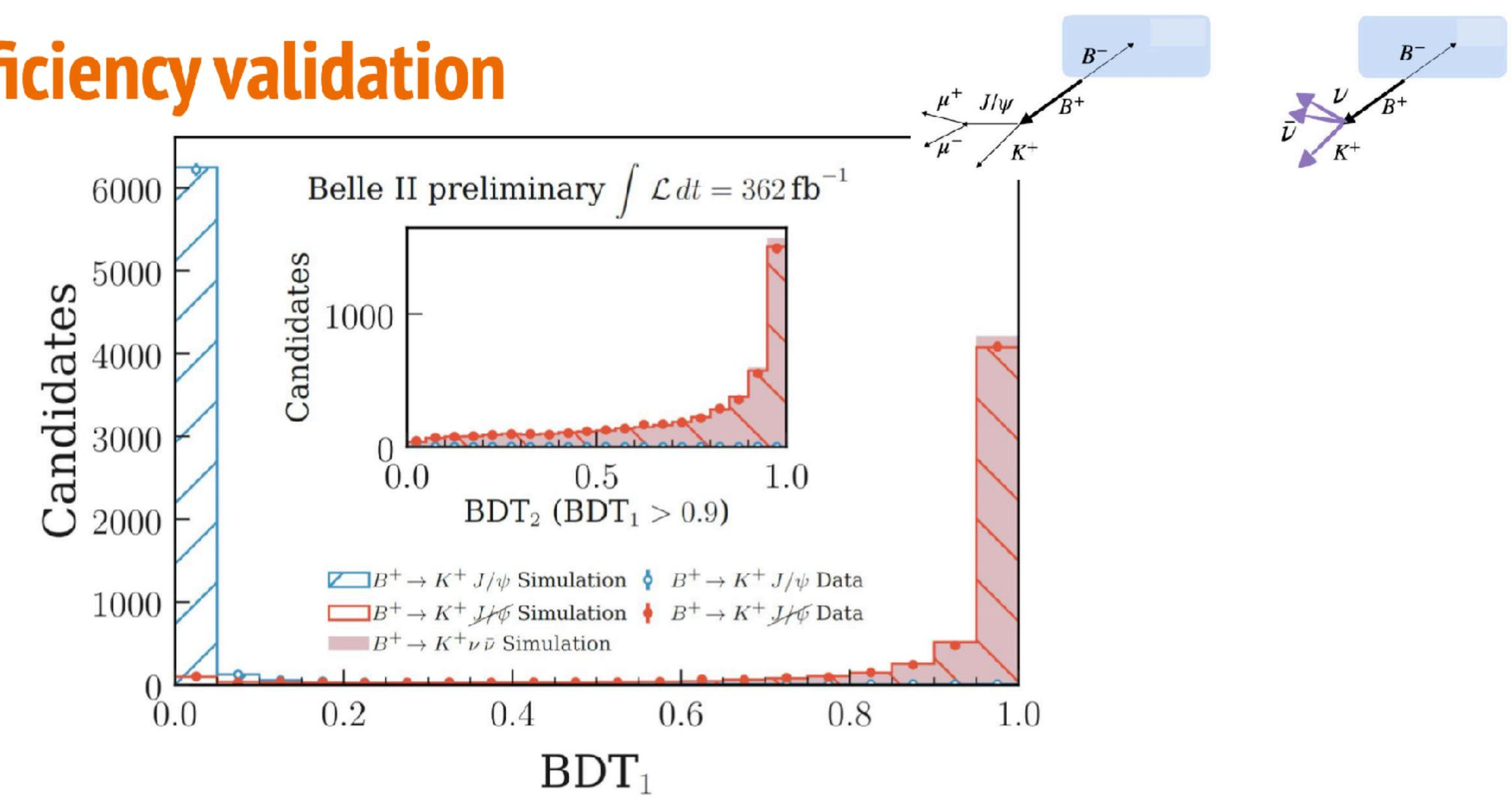


- corrections applied but no physics modeling corrections
 - separation power

Example of input distributions at pre-selection level, 1% of data, with detector-level Each variable is examined to have reasonable description by simulation and significant

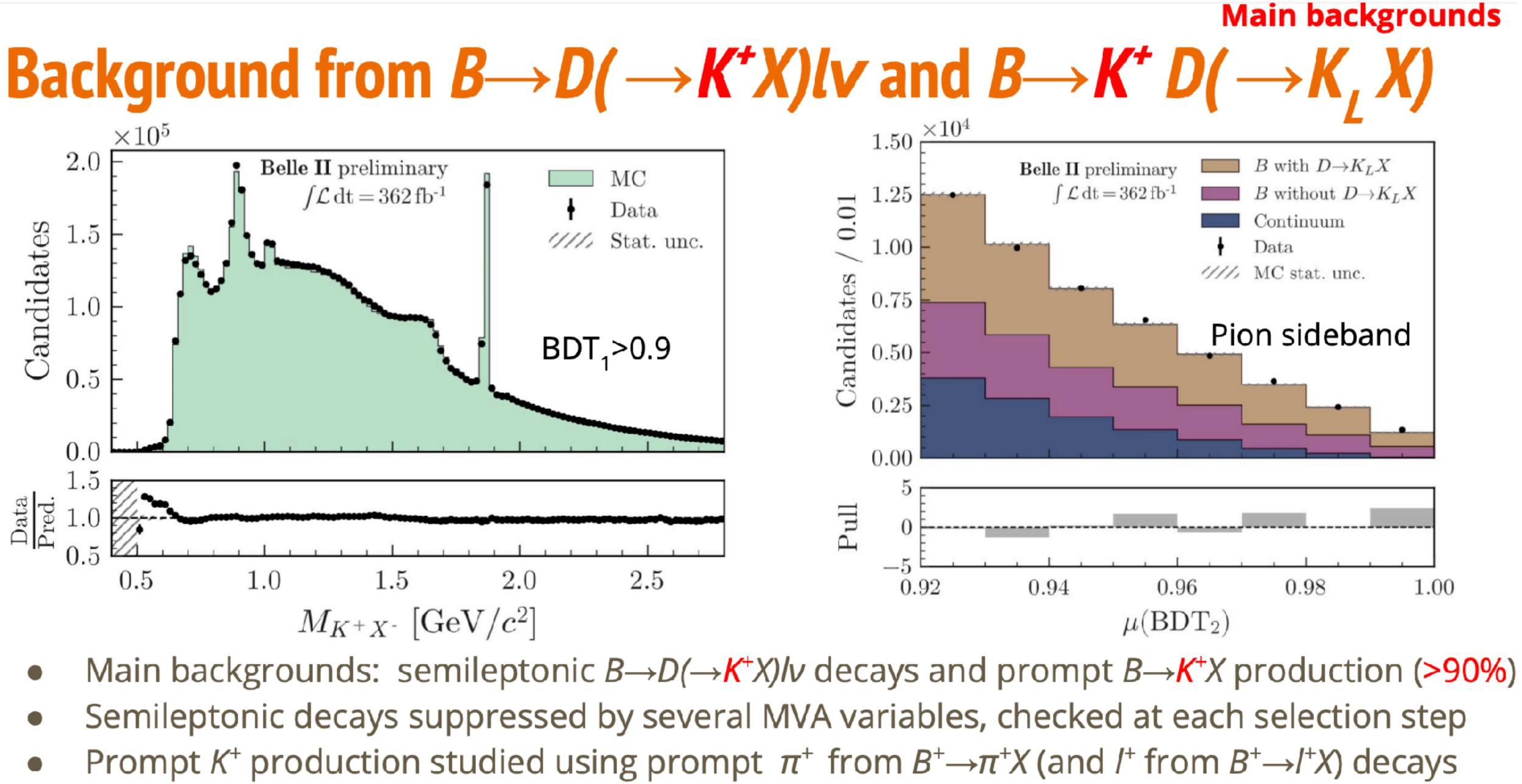
	•
L	IM
5	3.0

Signal efficiency validation



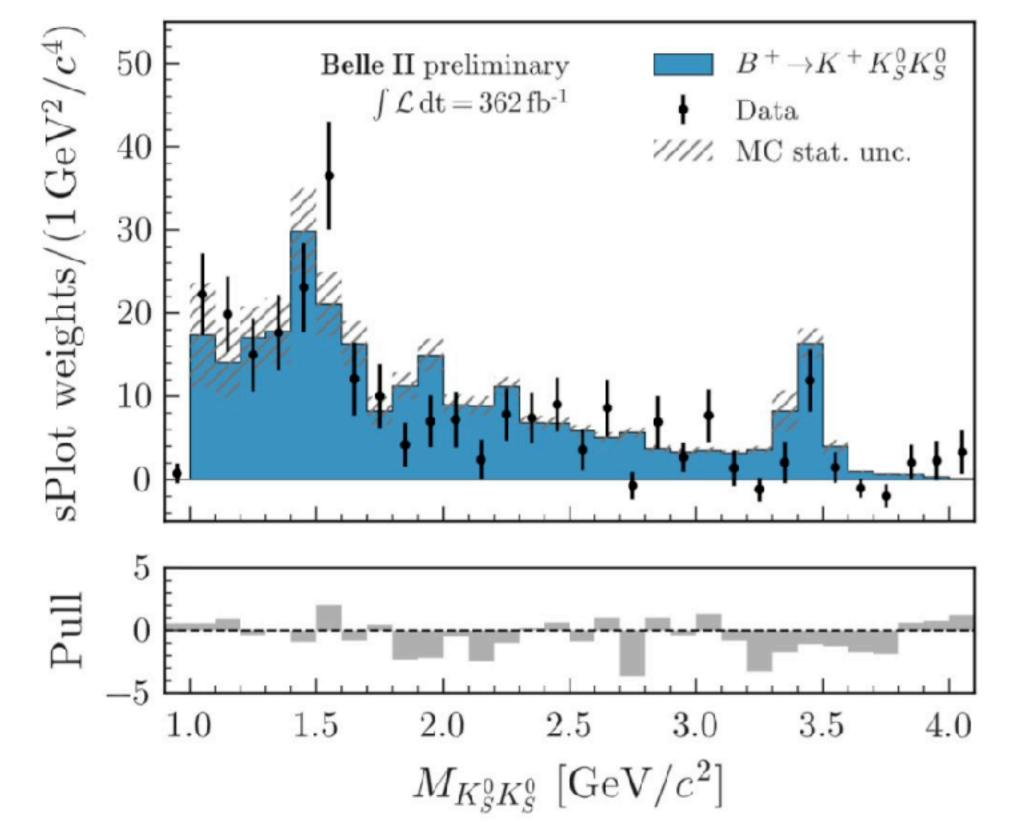
Use cleanly reconstructed $B^+ \rightarrow K^+ J/\psi(\rightarrow \mu^+ \mu^-)$ decays with $\mu^+ \mu^-$ pair removed and K^+ kinematics adjusted to validate the signal efficiency in simulation. The ratio of data/simulation efficiency in the signal region is **1.00±0.03**





Systematic uncertainties on decay branching fractions, enlarged for $D(\rightarrow K_{I}X)$ and $B \rightarrow D^{**}I \vee I$

Background from $B^+ \rightarrow K^+ K^0 K^0$



- however K, and neutrons can escape EM calorimeter
- $B^+ \rightarrow K^+ K^0 K^0$ modeled based on BaBar analysis (arXiv:1201.5897)
- Dedicated checks using $B^+ \rightarrow K^+ K_c K_c$ and $B^0 \rightarrow K_c K^+ K^-$ control channels



Most signal-like backgrounds

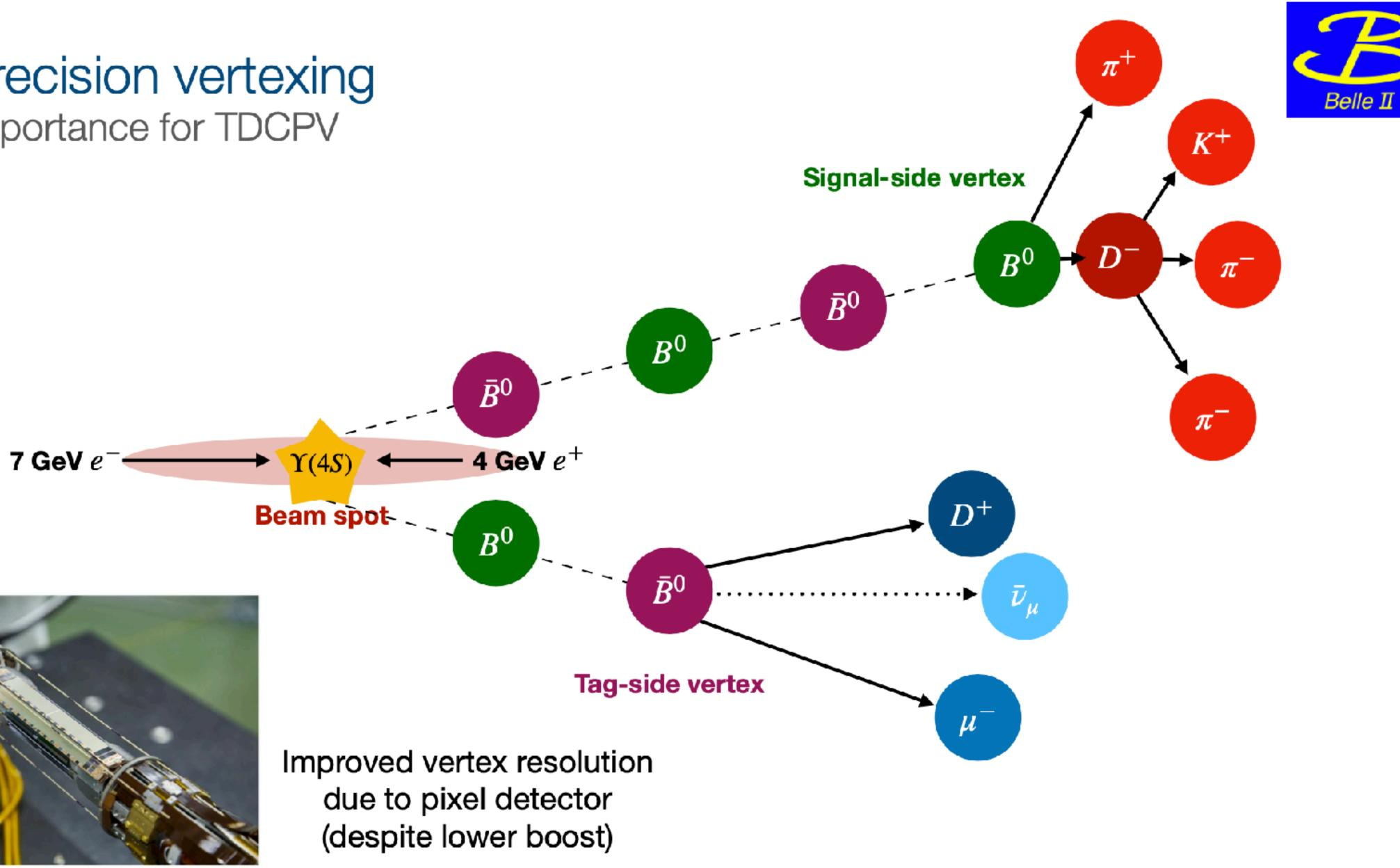
 $\leftarrow B^+ \rightarrow K^+ K_{\varsigma} K_{\varsigma} \text{ decays}$


Backgrounds from $B^+ \rightarrow K^+ nn$ and $B^+ \rightarrow K^+ K^0 K^0$ have branching fractions of few x 10⁻⁵, Dedicated checks of K, performance in calorimeter using radiative φ production





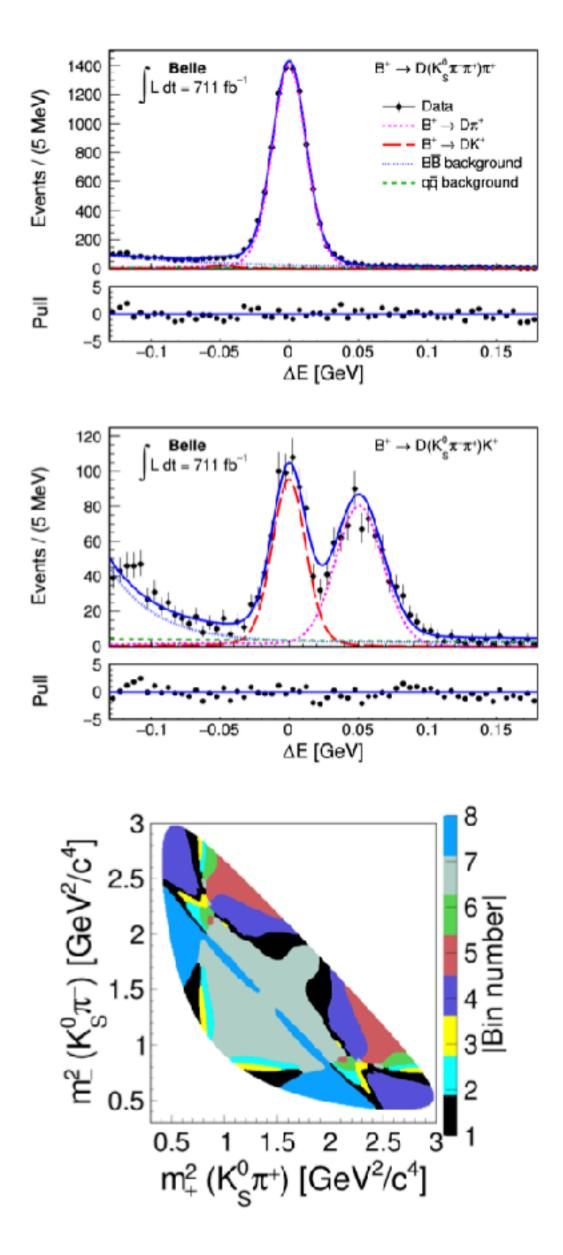
High-precision vertexing and its importance for TDCPV



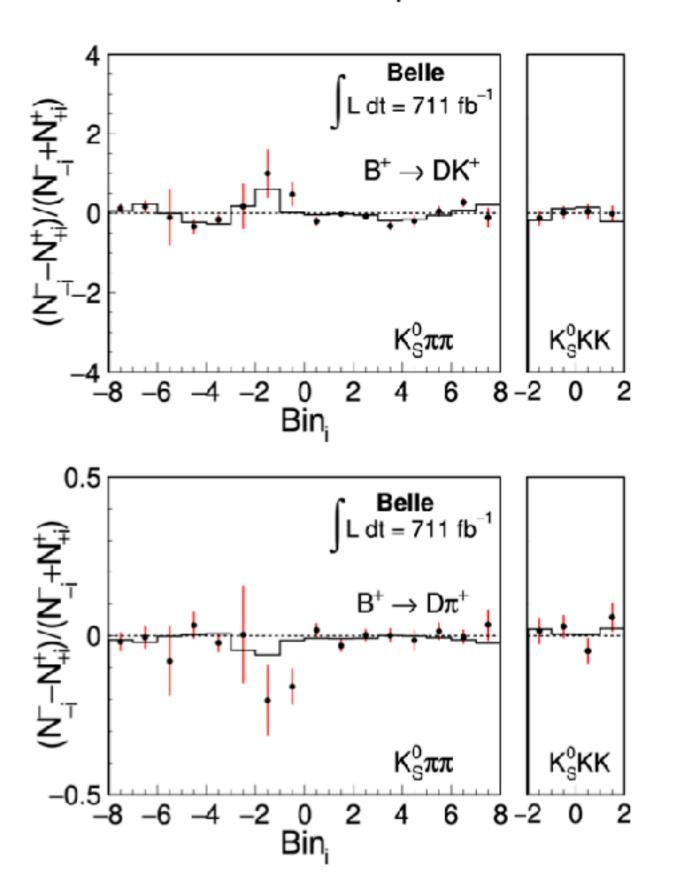


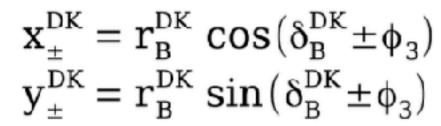


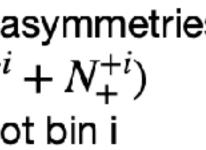
γ measurement in $B^+ \rightarrow D(K_S^0 h^+ h^-)h^+$ with Belle and Belle II data

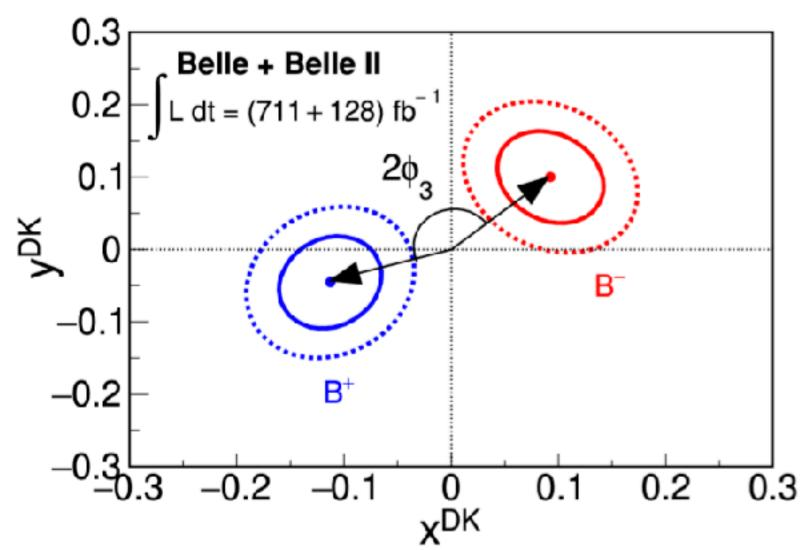


Determine bin-by-bin asymmetries $(N_{-}^{-i} - N_{+}^{+i})/(N_{-}^{-i} + N_{+}^{+i})$ in each Dalitz plot bin i









 $\phi_3 = (78.4 \pm 11.4 \pm 0.5 \pm 1.0)^\circ$, $r_B^{DK} = 0.129 \pm 0.024 \pm 0.001 \pm 0.002,$ $\delta_B^{DK} = (124.8 \pm 12.9 \pm 0.5 \pm 1.7)^\circ,$ $r_B^{D\pi} = 0.017 \pm 0.006 \pm 0.001 \pm 0.001,$ $\delta_B^{D\pi} = (341.0 \pm 17.0 \pm 1.2 \pm 2.6)^\circ$.



Measurement of $B^{\pm} \rightarrow D_{CP\pm}K^{\pm}$ with Belle and Belle II data

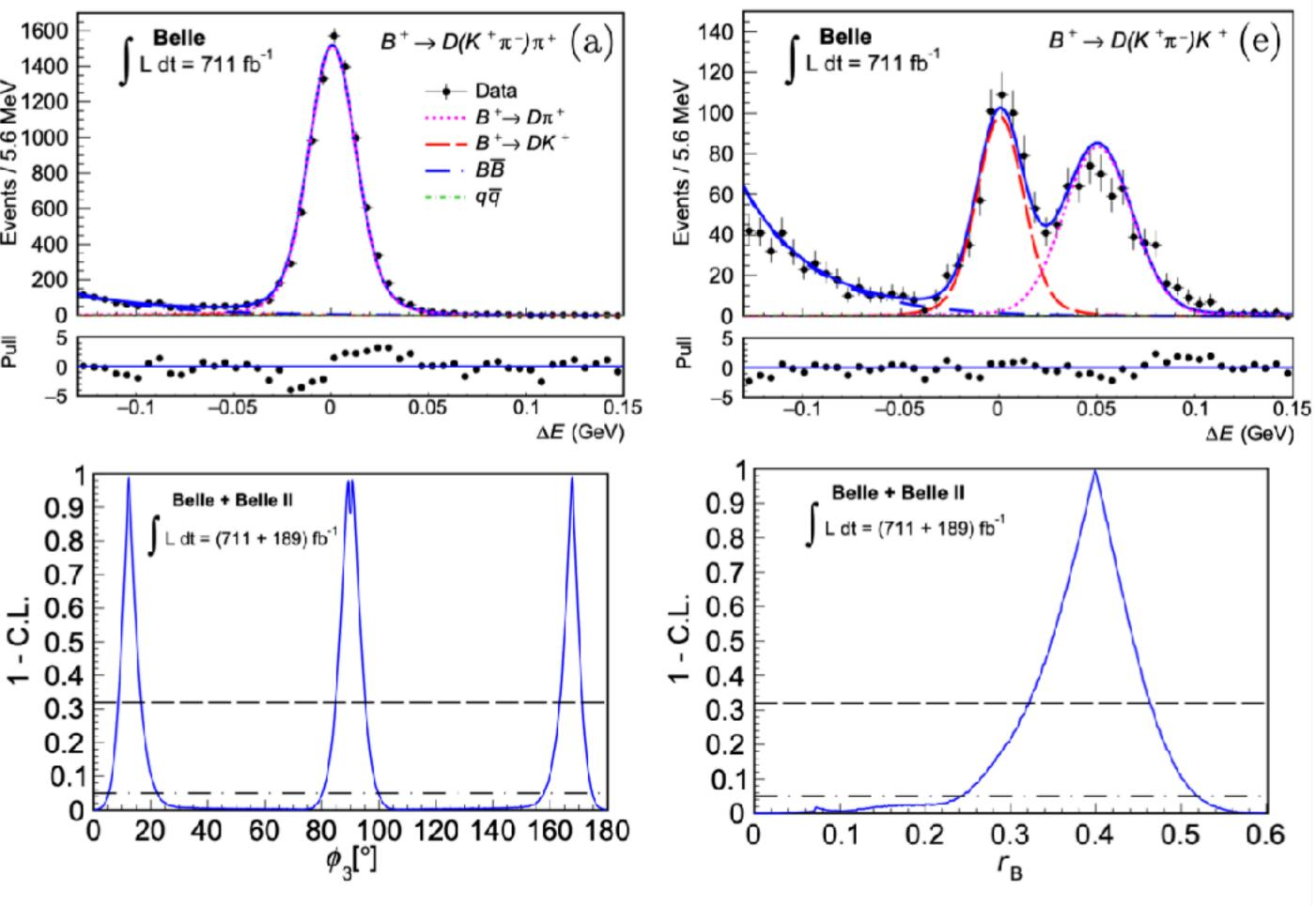
Simultaneous fit to $B^{\pm} \rightarrow DK^{\pm}$ and $B^{\pm} \rightarrow D\pi^{\pm}$ with D decays to CP eigenstates •

$$\mathcal{R}_{CP\pm} \equiv \frac{\mathcal{B}(B^- \to D_{CP\pm}K^-) + \mathcal{B}(B^+ \to D_{CP\pm}K^+)}{(\mathcal{B}(B^- \to D_{\text{flav}}K^-) + \mathcal{B}(B^+ \to \overline{D}_{\text{flav}}K^+))/2}$$
$$\mathcal{A}_{CP\pm} \equiv \frac{\mathcal{B}(B^- \to D_{CP\pm}K^-) - \mathcal{B}(B^+ \to D_{CP\pm}K^+)}{\mathcal{B}(B^- \to D_{CP\pm}K^-) + \mathcal{B}(B^+ \to D_{CP\pm}K^+)}$$
$$\mathcal{R}_{CP\pm} \approx \frac{R_{CP\pm}}{R_{\text{flav}}}$$

 $\mathcal{R}_{CP\pm} = 1 + r_B^2 \pm 2r_B \cos \delta_B \cos \phi_3$ $\mathcal{A}_{CP\pm} = \pm 2r_B \sin \delta_B \sin \phi_3 / \mathcal{R}_{CP\pm}$

	68.3% CL	95.4% CL
	[8.5, 16.5]	[5.0, 22.0]
$\phi_3~(^\circ)$	[84.5, 95.5]	[80.0, 100.0]
	[163.3, 171.5]	[157.5, 175.0]
r_B	[0.321, 0.465]	[0.241, 0.522]

≩1200 <u>9</u>1000 800 600 ъ 400 200 Pul

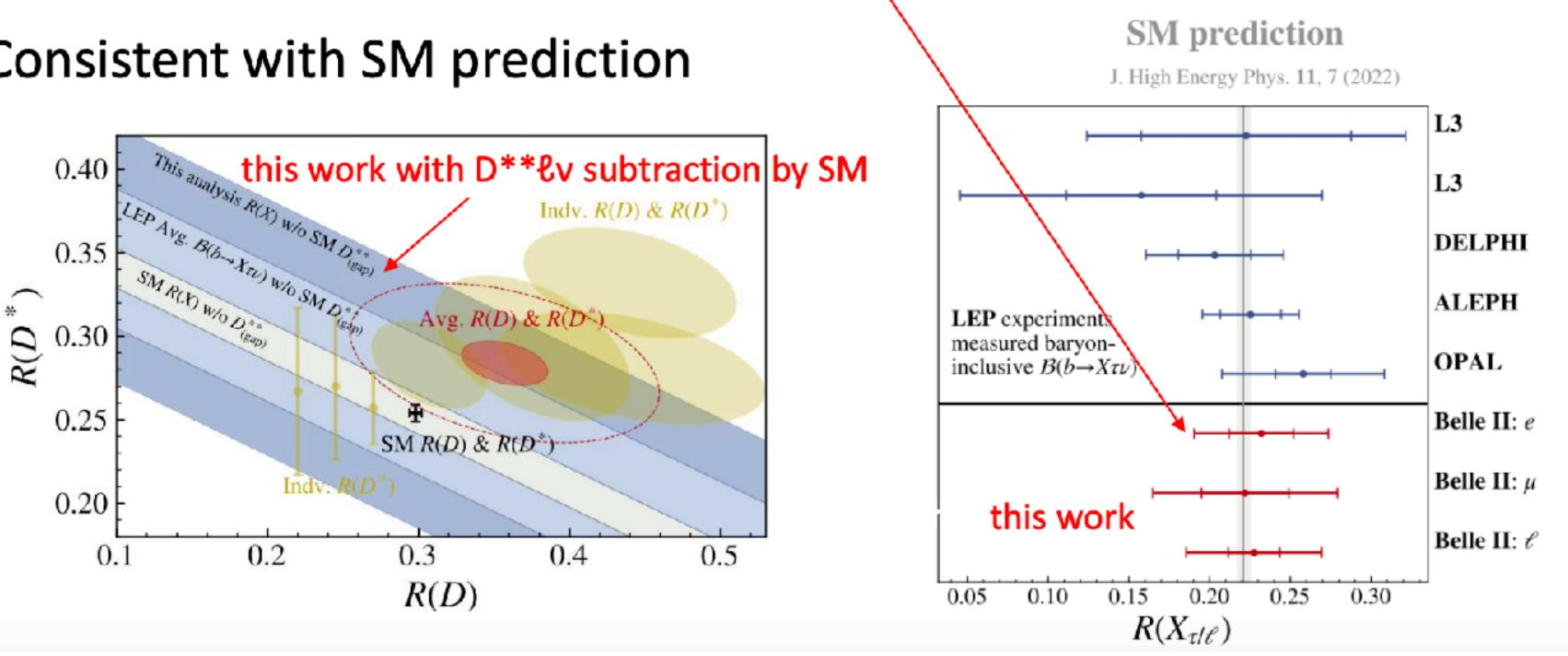


R(X) Result

-The first results of $R(X) = \frac{\mathcal{B}(B \to X \tau \nu_{\tau})}{\mathcal{B}(B \to X \ell \nu_{\ell})}$ at B factory:

- $R(X_{\tau/e}) = 0.232 \pm 0.042, [0.020 \text{ (stat)}, 0.037 \text{ (syst)}]$ $R(X_{\tau/\mu}) = 0.222 \pm 0.057, [0.027 \text{ (stat)}, 0.050 \text{ (syst)}]$
- $R(X_{\tau/\ell}) = 0.228 \pm 0.039, [0.016 (stat), 0.036 (syst)]$

-Consistent with SM prediction





Major systematics; MC statistics, PDF shape, BR of $B \rightarrow D^{**} \ell v$

12

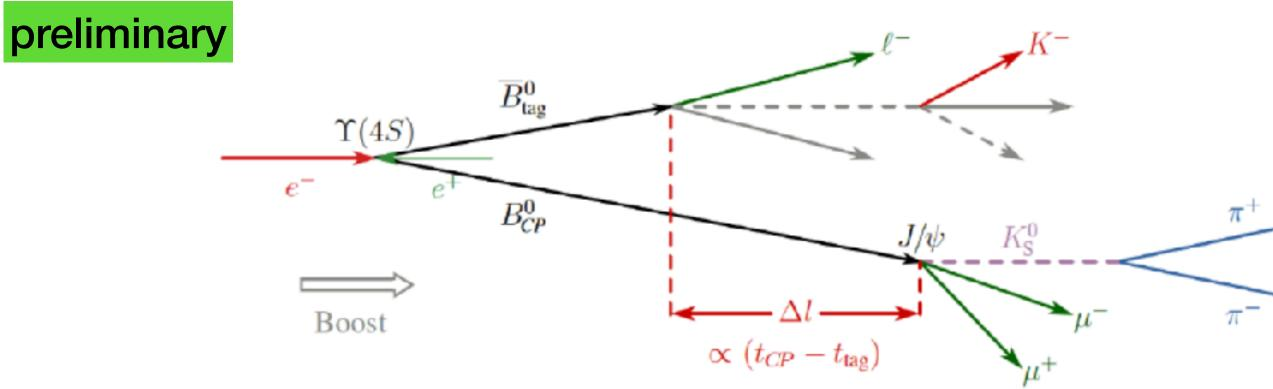
 $\sin 2\phi_1$ using $B^0 \to K_S^0 J/\psi$

- Use $J/\psi \to e^+ e^-, \mu^+ \mu^-, K_S^0 \to \pi^+ \pi^-$
- Analysis method:

 - Determine signal yields and subtract background using sWeights from ΔE fit
 - Fit Δt to extract S_{CP} and C_{CP} :

$$f_{CP}^{\text{true}} = \frac{1}{4\tau_B^0} e^{-|\Delta t|} / \tau_B^0 (1 + q[S_{CP}\sin(\Delta m\Delta t) - C)]$$

- SM expectation: $S_{CP} = \sin 2\phi_1$, and $C_{CP} = 0$

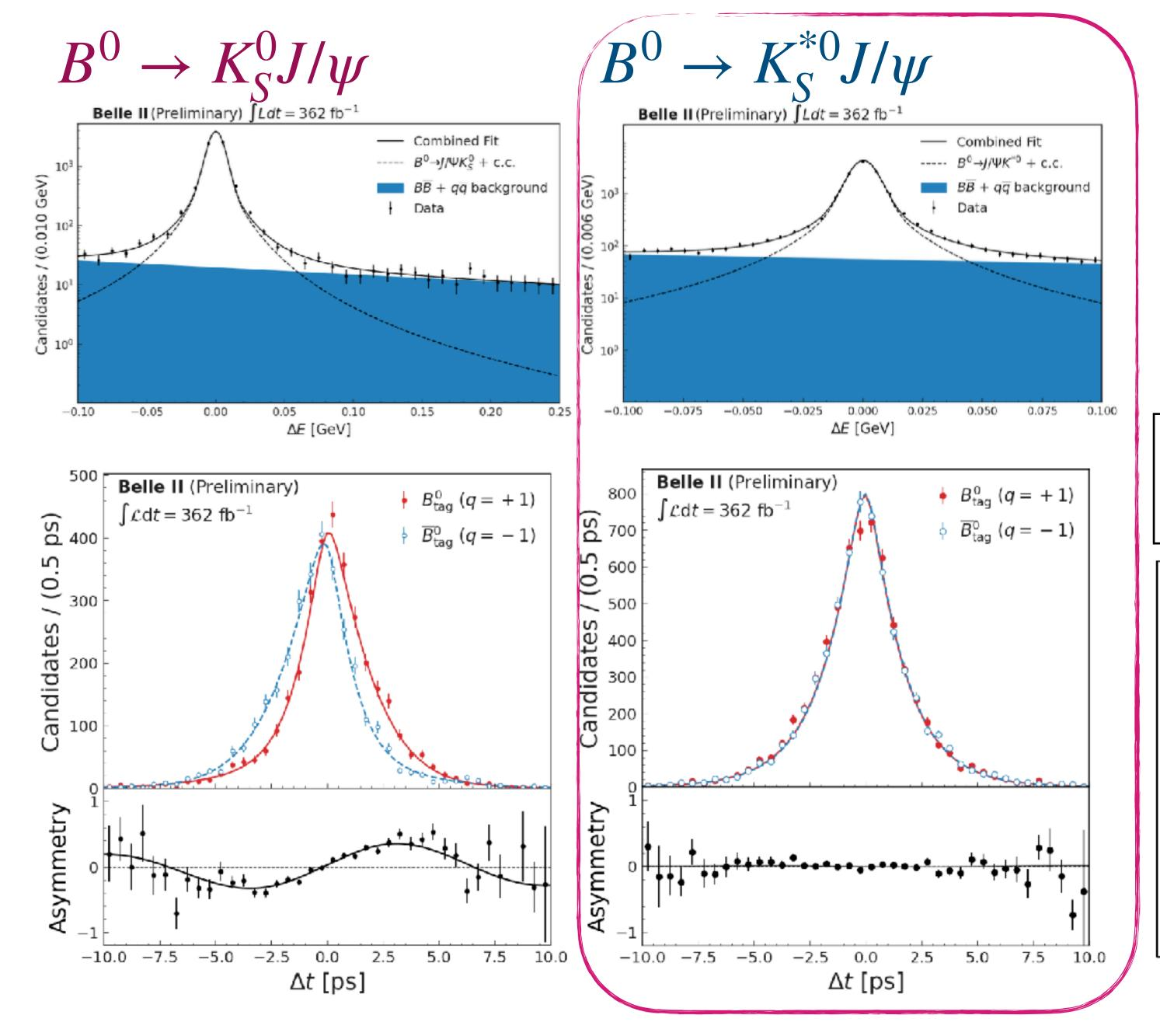


Employ Graph Flavor tagger based on Dynamic Graph Convolution Neural Network (GFlaT)

 $C_{CP}\cos(\Delta m \Delta t)])$

• Flavor resolution effect and resolution function taken from calibration with $B^0 \to D^{(*)+}\pi^-$





cross check:

SM expectation: $S_{cp} = C_{CP} = 0$ $S_{cp} = 0.008 \pm 0.019$ $C_{cp} = -0.018 \pm 0.026$

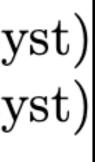
$$C_{CP} = -0.035 \pm 0.026 \text{ (stat)} \pm 0.012 \text{ (stat)}$$

 $S_{CP} = -0.724 \pm 0.035 \text{ (stat)} \pm 0.014 \text{ (stat)}$

Previous stat. uncertainties: Belle II ICHEP22: $\sigma S_{CP} = 0.062$ (improvement equivalent to 3.1X) larger dataset)

Previous results (JPsi KS only): Belle 2012: $\sigma S_{CP} = 0.029$ BaBar 2009: $\sigma S_{CP} = 0.036$ $\sigma S_{CP} = 0.015$ LHCb 2023:

GFIaT established as standard tool for forthcoming TDCPV analyses





CP asymmetries in $B^0 \to K_S^0 \pi^0 \gamma$

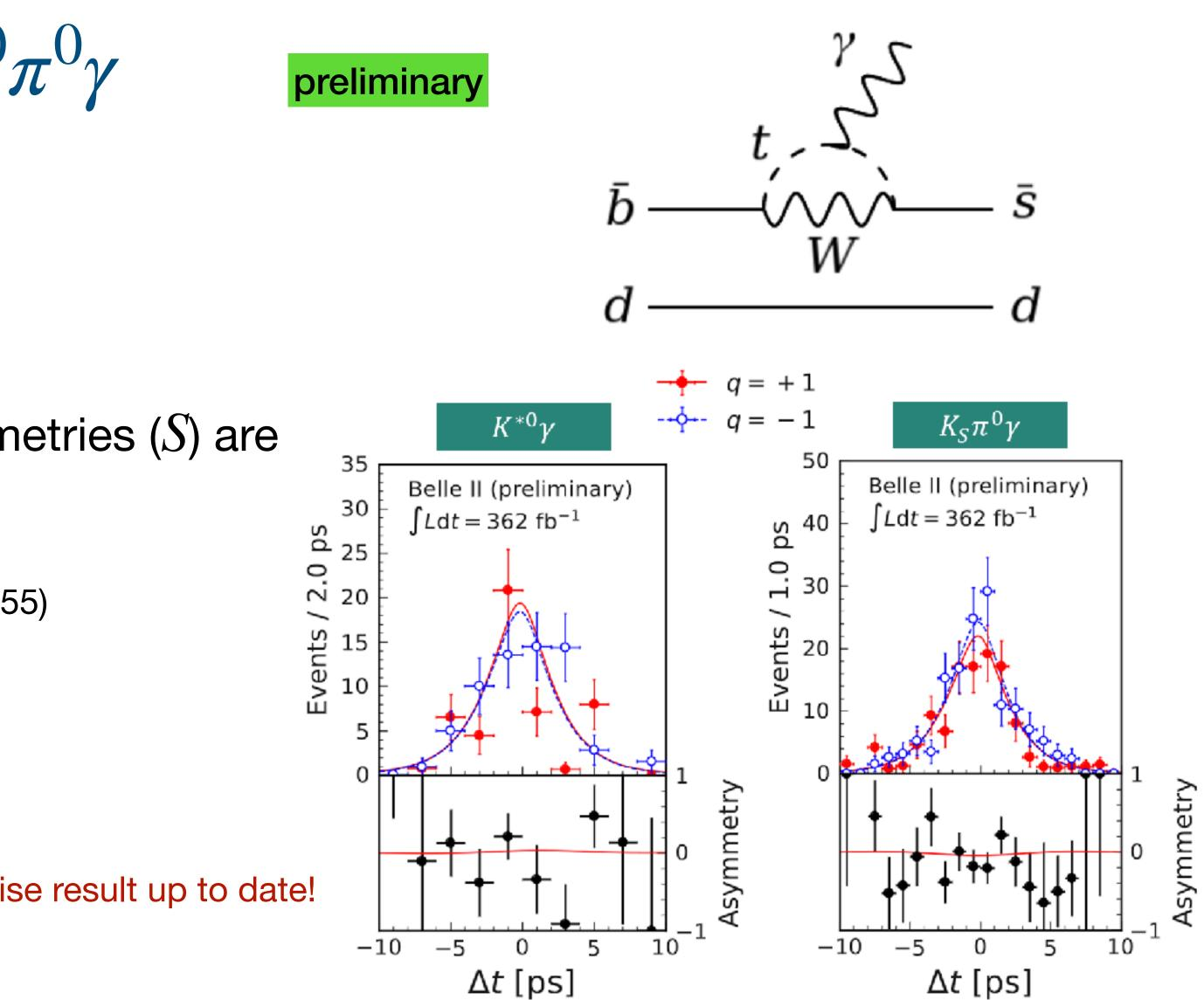
- $b \rightarrow s\gamma$ proceeds via one-loop diagrams
 - Sensitive to BSM physics
- Mixing-induced time-dependent CP asymmetries (S) are expected to be small

•
$$S_{CP} = -0.035 \pm 0.017$$
(arXiv:hep-ph/040605)

$$\begin{split} S(K^{*0}\gamma) &= 0.00^{+0.27+0.03}_{-0.26-0.04}, \\ C(K^{*0}\gamma) &= 0.10 \pm 0.13 \pm 0.03, \\ S(K^0_{_S}\pi^0\gamma) &= 0.04^{+0.45}_{-0.44} \pm 0.10, \\ C(K^0_{_S}\pi^0\gamma) &= -0.06 \pm 0.25 \pm 0.07, \end{split} \text{Most precised}$$

HFLAV:

$$K^{*0}\gamma: \quad C_{CP} = -0.04 \pm 0.14 \ S_{CP} = -0.16 \pm 0.22 \\ K_S \pi^0 \gamma: \ C_{CP} = -0.07 \pm 0.12 \ S_{CP} = -0.15 \pm 0.20 \\ \text{*The HFLAV} \ K_S \pi^0 \gamma \text{ values include } K^{*0} \gamma$$



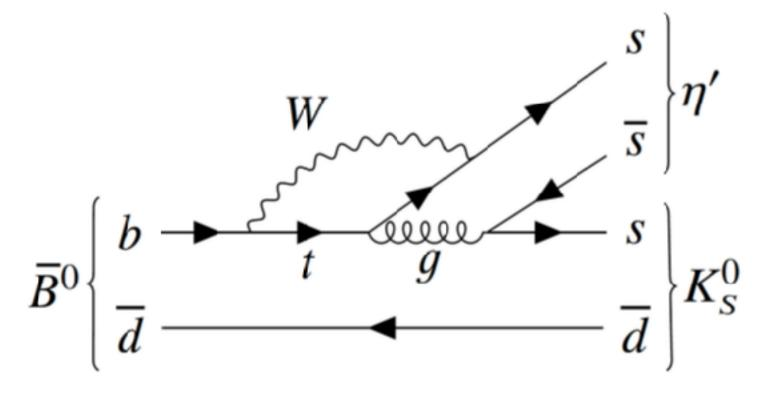
CP asymmetries in $B^0 \rightarrow \eta' K_S^0$

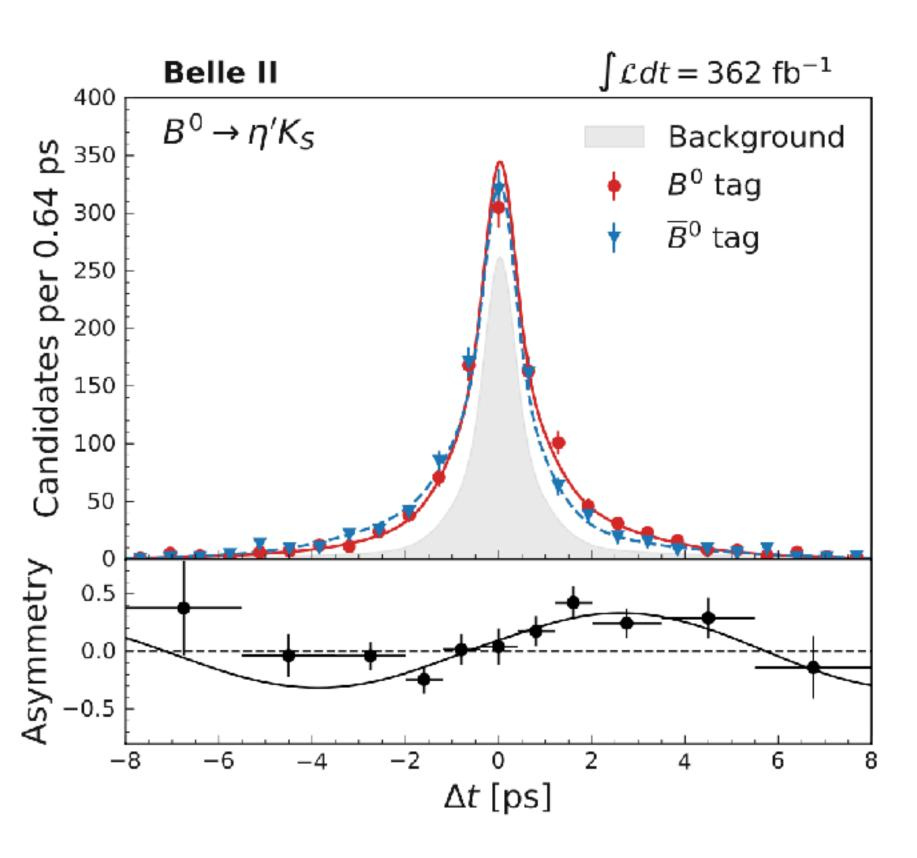
- Process $b \rightarrow sq\bar{q}$ via loop amplitude
- High transition rate relative to other gluonic penguins
- Addition source BSM could be involved
- Deviation from $\sin 2\phi_1$ would suggest BSM physics
- Cross checked with $B^+ \rightarrow \eta' K^+$, where no CP asymmetry is expected

$$egin{aligned} & C_{\eta' K_S^0} = -0.19 \pm 0.08 \pm 0.03, \ & S_{\eta' K_S^0} = 0.67 \pm 0.10 \pm 0.04, \end{aligned}$$

 $C = -0.05 \pm 0.04$ and $S = 0.63 \pm 0.06$ from HFLAV





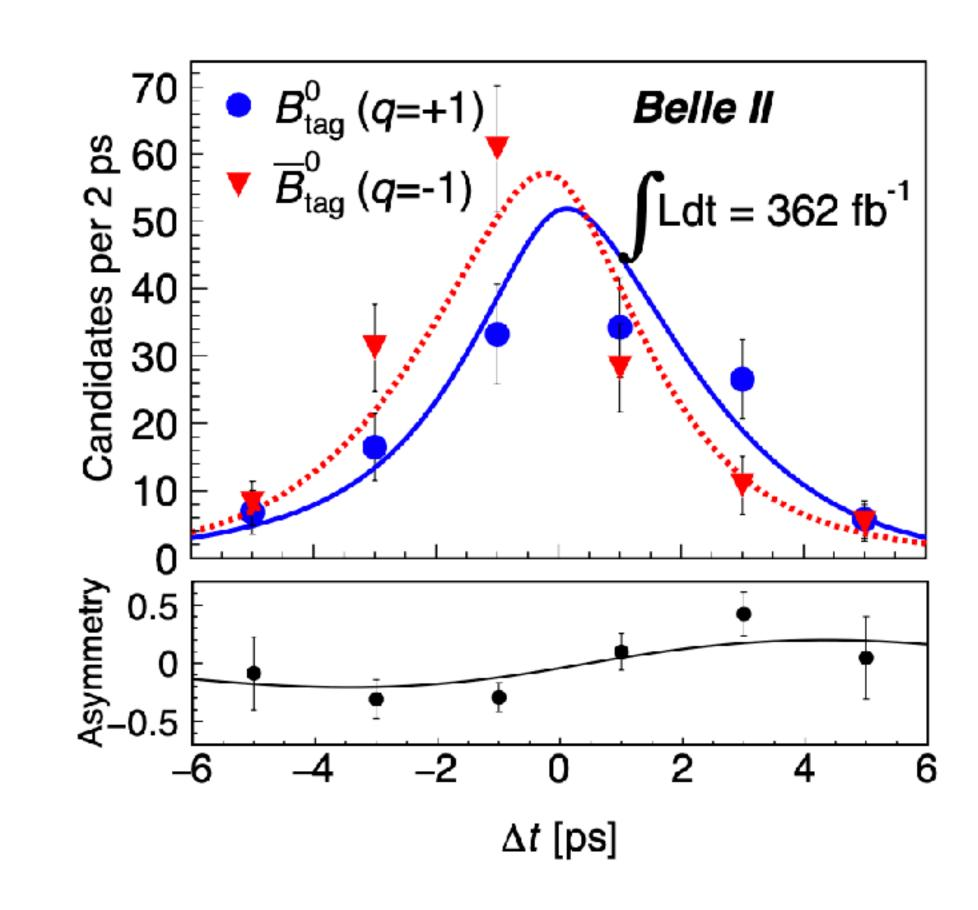


Measurement of CPV in $B^0 \rightarrow \pi^0 K_S^0$

- Process $b \rightarrow sdd$ via loop amplitude
- High transition rate relative to other gluonic penguins
- Addition source BSM could be involved
- Deviation from $\sin 2\phi_1$ would suggest BSM physics
- Cross checked with $B^+ \rightarrow \eta' K^+$, where no CP asymmetry is expected



PRL 131, 111803 (2023)



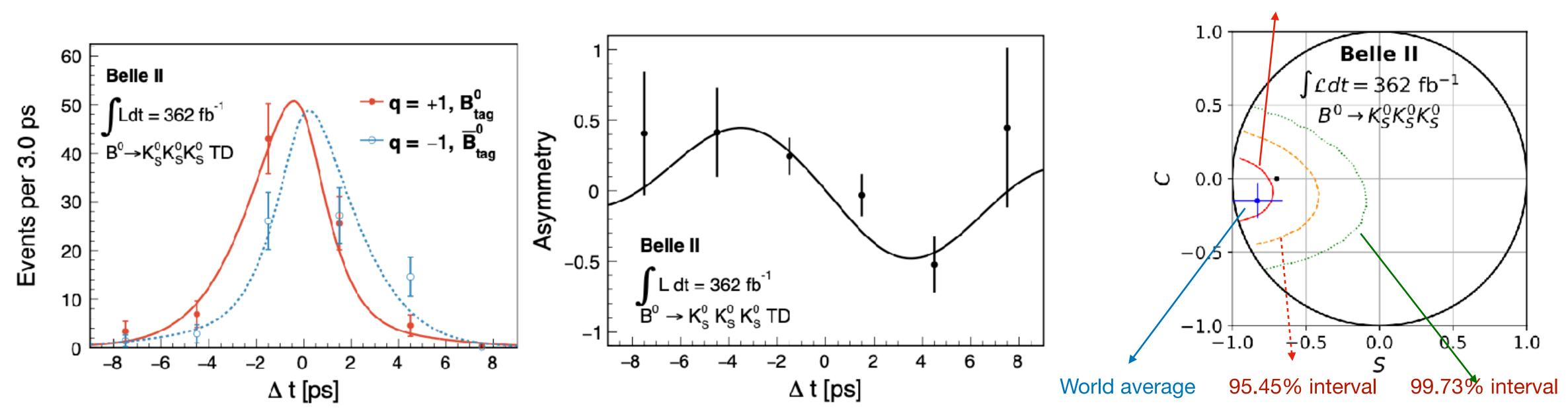
Time dependent CPV using $B^0 \rightarrow K^0_{\varsigma} K^0_{\varsigma} K^0_{\varsigma}$

• Current world average:

 $C = -0.15 \pm 0.12$

$$S = -0.83 \pm 0.17$$

Need improvement on uncertainties.



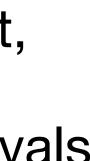




Use the likelihood from the fit,

resulting 2D confidence intervals





 $B^0 \to \phi K^0_{\rm S}$



• Current world average:

 $C = 0.01 \pm 0.14$

 $S = 0.74^{+0.11}_{-0.13}$

whereas C is expected to be zero in SM, with $S = 0.02 \pm 0.01$

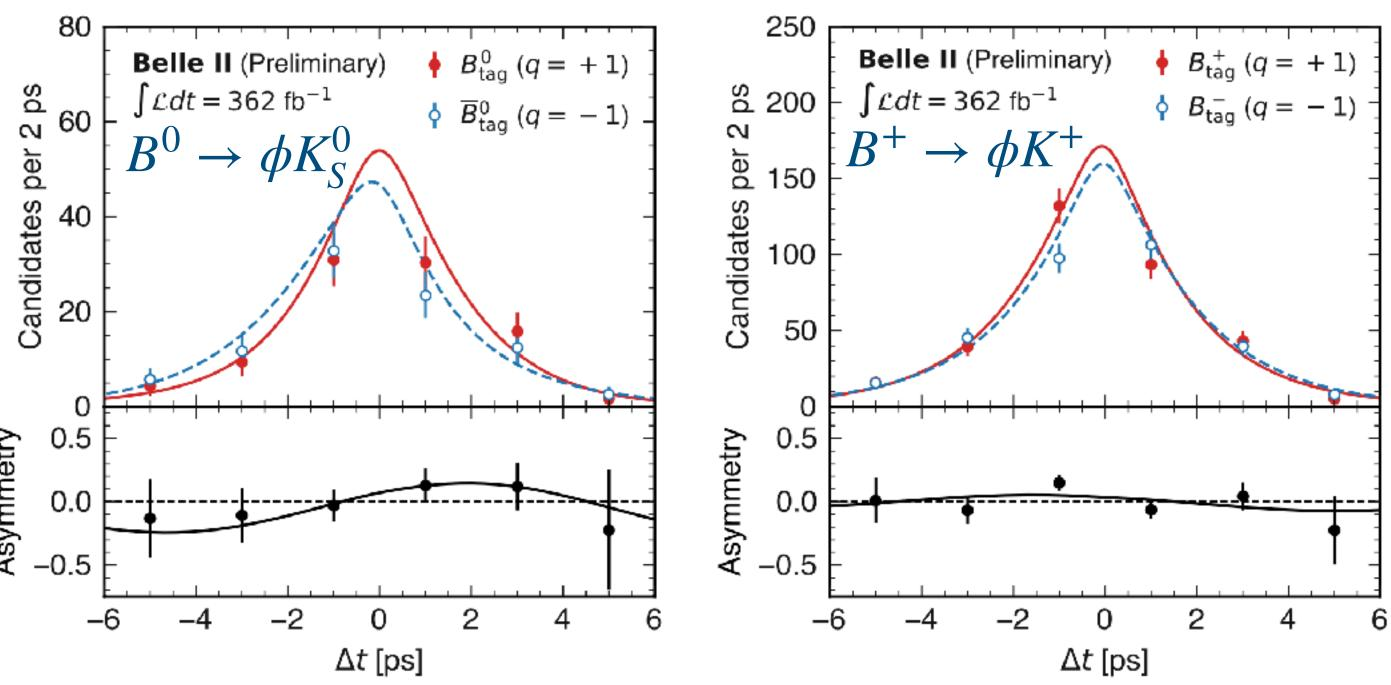
• Cross checked with $B^+ \rightarrow \phi K^+$, resulting $C = -0.12 \pm 0.10$ and $S = -0.09 \pm 0.12$

$$C = -0.31 \pm 0.20 \pm 0.05$$

$$S = 0.54 \pm 0.26^{+0.06}_{-0.08}$$

- signal events.

Asymmetry



Compatible with previous determinations from Belle and BABAR.

• Similar uncertainty on C despite of smaller data sample.

• Improvement on the statistical uncertainty on S for the same number of

